



FOR SPECIAL EDUCATION

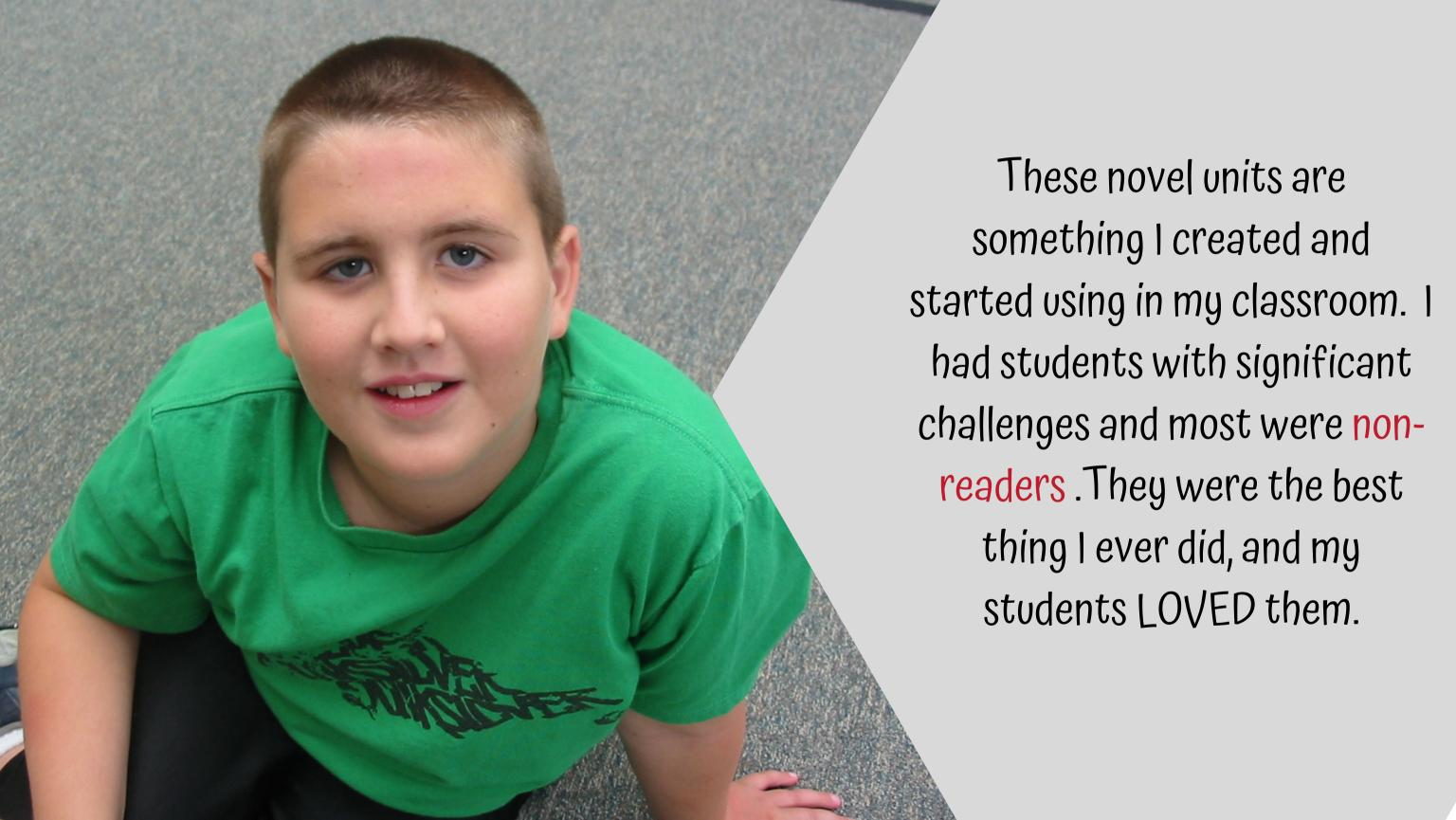


Table of Contents

Worksheet pages	Activity	Chapter
5	Suggestions for use	
6	Story board	
7	Title and Author	
8	What does a private investigator do?	Prologue
9-11	Things people worry about	1
12-13	Who to call	2
14-15	Revealing feelings	3
16	What is an expert?	4
17-18	Making identical pairs	5-6
19	What does overwhelmed feel like?	7
20-22	Things made from pork	8
23-25	Things made from butter	9
26-28	Animals on a farm	10-11
29-30	Compliments (sweet words)	12
31-33	What is chaos?	13-14
34-35	Match the footprints	15-16
36	What is temperamental mean?	17
37-39	How to talk on the phone	18

Christa Joy, Special Needs for Special Kids The Picture Communication Symbols © 1981–2019 by Tobii Dynavox. All Rights Reserv Worldwide. Used with permission. Boardmaker® is a trademark of Tobii Dynavox

This novel unit has 20 different activities. These activities are NOT comprehension-based. So, even if your students do not pay attention, they can still complete the activity.

Louella likes her sandwich on toast. What are some things that you can put on a sandwich? Place the following in the circle map on the previous showing things that would be on a sandwich. Place the following in the circle map on the previous page ONLY IF they are things that would normally go on a sandwich. cheese CH 19 Christa Joy, Special Needs for Special Kids The Picture Communication Tobii Dynavox, All Rights Reserved Worldwide, Used with permis brownie brussel sprouts

For example, Louella makes sandwiches for the people looking for Mercy.

Here, students will identify common things people put on a sandwich.

It comes with and errorless version, and one with wrong answers mixed in.


Suggestions for Use

- I made this unit to go along with the book, Mercy Watson IS Missing! (book 7), by Kate DiCamillo.
- I figured that you would be reading it aloud to your class at a rate of about 1-2 chapters per day.
- Be sure to give each student their own copy of the story board (pg. 5) to use while reading and discussing the story.
- Benefits of reading out loud, even to classes made up of severely affected students:
 - Teaches students to sit quietly even when there isn't something for them
 to do. This is such an important life skill. We all have to spend time
 sitting and listening to someone we are not that interested in at some
 point.
 - Parents will LOVE you. Not only will they be excited their child is being exposed to age appropriate material, but you are teaching them how to sit quietly, which will hopefully transfer to home as well.
 - Even with your lowest level learners, you will have 1 or 2 that will truly enjoy the story.
 - It can be a calming experience to sit and listen to the teacher read in a methodical way.
- For students who need more structure, place the number of post-it notes in front of him/her that corresponds to the number of pages you intend to read. Remove a post-it as you finish each page. The visual will help lessen their anxiety.
- You will find 1 activity for each chapter. You will still have plenty to choose from and find those that fit best with your students.
- Differentiation:
 - For any activity, you can quickly differentiate for your lower level learners by using a color coding technique.
 - If sorting, outline each sorting category a certain color and then outline the corresponding pictures the same color.
 - Becomes a matching task.
- This unit includes 3 comprehension questions for each chapter. Each
 questions is a multiple-choice questions with three answer choices that uses
 pictures. (This is a separate pdf.)
- · An answer key is included.

Suggestions on how I found this activity worked best in my classroom are provided. I typically had 6-8 students with one adult assistant in the room

with me.

Mercy Watson Is Missing! (book 7) for Special Education By Christa Joy Special Needs for Special Kids




This entire novel unit comes in 2 separate files. One is completely in color and one is completely in black and white.


Story Board: to use while reading and for class discussions. Laminate and make 1 copy for each student.







































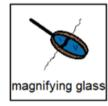


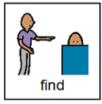




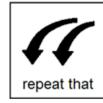



















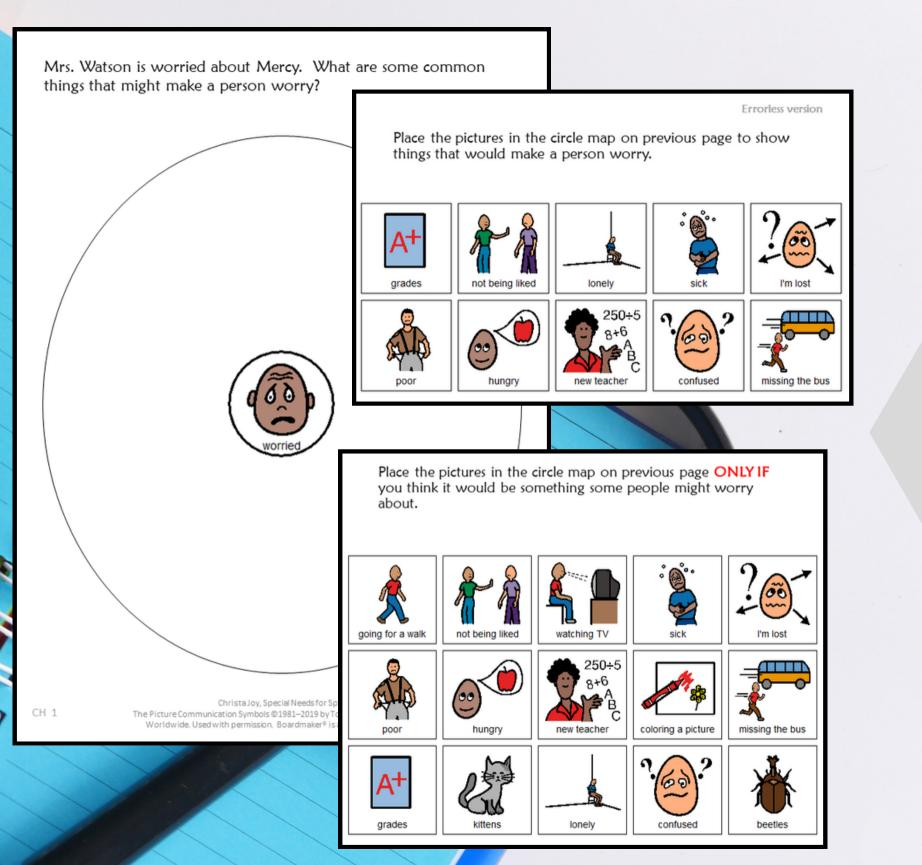


The Picture Communication Symbols @1981-2019 by Tobii Dynavox, All Rights Reserved

This unit comes with a vocabulary board.

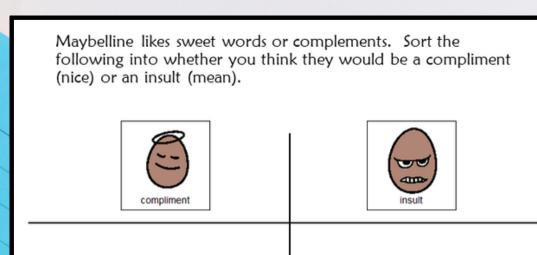
Vocabulary boards are great for ALL students to assist with participation and engagement in group discussions.

Tips on how to use in the unit!!



There are circle maps in this unit.

Circle maps are a great way for students to see the big idea.



Place in the correct column on previous page.

Christa Joy, Special Needs for Special Kids

The Picture Communication Symbols @1981-2018 by Tobii Dynavox. All Rights Reserved

There are sorting activities.

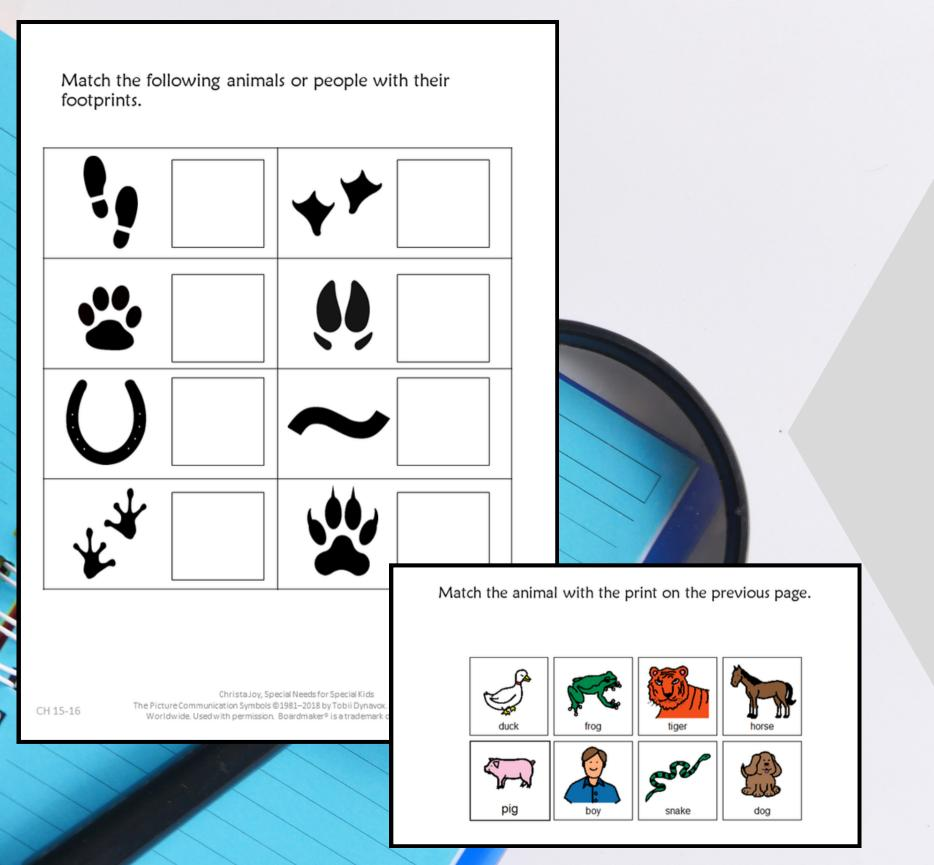
Directions on how to add differentiation are included.

CH 12

The Picture Communication Symbols ©1981–2018 by Tobii Dynavox. All Worldwide. Used with permission. Boardmaker® is a trademark of To

Christa Joy, Special Needs for Special Kids

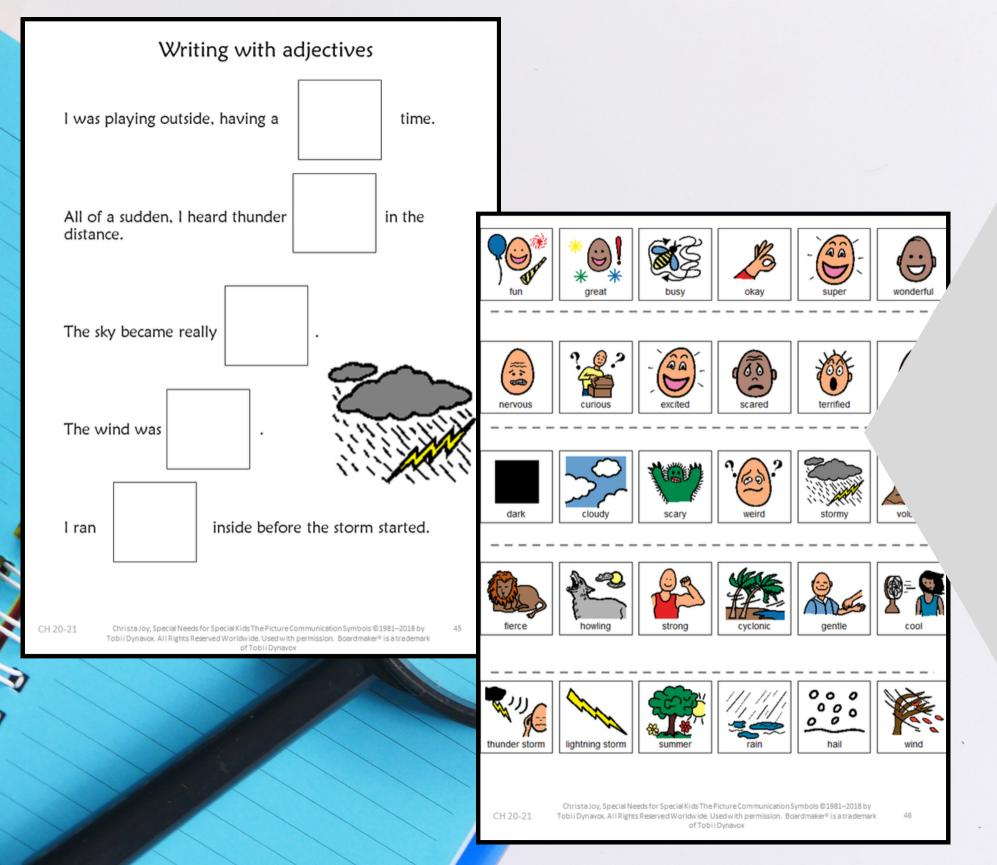
CH 12



There are matching activities.

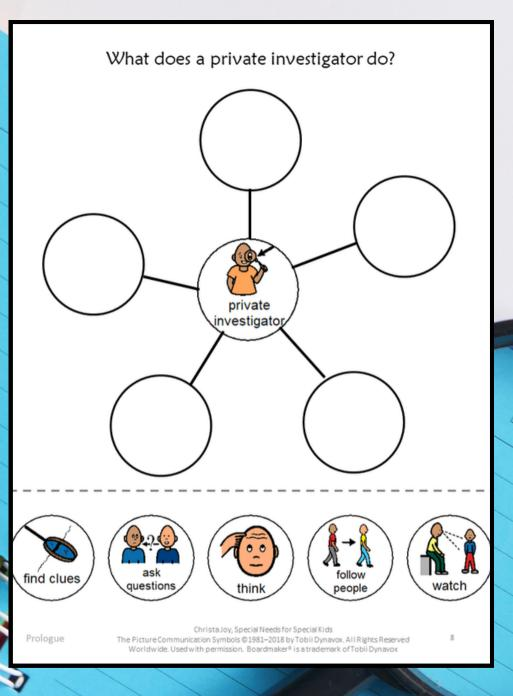
Directions on how to add

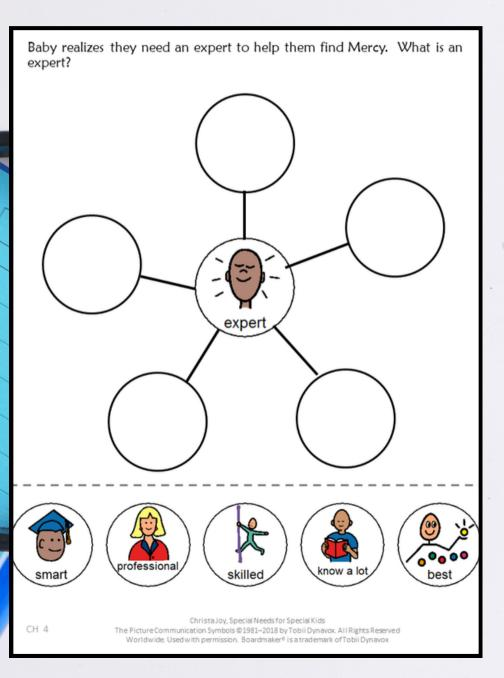
differentiation are included.



There are writing prompts.

Students can choose from the pictures (making this an errorless activity) or write in their own answers.





Because there are so many activities, you can choose the ones that fit your students the best.

CH₁

1. Who was missing?







2. Who did Mrs. Watson ask if they had seen Mercy?







3. What game did Mrs. Watson play while looking for Mercy?







Christa Joy, Special Needs for Special Kids

The Picture Communication Symbols @1981—2020 by Tobii Dynavox. All Rights Reserved
Worldwide. Used with permission. Boardmaker⁹ is a trademark of Tobii Dynavox

1. Who did Mr. Watson call for help? (circle all that apply







2. Would any of the people Mr. Watson called h







3. Who did show up to help find Mercy?







This unit does come with comprehension questions.

There are 3 questions for each chapter. Each question has 3 picture choices, both in color and black and white.

Answer key included!!