



ALSO INCLUDES GOOGLE SLIDES

Special Needs for Special Kids



For students who:

- are emerging or non-readers
- take alternate assessments
- are in special education
- short-attention span
- lack pre-requisite skills
- benefit from the use of pictures for support
- middle/high school

Delaware for Special Education

By Christa Joy Special Needs for Special Kids





Table of Contents

Worksheet pages	Activity
4-5	Vocabulary board
6-11	Who am I cards
12-26	Bingo cards
27-30	Circle map
31-37	Id places on a map
38-40	Climate and geography maps
41-44	History Timeline
45-48	Natural resources sorting
59-54	Matching landmarks and people
55-57	Writing prompt
58-62	Close worksheets
63-73	Assessment
74-76	Peach Pie
77-78	Terms of use

Also included in this resource as separate files:

- Lesson plans
- Links and directions to digital activities
- PowerPoints (these are the books in the lesson plan)
- Voice recorded PowerPoint
- · Activities in black and white

This unit contains 2 weeks of material in print and digital formats. I have included a detailed lesson plan to help you make the most of everything in this unit including how to add some group activities.

This unit comes in 2 separate files, one in color and one in black and white.

Christa Joy, Special Needs for Special Kids

The Picture Communication Symbols © 1981–2018 by Tobii Dynavox. All Rights Reserv.

Worldwide. Used with permission. Boardmaker® is a trademark of Tobii Dynavox.

Day 8

Activity	Notes	Materials
Read or listen to the book: Delaware week 2 (10 minutes)	Read through the story, asking lots of questions Continue to make connections between book and vocabulary board	Book Vocabulary board
Bingo (15 minutes)	 See separate pdf for Bingo cards and directions For different ways to play Bingo and use the cards go here: https://specialneedsforspecialkids.org/2022/01/31/10-ways-to-play-bingo-in-your-special-education-classroom/ 	Bingo boardsmarkers
Matching activity review (5 minutes)	Review the matching activities completed yesterday	Matching activities yesterday
Writing prompt (10 minutes)	Complete the writing prompt on visiting Delaware Directions are included in the worksheet Students can write more than one story if there are more places in Delaware they would want to visit Errorless activity	promptScissorsGlue
Sharing (10 minutes)	Each student shares their finished story with the group using the communication method of their choice	 Completed writing prompt Communication devices

10 days

The lesson plans contain:

- Overall tips for teaching students with significant needs
- A quick look at what you will do each day
- Detailed instructions on how that day's lesson should run

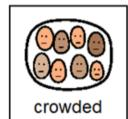







1787



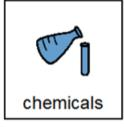




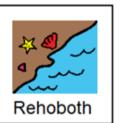







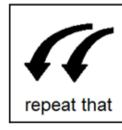






















Christa Joy, Special Needs for Special Kids
The Picture Communication Symbols @1981–2018 by Tobii Dynavox. All Rights Reserved
Worldwide. Used with permission. Boardmaker® is a trademark of Tobii Dynavox

This unit comes with a vocabulary board.

Vocabulary boards are great for ALL students to assist with participation and engagement in group discussions.

Tips on how to use in the unit!!

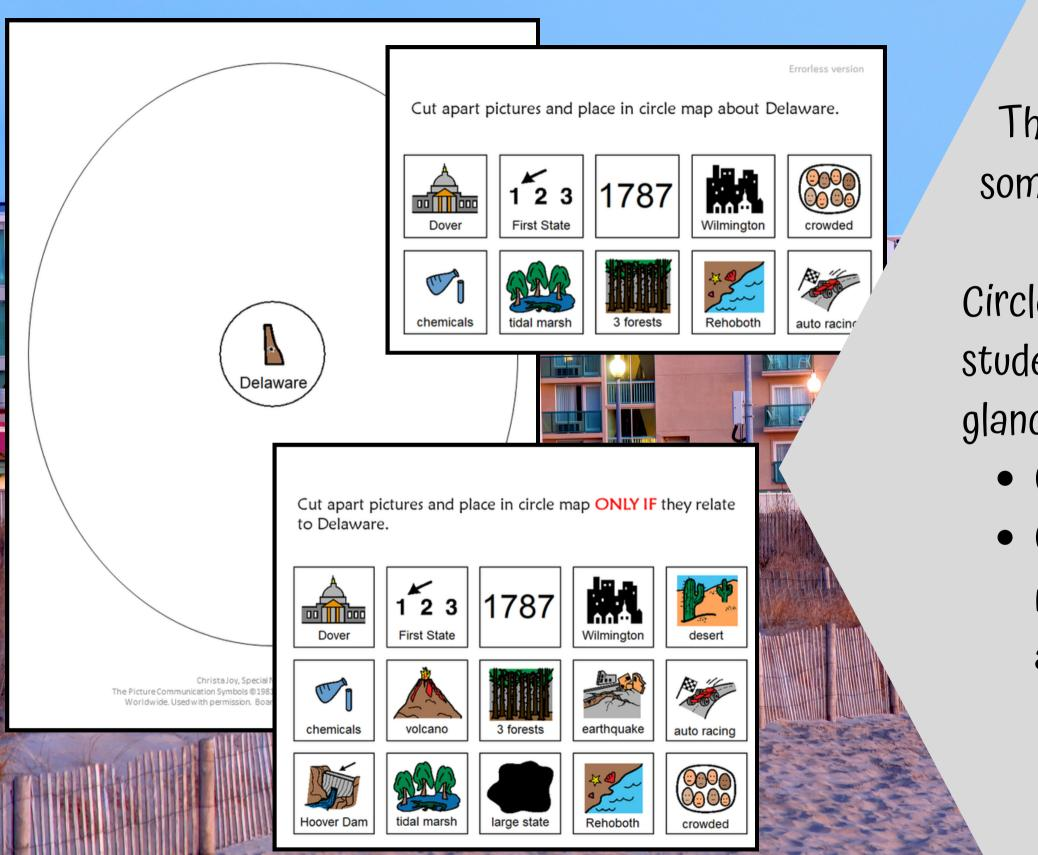
(There are NO vocabulary cards in this unit.)

The night before the vote for independence, a delegate from Delaware named Caesar Rodney was in Dover. When he heard the vote would be the next day, rode all night through terrible storms to cast Delaware's vote, supporting independence from England.



There are 2 books (one for each week) with simple text and engaging photos.

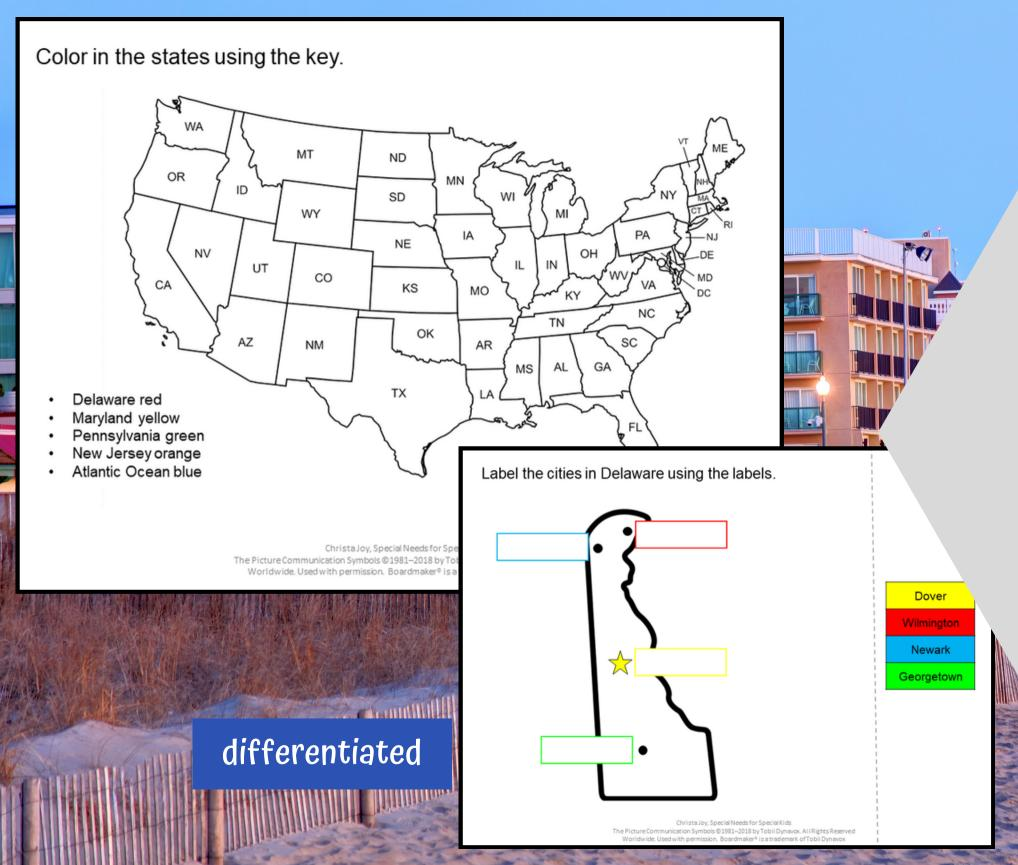
It comes in a PowerPoint version as well as an mp4 (movie) version.



There is a circle map reviewing some main facts about Delaware.

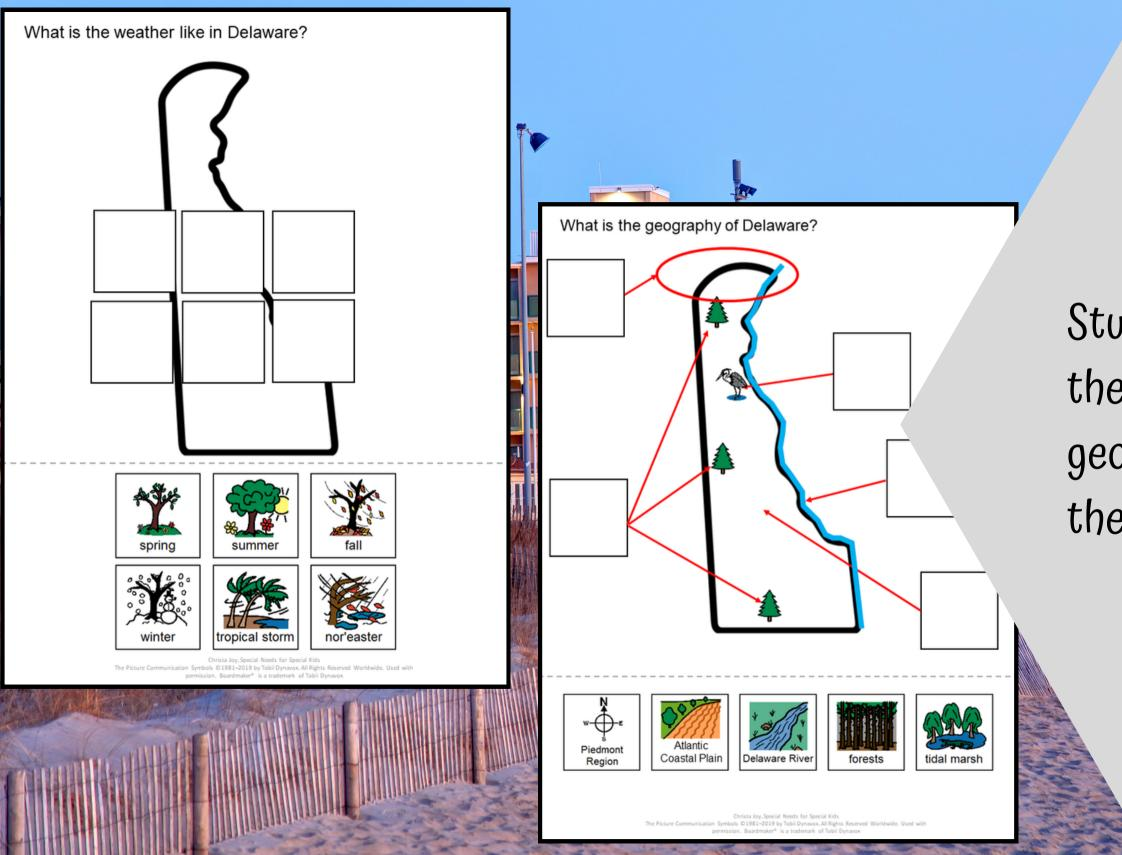
Circle maps are a great way for students to see the concept at a glance. There are 2 versions:

- One is errorless
- One has wrong answers mixed in students will have to set aside

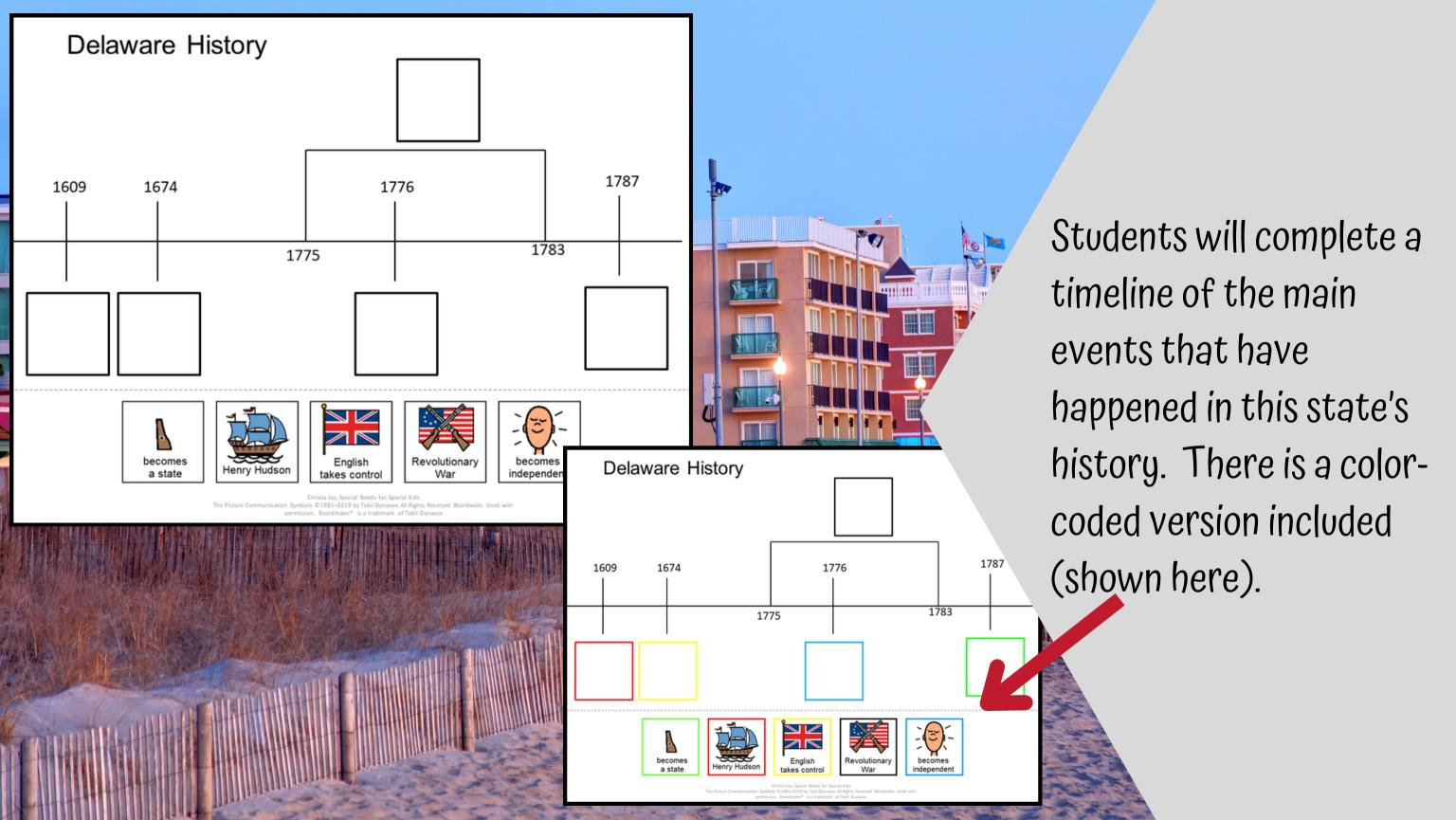


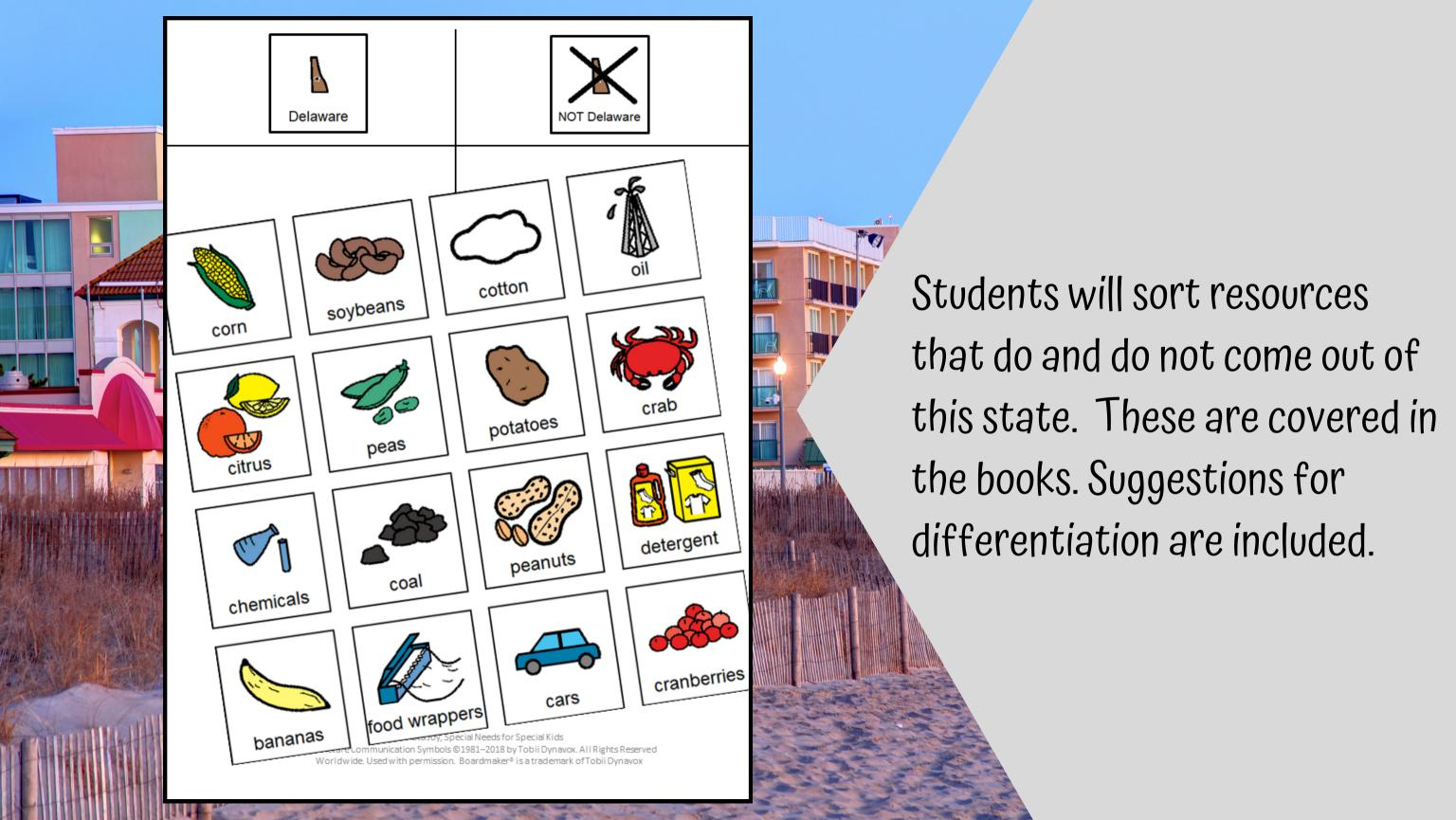
There are several maps to identify the state, surrounding states, and major cities.

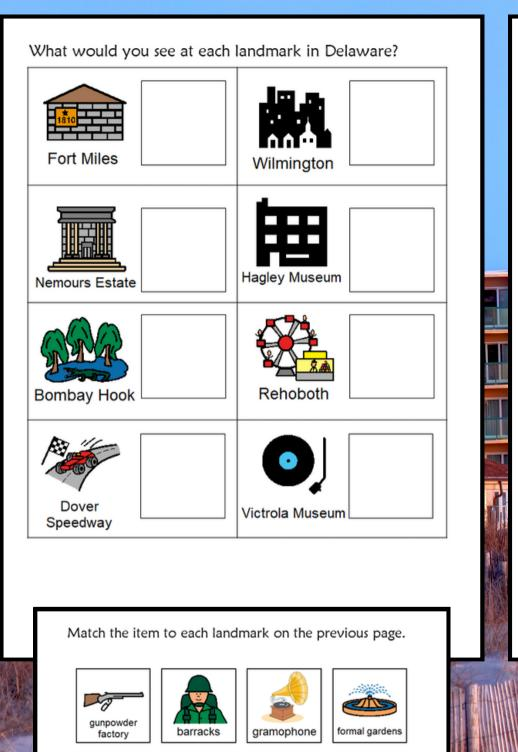
Differentiated versions are included.



Students will identify how the climate and geography change across the state.







Annie Joe Jump Biden Cannon Mary Ann Henry Shadd Heimlich Cary Howard Daniel Pyle Nathaus Reeves Caesar Rodney Johnson

What is each person from Delaware famous for?

Students will complete 2 matching activities that look at landmarks and famous people.

Match what each person is famous for on the previous page.



















I traveled to Delaware, so I went to see

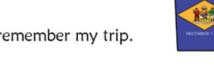
went with me.



We also went to see the




I got a to remember my trip.



Visiting Delaware made me feel





There is a writing prompt for students to write about taking a trip to see Delaware. This is an errorless activity.












Christa Joy, Special Needs for Special Kids The Picture Communication Symbols © 1981–2019 by Tobii Dynavox. All Rights Reserved Worldwide. Used with permission. Boardmaker® is a trademark of Tobii Dynavox

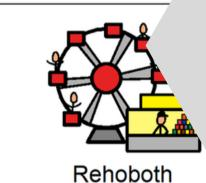
Who am I cards

- · Give each student a set of Who am I cards
- Various options/ways to play, but the goal is to have students hold up the card you are talking about. Sometimes there can be more than one correct answer
- Things you can do:
 - · Hold up a who am I card
 - Show a page from the book
 - Point to a symbol on the vocabulary board
 - · Verbally describe something about Delaware.
- · Tell a story as though you were visiting Delaware.
 - · What do you see?
 - What is the weather like?
 - What plants or animals do you see?
 - Where do you live (city or country)?
 - What are you eating?





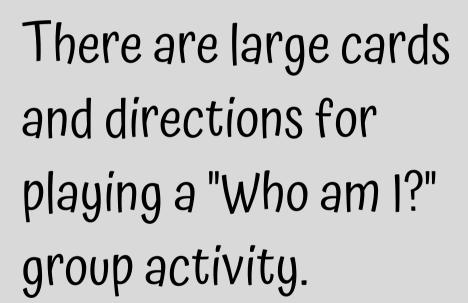






Bombay Hook Wildlife Refuge

Group activity






Christa Joy, Special Needs for Special Kids

Bingo cards





- · Included are 10 Bingo cards in color and 10 Bingo cards in BW.
- · Place the cards in page protectors or laminate for long term use.
- Cut one board apart to use as calling cards.
- · This is a great way to practice the new vocabulary included in this unit.
- Cut apart a set of the vocabulary cards to use as the calling cards.
- · Options:
 - · Show students the picture for them to match
 - Read the definition and see if students can find the matching picture
 - · Work as teams
 - · Vary the "winning" patterns.
 - · Cover all
 - Cover corners
 - · Row across or down
 - · Cover the edges
 - · Vary the ways to mark the card
 - · Place in page protector or laminate and use dry erase markers
 - Stickers
 - · Post-it notes
 - · Dot markers


Delaware











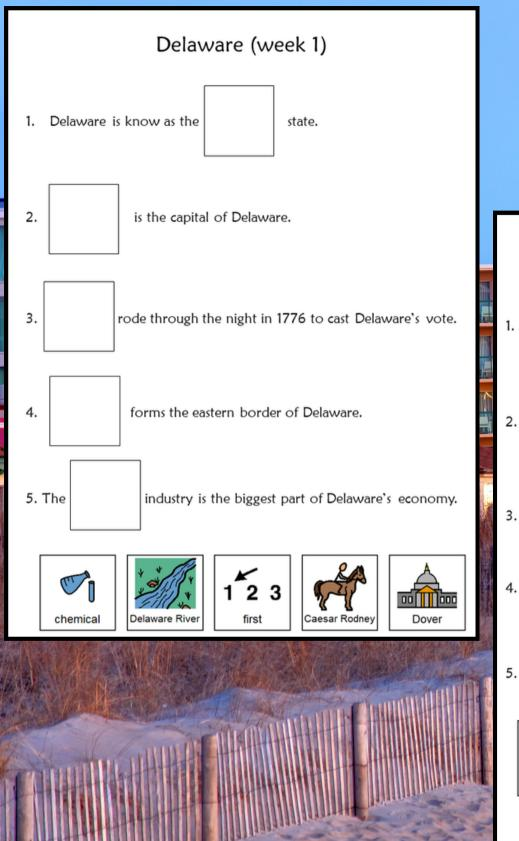


avox, All Rights Reserved

Dover Speedway

Group activity


There are 10 color and 10 black and white Bingo cards included plus 10 different ways to use them and play Bingo. There are calling cards included. This is a great way to review vocabulary.





Delaware (week 2)

1. Fort Miles protected the US during



2. The is a recreation of a tall ship called to Mayflower.

3. President Biden has a vacation home in



4. A stands outside Dover International Speedway.

5. Delaware has only



counties.







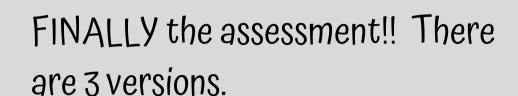




Christa Joy, Special Needs for Special Kids e Picture Communication Symbols © 1981–2019 by Tobii Dynavox. All Rights Reserve Worldwide. Used with permission. Boardmaker® is a trademark of Tobii Dynavox Close worksheets are a great informal assessment. This unit has one for each week. Suggestions for differentiation are included.

Answer key included.

Version 1 1. What is the capitol of Delaware? Dover Washington, D.C.	Print onto cardstock or mount on index cards. Cut pictures apart and show student answer choices for each question. Q 1
2. What did Thomas Jefferson call Delaware?	Dover Rehoboth Washington, E
4. Who rode through the night and storms in 1776 to cast Delaware's vote for independence? Particular	Q 2 Version 3
A. Constitution B. Letter Christa Joy, Special Needs for Specia The Picture Communication Symbols @ 1981—2019 by Tobiii	rson call Delaware?
vote for independence? A. Benjamin Franklin B. Caesar Rodney C. Thomas Jefferson 5. What type of industry is A. Cattle B. Oil C. chemical 6. Circle the natural resourd A. Corn D. B. Peas E.	s very important in Delaware? rees and industries important to Delaware. O Oil Cars Coal



Washington, D.C

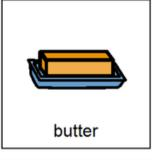
- 10 questions with 3 picture choices for each question
- cut out the answer choices and glue them on index cards
- traditional multiple choice

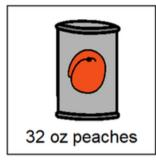
Answer key included.

Ingredient Labels














Group activity





Preheat oven to 350°F



Mix together the following ingredients until crumbly:



















Place one layer of peaches in pie crust then sprinkle with flour mixture.









Repeat step 3 until all peaches are gone.





5. Place second pie crust on top and seal around the edges. Cut holes in top.



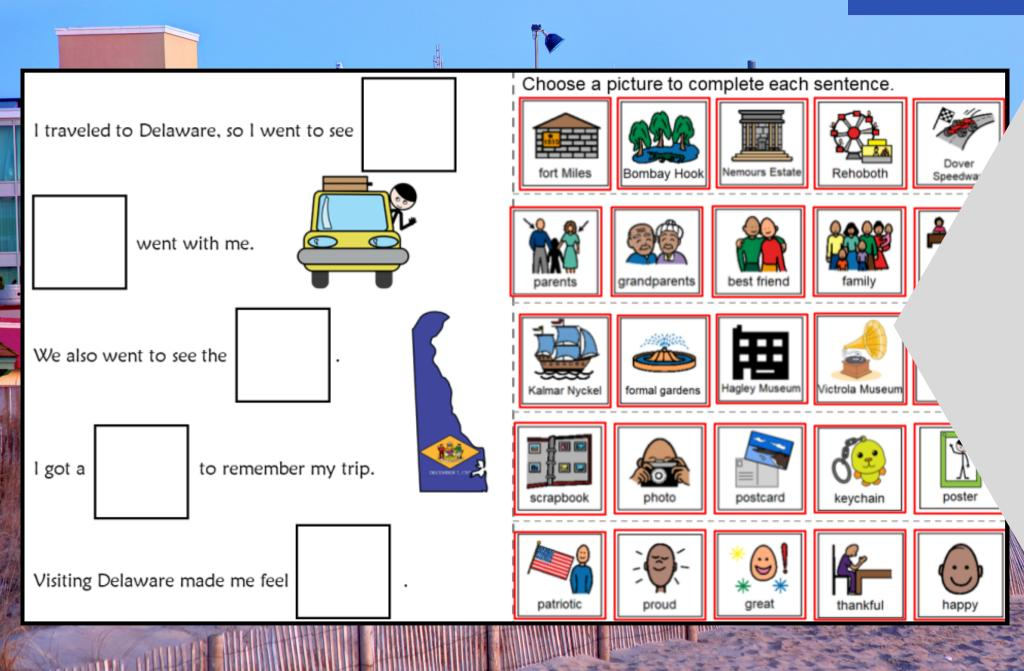


6. Bake for about 45 minutes until brown.

Included is a simple picture recipe for Peach Pie (the state dessert). This will wrap up this 2 week unit.

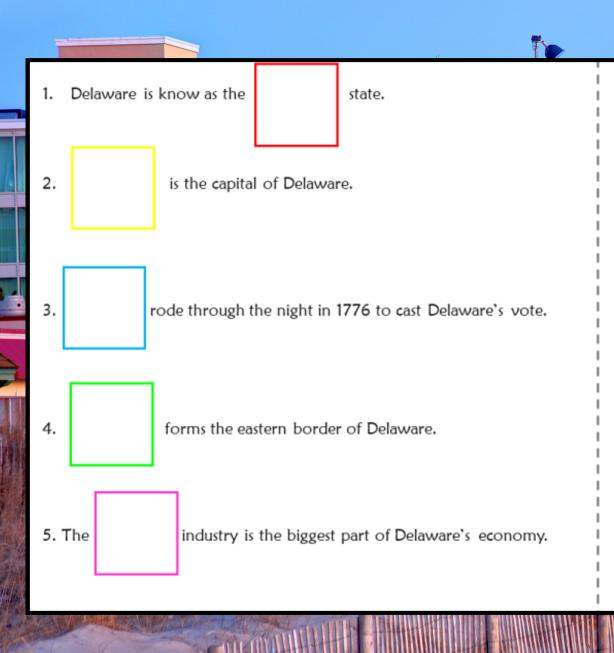


Great for review



Each activity is set up so students can click and drag answers. No typing is required.

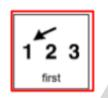
Perfect for every learning level



Choose the best picture to finish each sentence.











The second set of slides uses color for differentiation and extra support for students who may need it. Mix and match slides from both sets to make the perfect set for each student.

Christa Joy, Special Needs for Special Kids

The Picture Communication Symbols © 1981–2019 by Tobii Dynavox. All Rights Rese
Worldwide. Used with permission. Boardmaker® is a trademark of Tobii Dynavox.

