



ALSO INCLUDES GOOGLE SLIDES



For students who:

- are emerging or non-readers
- take alternate assessments
- are in special education
- short-attention span
- lack pre-requisite skills
- benefit from the use of pictures for support
- middle/high school

Pennsylvania for Special Education

By Christa Joy Special Needs for Special Kids







Table of Contents

Worksheet pages	Activity				
4-5	Vocabulary board				
6-11	Who am I cards				
12-26	Bingo cards				
27-30	Circle map				
31-37	ld places on a map				
38-40	Climate and geography maps				
41-44	History Timeline				
45-48	Natural resources sorting				
59-54	Matching landmarks and people				
55-57	Writing prompt				
58-62	Close worksheets				
63-73	Assessment				
74-76	Soft Pretzels				
77-78	Terms of use				

Also included in this resource as separate files:

- Lesson plans
- · Links and directions to digital activities
- PowerPoints (these are the books in the lesson plan)
- · Voice recorded PowerPoint
- · Activities in black and white

This unit contains 2 weeks of material in print and digital formats. I have included a detailed lesson plan to help you make the most of everything in this unit including how to add some group activities.

This unit comes in 2 separate files, one in color and one in black and white.

Christa Joy, Special Needs for Special Kids

The Picture Communication Symbols @1981–2018 by Tobii Dynavox. All Rights Reserved

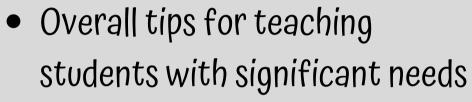
Worldwide. Used with permission. Boardmaker® is a trademark of Tobii Dynavox

Day 2

Activity	Notes	Materials		
Read or listen to the book: Pennsylvania week 1 (10 minutes)	 Read through the story, asking lots of questions Continue to make connections between book and vocabulary board 	Book Vocabulary board		
I Spy Game with vocabulary board (10 minutes)	 Hold up one of the pictures from the board so only you can see it. Describe it with as much detail as you can Ask students to put their marker/counter on the picture they think you are holding Turn it around and ask students to raise their hand if they got it correct 	 Vocabulary board cut apart Vocabulary board 		
Circle map review (5 minutes)	Review the circle map completed yesterday	Circle map completed yesterday		
ld on map (10 minutes)	 Id on a map Pennsylvania, surrounding states and major cities There are differentiated versions included for students who need more support Compare to books and globes commonly used in class Make connections to the book as necessary 	MapsCrayonsScissorsGlue		
Sharing (10 minutes)	Each student shares their finished activity with the group using the communication method of their choice	Completed activityCommunication devices		

10 days

The lesson plans contain:



- A quick look at what you will do each day
- Detailed instructions on how that day's lesson should run



















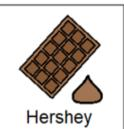








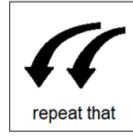








groundhog











This unit comes with a vocabulary board.

Vocabulary boards are great for ALL students to assist with participation and engagement in group discussions.

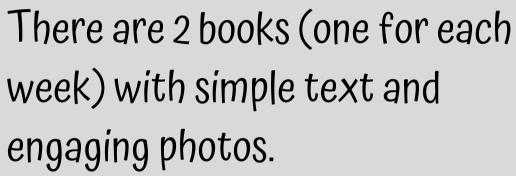
Tips on how to use in the unit!!

(There are NO vocabulary cards in this unit.)

Jumping ahead, there were some more important events in the history of Pennsylvania. In 1979, Three Mile Island in Harrisburg, became the first major nuclear accident to occur in the US.



The Pittsburg Pirates is one of the country's oldest baseball teams and has wor world series 5 times.





It comes in a PowerPoint version as well as an mp4 (movie) version.

Frrorless version

Cut apart pictures and place in circle map about Pennsylvania.



Civil War

Pennsylvania



















Cut apart pictures and place in circle map ONLY IF they relate to Pennsylvania.

The Picture Communication Syr







mushrooms







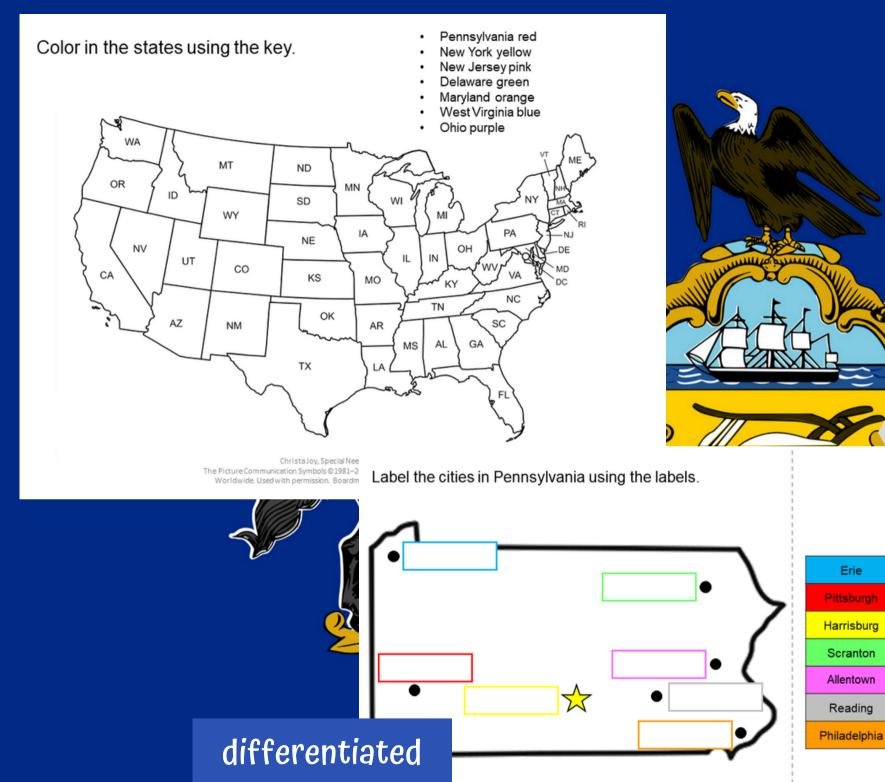




There is a circle map reviewing some main facts about Pennsylvania.

Circle maps are a great way for students to see the concept at a glance. There are 2 versions:

- One is errorless
- One has wrong answers mixed in students will have to set aside



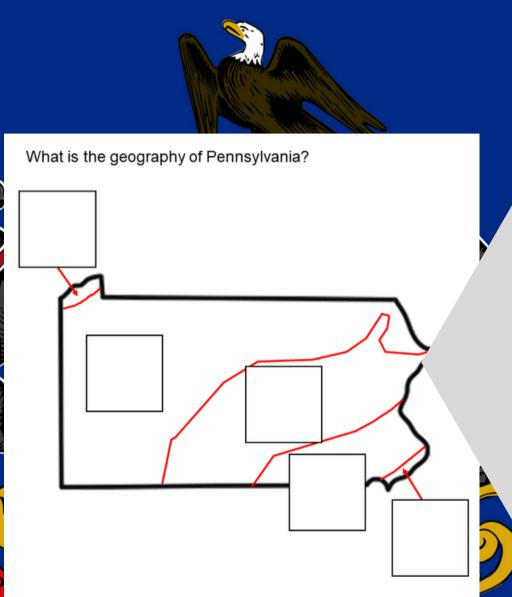
There are several maps to identify the state, surrounding states, and major cities.

Differentiated versions are included.

INDEP

Christa Joy, Special Needs for Special Kids
The Picture Communication Symbols @1981-2018 by Tobil Dynavox. All Rights Reserved
Worldwide. Used with permission. Boardmaker 9 is trademark of Tobil Dynavox

What is the weather like in Pennsylvania?



Students will identify how the climate and geography change across the state.









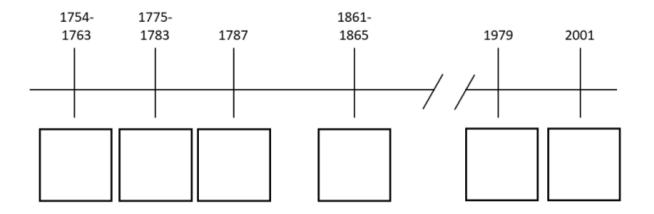


Christa Joy, Special Needs for Special Rids

Christa Joy, Special Needs for Special Rids

The Picture Communication Syndrois D1981–2019 by Tobil Dynavox, All Rights Reserved Worldwide. Used permission. Boardmaker is a teademark of Dabil Dynavox

Pennsylvania History







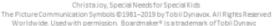






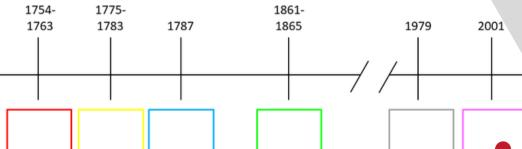








Pennsylvania History









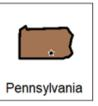





Students will complete a timeline of the main events that have happened in this state's history. There is a color-

coded version included

(shown here).








Students will sort resources that do and do not come out of this state. These are covered in the books. Suggestions for differentiation are included.

Christa Joy, Special Needs for Special Kids
The Picture Communication Symbols @1981–2018 by Tobii Dynavox. All Rights Reserved
Worldwide. Used with permission. Boardmaker® is a trademark of Tobii Dynavox

What would you see at each landmark in Pennsylvania?




Match the item to each landmark on the previous page.



What is each person from Pennsylvania famous for?

Daniel	Betsy
Boone	Ross
James	Milton
Buchanan	Hershey
Guion	Kobe
Bluford	Bryant
Fred	Taylor
Rogers	Swift

Match what each person is famous for on the previous page.



Students will complete 2 matching activities that look at landmarks and famous people.

My trip

I traveled to Pennsylvania, so I went to see went with me. We also went to see I got a to remember my trip. Visiting Pennsylvania made me feel Christa Joy, Special Needs for Special Kids The Picture Communication Symbols @1981-2019 by Tobii Dynavox. All Rights Reserved Worldwide. Used with permission. Boardmaker® is a trademark of Tobii Dynavox





















































There is a writing prompt for students to write about taking a trip to see Pennsylvania. This is an errorless activity.

Christa Joy, Special Needs for Special Kids The Picture Communication Symbols @1981-2019 by Tobii Dynavox. All Rights Reserved Worldwide. Used with permission. Boardmaker® is a trademark of Tobii Dynavox

Who am I cards

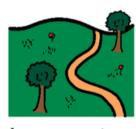
- Give each student a set of Who am I cards
- · Various options/ways to play, but the goal is to have students hold up the card you are talking about. Sometimes there can be more than one correct answer
- · Things you can do:
 - · Hold up a who am I card
 - Show a page from the book
 - · Point to a symbol on the vocabulary board
 - · Verbally describe something about Pennsylvania.
- · Tell a story as though you were visiting Pennsylvania.
 - What do you see?
 - · What is the weather like?
 - What plants or animals do you see?
 - · Where do you live (city or country)?
 - · What are you eating?
 - · What sports teams are playing in you

The Picture Communication Symbols Worldwide, Used with permission





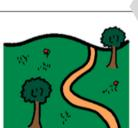


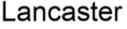




Group activity

There are large cards and directions for playing a "Who am I?" group activity.





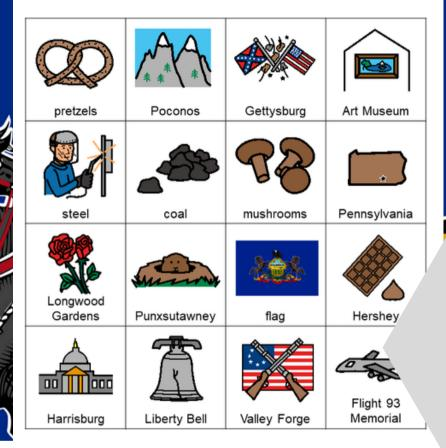


Bingo cards



- Included are 10 Bingo cards in color and 10 Bingo cards in BW.
- · Place the cards in page protectors or laminate for long term use.
- Cut one board apart to use as calling cards.
- · This is a great way to practice the new vocabulary included in this unit.
- · Cut apart a set of the vocabulary cards to use as the calling cards.
- · Options:
 - · Show students the picture for them to match
 - Read the definition and see if students can find the matching picture
 - · Work as teams
 - · Vary the "winning" patterns.
 - · Cover all
 - Cover corners
 - · Row across or down
 - · Cover the edges
 - · Vary the ways to mark the card
 - · Place in page protector or laminate and use dry erase markers
 - Stickers
 - · Post-it notes
 - · Dot markers

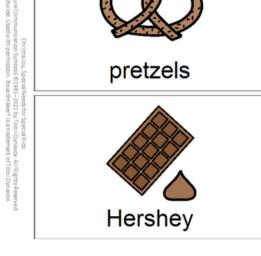
Pennsylvania



Is @1981-2021 by Tobii Dynavox, All Rights Reserved

on, Boardmaker® is a trademark of Tobii Dynavox









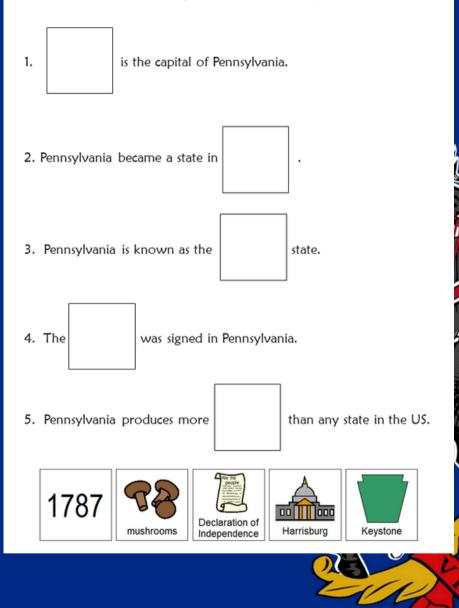
Punxsutawney

Calling cards included

Group activity

There are 10 color and 10 black and white Bingo cards included plus 10 different ways to use them and play Bingo. There are calling cards included. This is a great way to review vocabulary.

Pennsylvania (week 1)





Pennsylvania (week 2)

- 1. The is in Philadelphia, a symbol of freedom
- 2. The bloodiest battle in the Civil War was in
- 3. A large population of live in Lancaster,
- 4. Pittsburgh is known as city.
- 5. was invented in Pennsylvania.











Close worksheets are a great informal assessment. This unit has one for each week. Suggestions for differentiation are included.

Answer key included.

Version 1

Version 2

1. What is the capital of Pennsylvania?







2. What is the nickname for Pennsylvania?







3. The turning point of the Revolutionary War occurred where?







4. What was crashed in Pennsylvania in 2001?







5. What type of weather occurs often around Lake Erie?







Christa Joy, Special Needs fo

The Picture Communication Symbols @1981-2019 b Worldwide. Used with permission. Boardmaker

What is the capital of Pennsylvania?

Harrisburg

- Philadelphia
- Washington, DC
- 2. What is the nickname for Pennsylvania?
 - A. Mushroom State
 - Keystone State
 - C. Steel State

3. The turning point of the Revolutionary War occurred where?

- A. Gettysburg
- B. Philadelphia
- C. Valley Forge

4. What was crashed in Pennsylvania in 2001?

- A. Flight 93
- B. Helicopter
- C. Motorcycle

5. What type of weather occurs often around Lake Erie?

- hurricane
- B. tornado
- C. blizzard

Circle the industries and natural resources we get from Pennsylvania.

coal D. apples E. mushrooms F. steel cranberries

Print onto cardstock or mount on index cards. Cut pictures apart and show student answer choices for each question.

Q 5











Q 6









cranberri









FINALLY the assessment!! There are 3 versions.

- 10 questions with 3 picture choices for each question
- cut out the answer choices and glue them on index cards
- traditional multiple choice

Answer key included.

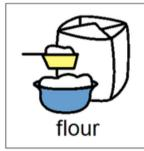
Ingredient Labels

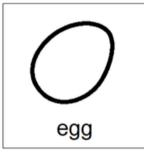












Christa Joy. Special Needs for Special Kids
The Picture Communication Symbols @1981-2022 by Tobii Dynavox. All Rights Reserved
Worldwide. Used with permission. Boardmaker@ is a trademark of Tobii Dynavox

Group activity



Assembly Directions



 Combine yeast, water, honey and salt in bowl of mixer.

1 tablespoon	yeast	1 tablespoon	honey	
1 1/2 cups	warm water	1 tablespoon	sat	



2. Slowly add flour. The dough will be smooth and not sticky.



Preheat oven to 425°.





 Pull off pieces of dough. Roll into a rope and shape into a pretzel.



5. Mix egg and water. Brush onto pretzels.





6. Sprinkle with salt.





Bake 15 minutes.

Included is a simple picture recipe for soft pretzels. This will wrap up this 2 week unit.



Christa Joy, Special Needs for Special Kids
The Picture Communication Symbols ©1981–2022 by Tobii Dynavox. All Rights Reserved
Worldwide Used with permission Reserved Problems of Tobii Dynavox



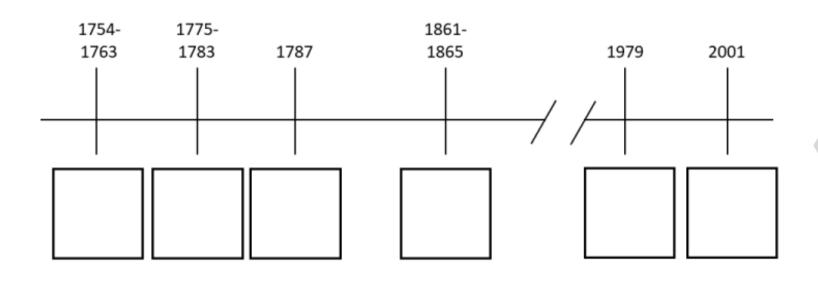
This unit also includes digital versions of the activities.

Students can watch a movie book version of the book rather than printing it out.

Great for review



Pennsylvania History



Each activity is set up so students can click and drag answers. No typing is required.














Christa Joy, Special Needs for Special Kids

The Picture Communication Symbols @1981–2019 by Tobii Dynavox. All Rights Reserved
Worldwide, Used with permission. Boardmaker® is a trademark of Tobii Dynavox.

Perfect for every learning level



What is each person from Pennsylvania famous for?



The second set of slides uses color for differentiation and extra support for students who may need it. Mix and match slides from both sets to make the perfect set for each student.

Christa Joy, Special Needs for Special Kids
The Picture Communication Symbols © 1981–2019 by Tobii Dynavox. All Rights Reserved
Worldwide. Used with permission. Boardmaker® is a trademark of Tobii Dynavox



This resource comes in a zipped folder. You will need to unzip the folder to access all the contents which include:

- 10 days of lesson plans
- Pennsylvania activities in color
- Pennsylvania activities in black and white
- Voice-recorded PowerPoint show
- Pennsylvania books (PowerPoints) to use with activities
- Links and directions to digital activities



Starting in August 2023, I am starting on a project to create a 2-week unit for each state.

I am doing these in order of popularity.

If you would like me to do a unit on your state, send me an email at specialneedsforspecialkids@gmail.com. I will add it to the list.

I do plan to complete all the states at a rate of 1 per week.