



ALSO INCLUDES GOOGLE SLIDES



For students who:

- are emerging or non-readers
- take alternate assessments
- are in special education
- short-attention span
- lack pre-requisite skills
- benefit from the use of pictures for support
- middle/high school

North Carolina for Special Education

By Christa Joy Special Needs for Special Kids





Table of Contents

Worksheet pages	Activity
4-5	Vocabulary board
6-11	Who am I cards
12-26	Bingo cards
27-30	Circle map
31-37	Id places on a map
38-40	Climate and geography maps
41-44	History Timeline
45-48	Natural resources sorting
59-54	Matching landmarks and people
55-57	Writing prompt
58-62	Close worksheets
63-73	Assessment
74-77	Banana Pudding
78-79	Terms of use

Also included in this resource as separate files:

- Lesson plans
- Links and directions to digital activities
- PowerPoints (these are the books in the lesson plan)
- Voice recorded PowerPoint
- Activities in black and white

This unit contains 2 weeks of material in print and digital formats. I have included a detailed lesson plan to help you make the most of everything in this unit including how to add some group activities.

This unit comes in 2 separate files, one in color and one in black and white.

Christa Joy, Special Needs for Special

The Picture Communication Symbols © 1981–2018 by Tobii Dynavox. All Rights Reserv

Day 8

Activity	Notes	Materials
Read or listen to the book: North Carolina week 2 (10 minutes)	 Read through the story, asking lots of questions Continue to make connections between book and vocabulary board 	Book Vocabulary board
Bingo (15 minutes)	 See separate pdf for Bingo cards and directions For different ways to play Bingo and use the cards go here: https://specialneedsforspecialkids.org/2022/01/31/10-ways-to-play-bingo-in-your-special-education-classroom/ 	Bingo boards markers
Matching activity review (5 minutes)	Review the matching activities completed yesterday	Matching activities yesterday
Writing prompt (10 minutes)	Complete the writing prompt on visiting North Carolina Directions are included in the worksheet Students can write more than one story if there are more places in North Carolina they would want to visit Errorless activity	promptScissorsGlue
Sharing (10 minutes)	Each student shares their finished story with the group using the communication method of their choice	 Completed writing prompt Communication devices

10 days

The lesson plans contain:

- Overall tips for teaching students with significant needs
- A quick look at what you will do each day
- Detailed instructions on how that day's lesson should run





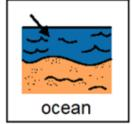



















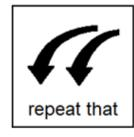





















Christa Joy, Special Needs for Special Kids
The Picture Communication Symbols ©1981–2018 by Tobii Dynavox. All Rights Reserved
Worldwide. Used with permission. Boardmaker® is a trademark of Tobii Dynavox

This unit comes with a vocabulary board.

Vocabulary boards are great for ALL students to assist with participation and engagement in group discussions.


Tips on how to use in the unit!!

(There are NO vocabulary cards in this unit.)

About 60% of the state is covered with forests. This wood makes North Carolina one of the largest producers of furniture in the country.



Biltmore Estate was built between 1889 and 1895 for George Washington Vanderbil' Today, it is a huge tourist attraction. You can go inside and see the 255 rooms or houtside to explore the amazing gardens.



There are 2 books (one for each week) with simple text and engaging photos.

It comes in a PowerPoint version as well as an mp4 (movie) version.

Errorless version

Cut apart pictures and place in circle map about North Carolina.























Cut apart pictures and place in circle map ONLY IF the to North Carolina.

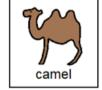




























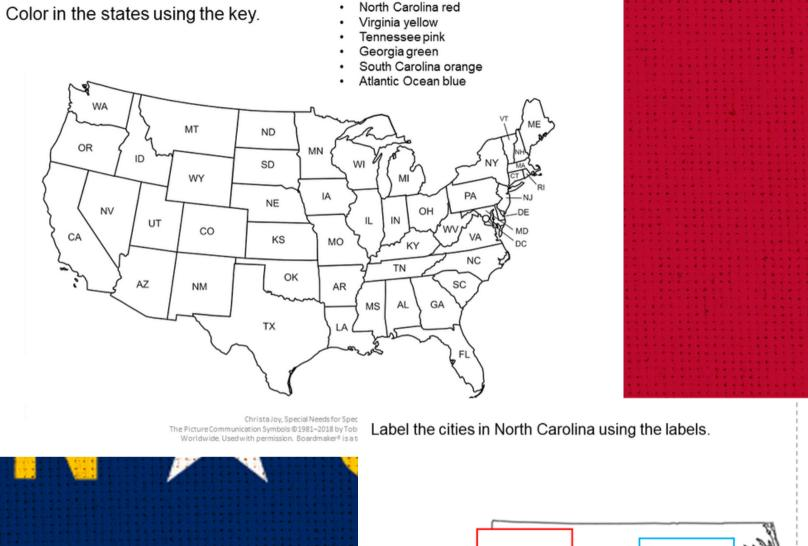


There is a circle map reviewing some main facts about North Carolina.

Circle maps are a great way for students to see the concept at a glance. There are 2 versions:

- One is errorless
- One has wrong answers mixed in students will have to set aside

711 19th



differentiated

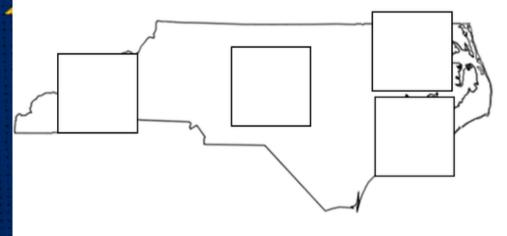
There are several maps to identify the state, surrounding states, and major cities.

Differentiated versions are included.



The Picture Communication Symbols @1981-2018 by Tobii Dynavox, All Rights Reserved

What is the weather like in North Carolina?





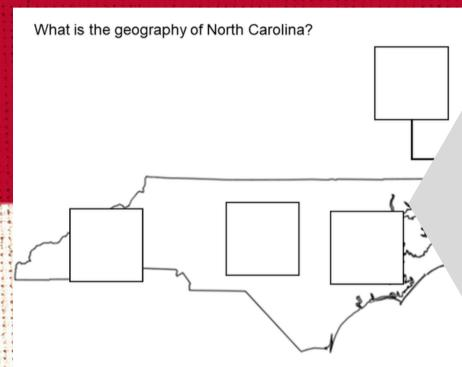






Christa Joy, Special Needs for Special Rids
The Picture Communication Symbols ID1981–2019 by Tobii Dynavax, All Rights Reserved Worldwide, Used v
permission, Boardmaker* is a trademark of Tobii Dynavax

APRIL 12th 1716



Students will identify how the climate and geography change across the state.





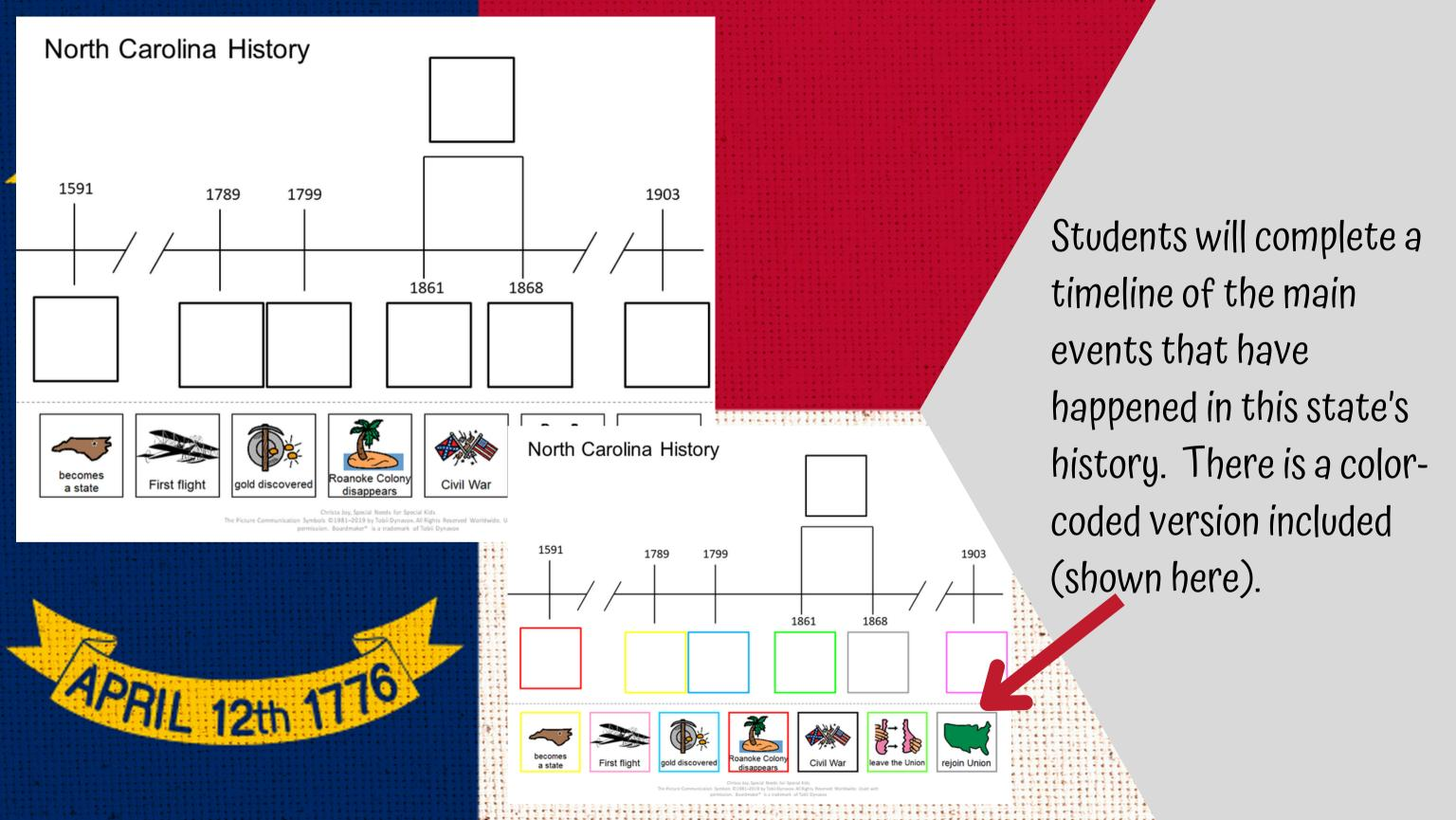




Christa Joy, Special Needs for Special Kids

Picture Communication Symbols D1981-2019 by Tobii Dynavax, All Rights Reserved Worldwide, Used wit


permission, Boardmaker[®] is a trademark of Tobii Dynavax





Students will sort resources that do and do not come out of this state. These are covered in the books. Suggestions for differentiation are included.

What would you see at each landmark in North Carolina?



Match the item to each landmark on the previous page.

















What is each person from North Carolina famous for?

Virginia	James
Dare	Polk
Andres	Dale
Johnson	Earnhardt
Richard	Sugar Ray
Petty	Leonard
Randy	Andy
Travis	Griffith

Students will complete 2 matching activities that look at landmarks and famous people.

Match what each person is famous for on the previous page.


















My trip

I traveled to North Carolina, so I went to see went with me. We also went to see to remember my trip. I got a

Visiting North Carolina made me feel



Christa Joy, Special Needs for Special Kids The Picture Communication Symbols © 1981–2019 by Tobii Dynavox. All Rights Reserved Worldwide. Used with permission. Boardmaker® is a trademark of Tobii Dynavox



There is a writing prompt for students to write about taking a trip to see North Carolina. This is an errorless activity.











Christa Joy, Special Needs for Special Kids The Picture Communication Symbols © 1981–2019 by Tobii Dynavox.

Rights Reserved Worldwide. Used with permission. Boardmaker® is a trademark of Tobii Dynavox.

Who am I cards

- · Give each student a set of Who am I cards
- Various options/ways to play, but the goal is to have students hold up the card you are talking about. Sometimes there can be more than one correct answer
- Things you can do:
 - · Hold up a who am I card
 - · Show a page from the book
 - · Point to a symbol on the vocabulary board
 - · Verbally describe something about North Carolina.
- · Tell a story as though you were visiting North Carolina.
 - · What do you see?
 - · What is the weather like?
 - · What plants or animals do you see?
 - · Where do you live (city or country)?
 - · What are you eating?
 - What sports teams are playing in your ar

Christa Joy, Special N The Picture Communication Symbols @1981 Worldwide, Used with permission. Boar









Kill Devil Hills



mountains

Group activity

There are large cards and directions for playing a "Who am I?" group activity.

Bingo cards



- · Included are 10 Bingo cards in color and 10 Bingo cards in BW.
- · Place the cards in page protectors or laminate for long term use.
- Cut one board apart to use as calling cards.
- This is a great way to practice the new vocabulary included in this unit.
- · Cut apart a set of the vocabulary cards to use as the calling cards.
- · Options:
 - · Show students the picture for them to match
 - Read the definition and see if students can find the matching picture
 - · Work as teams
 - · Vary the "winning" patterns.
 - · Cover all
 - Cover corners
 - · Row across or down
 - · Cover the edges
 - · Vary the ways to mark the card
 - · Place in page protector or laminate and use dry erase markers
 - Stickers
 - · Post-it notes
 - · Dot markers

North Carolina



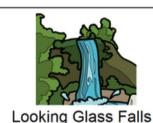




mountains









sweet potato



Calling cards included

Group activity

There are 10 color and 10 black and white Bingo cards included plus 10 different ways to use them and play Bingo. There are calling cards included. This is a great way to review vocabulary.

North Carolina (week 1)

1. is the capital of North Carolina.

2. North Carolina became a state in .

- 3. North Carolina is known as the state.
- 4. The first happened in Kitty Hawk, North Carolina.
- 5. North Carolina produces more than any state in the US.

1789











North Carolina (week 2)

1. You can see , the largest home in the U

2. The in the longest linear park

presidents were born in North Carolin

4. The first person born in the US, Virginia Dare was born in

5. was invented in North Carolina by a pharmacist.











Close worksheets are a great informal assessment. This unit has one for each week. Suggestions for differentiation are included.

Answer key included.

Version 1

What is the capital of North Carolina?

What is the nickname for North Carolina?

3. What disappeared in North Carolina in 1591?

What was found in North Carolina in 1799?

What type of storms come from the Atlantic Ocean and affect North

D. pigs E. cattle

F. turkeys

Circle the industries and natural resources we get from North

Raleigh Charlotte Washington, DC

A. Lighthouse

C. Starfish

A. Gold B. Oil

C. Coal

A. Blizzard B. Dust storm C. Hurricanes

Furniture

Sweet potatoes

B. Lost Colony

Sweet Potato State Furniture State C. Tarheel State

Version 2

1. What is the capital of North Carolina?







2. What is the nickname for North Carolina?







3. What disappeared in North Carolina in 1591?







4. What was found in North Carolina in 1799?







5. What type of storms come from the Atlantic Ocean and affect North Carolina?









Christa Joy, Special Needs for Special Ki The Picture Communication Symbols @1981-2019 by Tobii Dyr Worldwide Used with permission, Boardmaker® is a trade



Print onto cardstock or mount on index cards. Cut pictures apart and show student answer choices for each question.

Q 1







Q 2










ymbols @1981-2019 by Tobii Dynavox. All Rights Reserved mission. Boardmaker® is a trademark of Tobii Dynavox



FINALLY the assessment!! There are 3 versions.

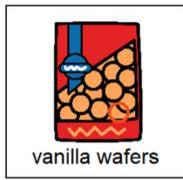
- 10 questions with 3 picture choices for each question
- cut out the answer choices and glue them on index cards
- traditional multiple choice


Answer key included.


Ingredient Labels











Christa Joy, Special Needs for Special Kids The Picture Communication Symbols @1981-2022 by Tobii Dynavox. All Rights Reserved

Group activity

Assembly Directions



Mix together instant pudding, ½ whipped cream and milk.

















Place 1/2 of the cookies into bottom of









Add 1/2 of pudding mixture.





Slice 2 bananas to make next layer.









Add remaining cookies as next layer





Christa Joy, Special Needs for Special Kids

Included is a simple picture recipe for Banana Pudding. This will wrap up this 2 week unit.

This is my own personal recipe.



This unit also includes digital versions of the activities.

Students can watch a movie book version of the book rather than printing it out.

Great for review

MAY 20th 1775



Place pictures in circle map about North Carolina.



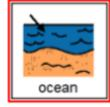






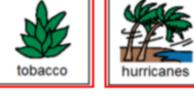








Each activity is set up so students can click and drag answers. No typing is required.



Christa Joy, Special Needs for Special Kids

The Picture Communication Symbols © 1981–2019 by Tobii Dynavox. All Rights Reserve
Worldwide. Used with permission. Boardmaker® is a trademark of Tobii Dynavox.

Perfect for every learning level







Sort pictures into correct column depending on if it is a resource that comes from North Carolina or not. If you are not sure or think it could be both, place it on the middle line.

























The second set of slides uses color for differentiation and extra support for students who may need it. Mix and match slides from both sets to make the perfect set for each student.



AY 20th 17>

This resource comes in a zipped folder. You will need to unzip the folder to access all the contents which include:

- 10 days of lesson plans
- North Carolina activities in color
- North Carolina activities in black and white
- Voice-recorded PowerPoint show
- North Carolina books (PowerPoints) to use with activities
- Links and directions to digital activities

AY 20th 17>.

Starting in August 2023, I am starting on a project to create a 2-week unit for each state.

I am doing these in order of popularity.

If you would like me to do a unit on your state, send me an email at specialneedsforspecialkids@gmail.com. I will add it to the list.

I do plan to complete all the states at a rate of 1 per week.

UL 12th I