

For students who:

- pictures for support

- are emerging or non-readers • take alternate assessments • are in special education • short-attention span • lack pre-requisite skills • benefit from the use of

Table of Contents

Pages	Activity
4-5	Vocabulary board
6	Fact sheet
7-10	Circle map
11-13	Sorting activities: bats/not bats
14-15	Sorting activities: micro/mega bats
16-19	Bats and birds Venn diagram
20-22	Labeling
23-27	Quiz
28-29	Terms of Use

Also included in this resource as separate files:

- Lesson plans
- Links and directions to digital activities
- PowerPoint (this is the book in the lesson plans)
- Voice recorded PowerPoint
- · Activities in black and white

Christa Joy, Special Needs for Special Kids The Picture Communication Symbols ©1981–2018 by Tobii Dynavox. All Rights Reserved Worldwide. Used with permission. Boardmaker® is a trademark of Tobii Dynavox material.



This unit contains 6 days of

Print and digital formats 2 separate files; color and black and white (for easier printing)

Day 5

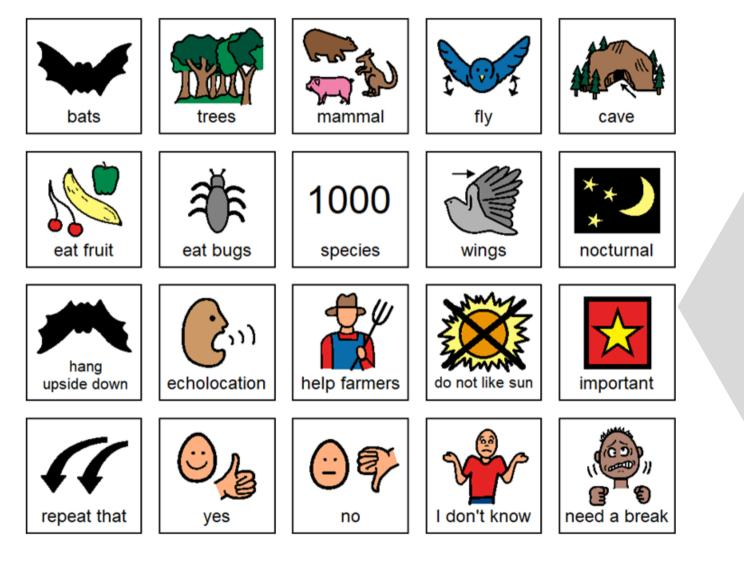
Activity	Notes	Materials
Read the book: Bats (10 minutes)	 Read through the story, asking lots of questions Continue to make connections between book and vocabulary board 	 Book Vocabulary board
Fact sheet (5 minutes)	 As a group read through the fact sheet on Bats 	 Fact sheet
Vocabulary <mark>Bean Bag Toss</mark> (10 minutes)	 Glue the cut apart symbols and tape to the paper plates (one on each plate) Arrange them around the room Students toss the bean bag trying to get it to land on a paper plate Students retrieve the paper plate and share the vocabulary symbol they retrieved 	 Vocabulary board Vocabulary board cut apart Small paper plates (you can also use pieces of construction paper) Bean bags
Venn diagram review (5 minutes)	 Review the Venn diagram completed yesterday 	 worksheet completed yesterday
Labeling (10 minutes)	 Complete the worksheet labeling parts of a bat Choose the version for your students (words or pictures) Add color coding as needed 	 worksheet scissors glue
Sharing (10 minutes)	 Each student shares their finished worksheet with the group using the communication method of their choice 	 Completed activity Communication devices

- each day

The lesson plans contain:

• Overall tips for teaching students with significant needs • A quick look at what you will do • Detailed instructions on how

that day's lesson should run



Christa Joy, Special Needs for Special Kids The Picture Communication Symbols @1981-2019 by Tobii Dynavox, All Rights Reserved Worldwide, Used with permission, Boardmaker® is a trademark of Tobii Dynavox

There are no vocabulary CARDS in this unit.

This unit comes with a vocabulary board.

- Vocabulary boards are great for ALL students to assist with
- participation and engagement in group discussions.
- Tips on how to use in the unit!!



Microbats use echolocation to find their food. They will send out high pitched sounds that bounce of objects, even insects.

Eating insects is one of the most important jobs that bats have. Some farmers will put up bat houses to attract the bats to their fields.

Christa Joy, SNS

There is a 27-page book with

It comes in:

- a PowerPoint
- mp4 (movie) file

simple text and engaging photos.

• voice-recorded PowerPoint

Bats Fact sheet

 \bullet Bats are the only mammal that flies. \bullet



✤Bats are nocturnal.



◆Bats eat fruit and bugs. 着 🙀

✤Bats like to live in caves.



✤Bats hang upside down to sleep.



✤Bats help farmers by eating bad bugs.




Christa Joy, Special Needs for Special Kids The Picture Communication Symbols @1981-2019 by Tobii Dynavox. All Rights Reserved Worldwide. Used with permission. Boardmaker® is a trademark of Tobii Dynavox

There is a fact sheet that students will review as part of the daily lesson plan.

errorless

Cut apart pictures and place in circle map showing facts about bats.









Cut apart pictures and place in circle map ONLY IF they relate to bats.

The Picture Communication Worldwide, Used with

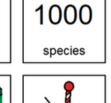




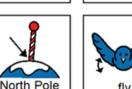


eat bugs

feathers

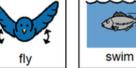


mammal





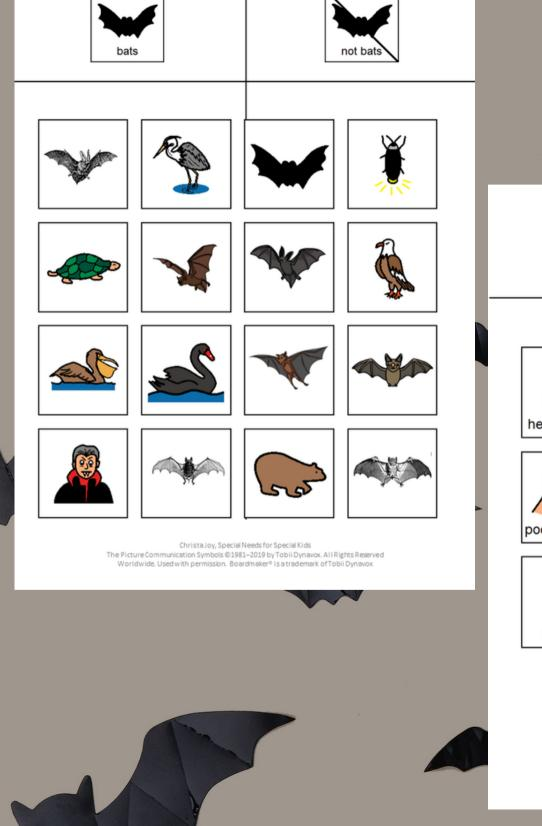
upside down



dangerous

There is a circle map that reviews the main facts from the book.

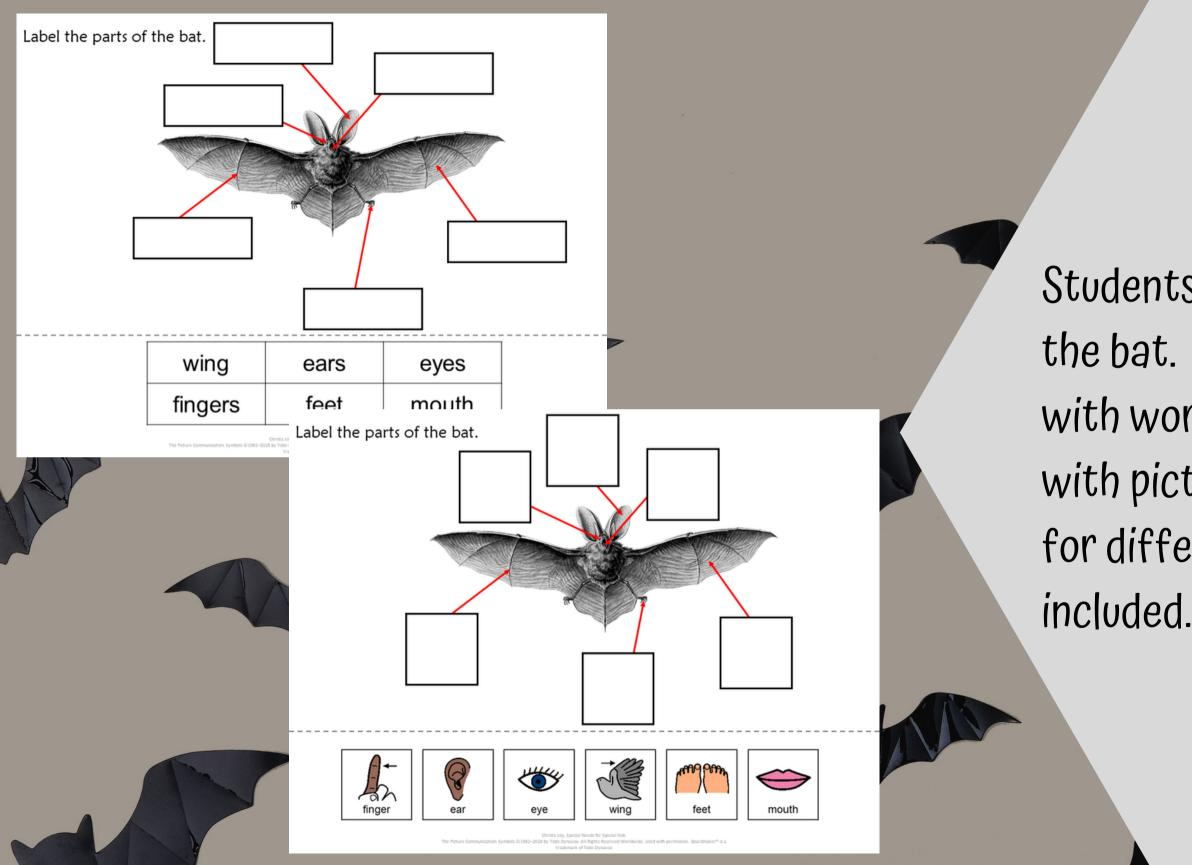
- Circle maps are a great way for students to see the concept at a glance. There are 2 versions: • One is errorless
 - One has wrong answers mixed in students will have to set aside



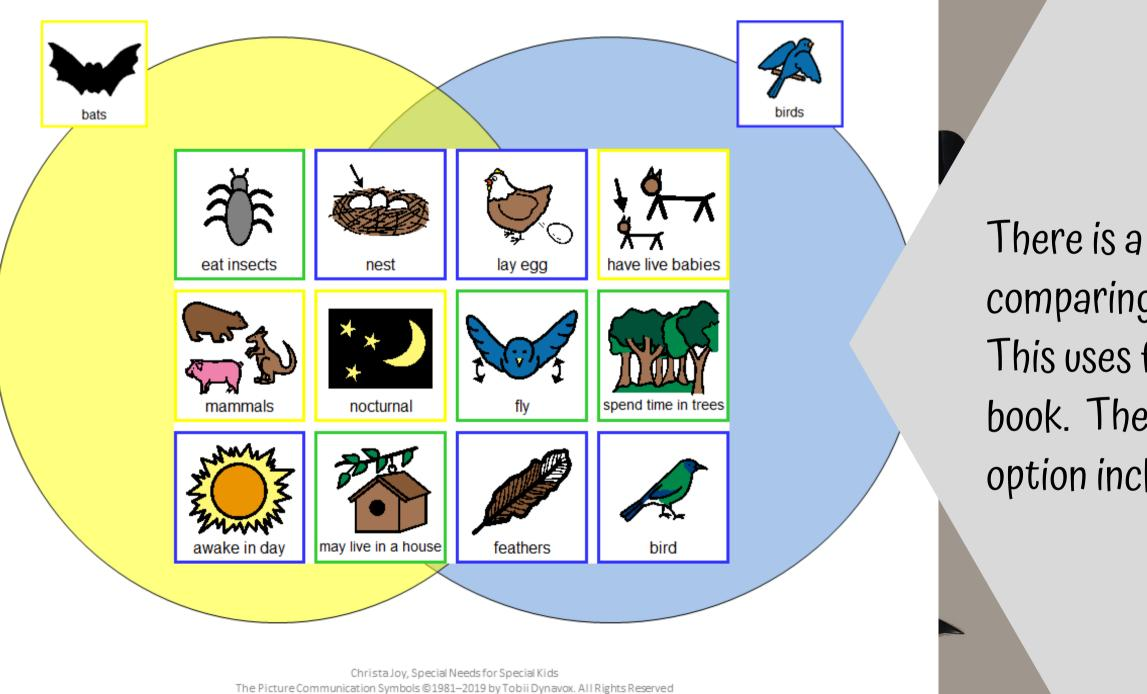


Worldwide. Used with permission. Boardmaker® is a trademark of Tobii Dynavox

There are 2 sorting activities: • bats/not bats • micrbats/megabats



Students will label parts of the bat. There is an option with words only and one with pictures. Suggestions for differentiation are

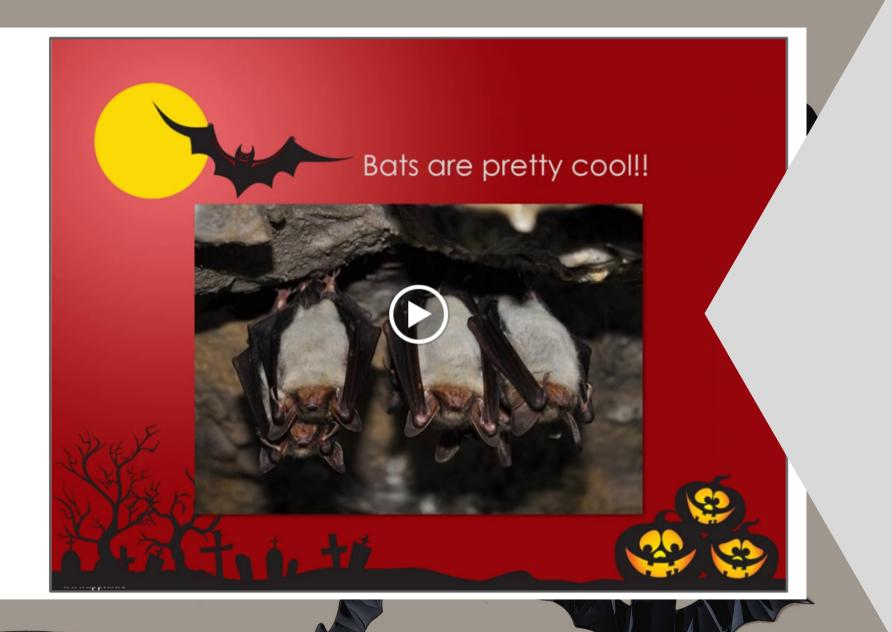


Worldwide. Used with permission. Boardmaker® is a trademark of Tobii Dynavox

There is a Venn diagram comparing bats and birds. This uses facts from the book. There is a color-coded option included (shown here).



There are 2 fill-in-theblank worksheets. This serves as the assessment in this unit.




This unit also includes digital versions of the activities.

Students can watch a movie book version of the book rather than printing it out.

Watch the movie on bats.

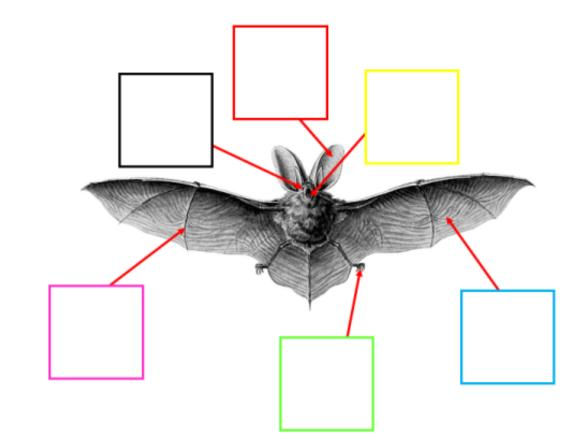
Great for review






Each activity is set up so students can click and drag answers. No typing is required.

Perfect for all learning levels

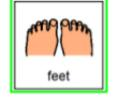


Label the parts of the bat.





ear		
	-	



feet	
feet	

uses color for each student.

Christa Joy, Special Needs for Special Kids The Picture Communication Symbols @1981-2019 by Tobii Dynavox. All Rights Reserved Worldwide, Used with permission, Boardmaker® is a trademark of Tobii Dynavov

- The second set of slides
- differentiation and extra
- support for students who
- may need it. Mix and match
- slides from both sets to
- make the perfect set for

This resource comes in a zipped folder. You will need to unzip the folder to access all the contents which include:

- 6 days of lesson plans
- Bat activities in color
- Bat activities in black and white
- Voice-recorded PowerPoint show
- Bats book (PowerPoint) to use with activities
- Links and directions to digital activities

