

These novel units are something I created and started using in my classroom. I had students with significant challenges and most were non-readers. They were the best thing I ever did, and my students LOVED them.



Table of Contents

Workshoot

Worksheet pages	Activity	
5	Suggestions for use	
6	Story board	
7	Title and Author	
8-10	What do you know about horses?	
11-13	Jobs that horses do	
14-15	Ways to deal with stress	
16	Difficult choices	
17	Regret	
18-20	Reasons a person (or horse) may not be ready	
21	Color in France	
22-24	Things about a war	
25-27	Ways to build confidence	
28-29	Getting around obstacles	
30-32	Bravery	
33-35	What is a hero?	
36-37	Things people pray for	
38-39	What is hard work?	
40-42	Fierce Love	
43-44	Loud noises	
	Christa Joy, Special Needs for Special Kids	

Table of Contents

Chapter

Worksheet pages	Activity	Chapter
45-46	Things that are heavy	13
47-48	Things that make you sad	1/
49-51	Loyalty	
52	What people do when scared	
53-54	In the fog	
55	Ways to choose a winner	
56	Reunited	
57-58	What is tetanus?	
59-61	Perseverance	j.
62-63	Sometimes things are not fair	19
64-65	Things that are right and wrong	19
66	Circle the higher bid	20
67	Feeling disappointed	20
68-71	I promise story	21
72-74	Additional novel units	
75-76	Terms of use	

This novel unit has 31 different activities. There is an activity for each chapter. These activities are NOT comprehension-based. So, even if your students do not pay attention, they can still complete the activity.



Tetanus is a serious disease that is caused by a bacteria. The bacteria attacks the muscles and nerves. It makes them feel stiff and sore. This is why some people have called it "lock jaw" because your face and cheek muscles are so stiff and sore, you cannot move your mouth to eat, drink, or talk.

The bacteria that causes tetanus enters the body through a cut, wound or scratch. It gets into the bloodstream and travels throughout the body. It can affect people and animals.

Luckily, there is a vaccine that can protect against the bacteria that causes tetanus. And, if a person or animal gets tetanus, it cannot be spread to another person or animal.

Christa Joy, Special Needs for Special Kids
The Picture Communication Symbols © 1981–2019 by Tobii Dynavox. All Rights Reserved
Worldwide. Used with permission. Boardmaker® is a trademark of Tobii Dynavox

CH 18

57

Tetanus Tetanus is caused by a Tetanus affects your Tetanus gets into the body through a Tetanus makes your muscles very 5. There is a to protect you against tetanus.

For example, Joey gets tetanus. Students may not know what that is. This is a short summary of what tetanus is with a few questions they can now answer about this disease.











Suggestions for Use

- I made this unit to go along with the book, War Horse by Michael Morpurgo.
- The thought is that you would be reading it aloud to your class at a rate of about 1 chapter per day.
- Be sure to give each student their own copy of the story board (pg. 6) to use while reading and discussing the story.
- Benefits of reading out loud, even to classes made up of severely affected students:
 - Teaches students to sit quietly even when there isn't something for them to do. This is such an important life skill. We all have to spend time sitting and listening to someone we are not that interested in at some point.
 - Parents will LOVE you. Not only will they be excited their child is being exposed to age appropriate material, but you are teaching them how to sit quietly, which will hopefully transfer to home as well
 - Even with your lowest level learners, you will have 1 or 2 that will truly enjoy the story.
- It can be a calming experience to sit and listen to the teacher read in a methodical way. For students who need more structure, place the number of post-it notes in front of him/her that corresponds to the number of pages you intend to read. Remove a post-it as you finish each page. The visual will help lessen their anxiety.
- You will find activity for most chapters. You will still have plenty to choose from and find those that fit best with your students.
- Differentiation:
 - For any activity, you can quickly differentiate for your lower level learners by using a color coding technique.
 - If sorting, outline each sorting category a certain color and then outline the corresponding pictures the same color.
 - · Becomes a matching task.
- There are comprehension questions to accompany this unit. There are 5 questions for every chapter with 3 picture answer choices. You will find these (in color and BW) in a separate file.

Suggestions on how I found this activity worked best in my classroom are provided. I typically had 6-8 students with one adult assistant in the room with me.

War Horse Novel Unit for Special Education

By
Christa Joy
Special Needs for Special Kids



Christa Joy, Special Needs for Special Kids
The Picture Communication Symbols © 1981–2019 by Tobii Dynavox. All Rights Reserved
Worldwide. Used with permission. Boardmaker® is a trademark of Tobii Dynavox

This entire novel unit comes in 2 separate files. One is completely in color and one is completely in black and white.

Story Board : to use while reading and for class discussions. Laminate and make 1 copy for each student.







































































This unit comes with a vocabulary board.

Vocabulary boards are great for ALL students to assist with participation and engagement in group discussions.

Tips on how to use in the unit!!

There are a lot of different jobs that horses do. Complete the circle map showing some jobs that horses do.

Place the following in the circle map on the previous page showing some jobs horses do. used for hunting Place the following in the circle map on the previous page ONLY IF you think they are jobs horses might do. used in military Christa Joy, Special Needs for Special K The Picture Communication Symbols @ 1981-2019 by Tobii Dy CH 2 by police officers Worldwide, Used with permission, Boardmaker® is a trade pull carriage used for hunting digging

There are circle maps in this unit. Circle maps are a great way for students to see a big idea.

errorless

Nicholls is not sure if he or Joey are ready for war. What are some reasons a person might not be ready for something?

Errorless version

Place the pictures in the circle map on previous page showing reasons a person might not be ready.























CH 5

Place the pictures in the circle map on previous page only if you think are reasons a person might not be ready.











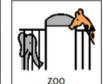




















Each circle map comes with 2 choices:

An errorless option with only correct answers

An option that has wrong answers mixed in students will need to set aside.

The battlefield is a very loud place. Some things make loud sounds, and some are very quiet. Sort the picture on the next page into the correct column.





Put each picture in the correct column on the previous page. If you are not sure, put it on the middle line.










































There are sorting activities.

Directions on how to add color coding or a separate differentiated version is included.

Christa Joy, Special Need The Picture Communication Symbols @1981-20 Worldwide. Used with permission. Boardma

CH 12

Topthorn and Joey jump over the wire. Find the best way (preposition) to get around the following obstacles.



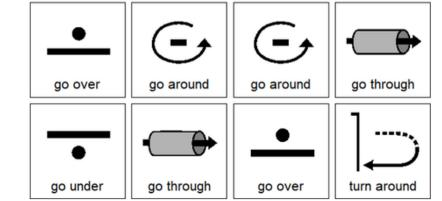
Match the preposition below with the obstacle on the previous page.

There are matching activities.

Suggestions for differentiation or a differentiated version are included.

Christa Joy, Special Needs for Special Kids
The Picture Communication Symbols @1981–2019 by Tobii Dynavox. All Rights F
Worldwide. Used with permission. Boardmaker® is a trademark of Tobii Dyn

bench

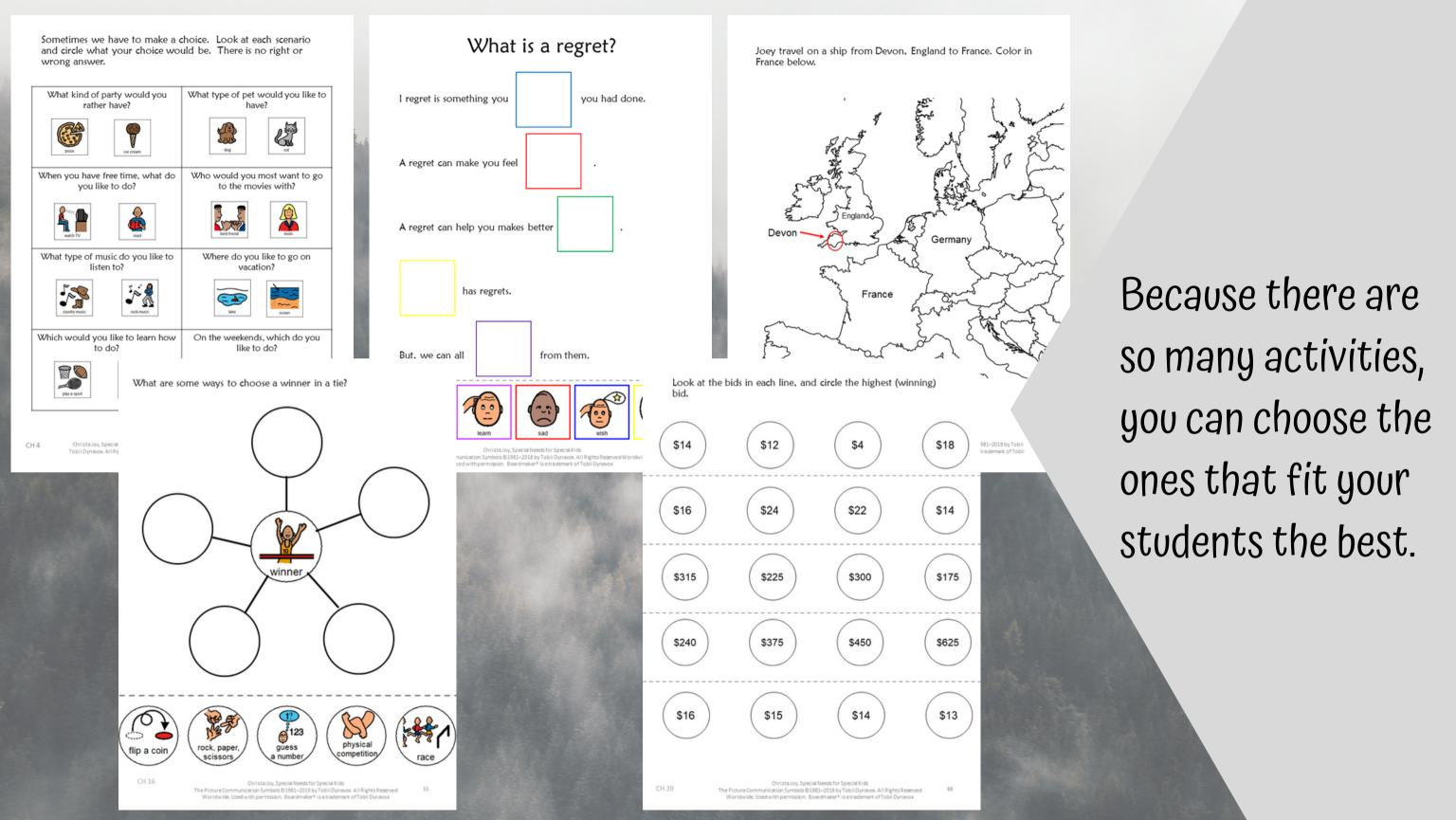


In the fog

when it started getting foggy. We were at the The fog was so thick, I could not even see the Out of the fog, walked a The fog felt like a as it covered the area. foggy days. CH 15



There are writing prompts.
These are errorless
activities that allow
students to write a story
independently.



1. Where was Joey separated from his mother?







2. Does the man who bought Joey seem nice?







3. Who took care of Joey that first night?







4. What did Albert do to Joey that first night?







5. What did Albert feed Joey?



CH 1





The Picture Communication Symbols @1981–2020 by Tobii Dynavox. All Right Worldwide. Used with permission. Boardmaker® is a trademark of Tobii D

Christa Joy, Special Needs for Special Kids

CH 1

CH 6

 How did Joey travel to get to where the fighting would occur?







2. What did they see everywhere when they got off the ship?







3. What were they all marching towards?







4. What happened to Nicholls when the fighting began?







5. What did Joey do?







This unit does come with comprehension questions. There are 5 questions for every chapter. Each question has 3 picture choices. They are in color and black and white.

Answer key included!!