

These novel units are something I created and started using in my classroom. I had students with significant challenges and most were non-readers. They were the best thing I ever did, and my students LOVED them.



Table of Contents

Worksheet pages	Activity	Chapter
5	Suggestions for use	
6	Story board	
7	Title and Author	
8	Eavesdropping	
9	Which direction?	Tal
10-11	Places to be silly	Wo
12-13	Animals that are fast	
14	What makes a good story?	
15-17	Rich or poor?	
18-19	Help Sasha and Aravis get through Tashbaan	
20-21	Mistaken identity	
22-23	My Feast	
24	Difficult Choices	
25-27	Scary places	
28-29	Big and little cats	
30	Where to hide	
31	Making a compromise	
32	Revenge	
33-35	Things about the desert	



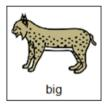
Worksheet pages	Activity	Chapter
36	What does it mean to be exhausted?	9
37-39	What does bravery look like?	10
40	What does it mean to be ashamed?	10
41-42	In the fog	11
43	Unwelcome guest	
44-45	Breakfast or dinner foods	
46-48	Animals in the forest	12
49-50	Weapons used in battle	13
51-52	Preparing for a battle or a party	13
53	What is a legend?	14
54	What is a prophecy?	14
55-56	Fair punishments	15
57	Destiny	15
58-60	Additional novel units	
61-62	Terms of Use	

This novel unit has 30 different activities. There is an activity for each vignette. These activities are NOT comprehension-based. So, even if your students do not pay attention, they can still complete the activity.


Christa Joy, Special Needs for Special Kids
The Picture Communication Symbols @1981–2019 by Tobii Dynavox. All Rights Reserved
Worldwide. Used with permission. Boardmaker® is a trademark of Tobii Dynavox

Cats come in all shapes and sizes. The cat in the story is small and the lynx is big. Sort the following cats into those that are big or small.





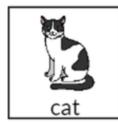
Sort each cat depending on its size. If you are not sure, place it on the middle line.







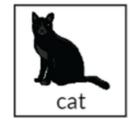




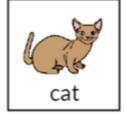


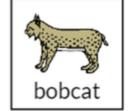












Aslan shows up in this novel in different types and sizes of cats. Here, students will sort types of cats by size.

Suggestions for Use

- I made this unit to go along with the book, The Horse and His Boy by C.S. Lewis.
- The thought is that you would be reading it aloud to your class at a rate of about ½ - 1 chapter per day.
- Be sure to give each student their own copy of the story board (pg. 6) to use while reading and discussing the story.
- Benefits of reading out loud, even to classes made up of severely affected students:
 - Teaches students to sit quietly even when there isn't something for them to do. This is such an important life skill. We all have to spend time sitting and listening to someone we are not that interested in at some point.
 - Parents will LOVE you. Not only will they be excited their child is being exposed to age appropriate material, but you are teaching them how to sit quietly, which will hopefully transfer to home as well.
 - Even with your lowest level learners, you will have 1 or 2 that will truly enjoy the story.
- It can be a calming experience to sit and listen to the teacher read in a
 methodical way. For students who need more structure, place the
 number of post-it notes in front of him/her that corresponds to the
 number of pages you intend to read. Remove a post-it as you finish
 each page. The visual will help lessen their anxiety.
- You will find activity for most chapters. You will still have plenty to choose from and find those that fit best with your students.
- Differentiation:
 - For any activity, you can quickly differentiate for your lower level learners by using a color coding technique.
 - If sorting, outline each sorting category a certain color and then outline the corresponding pictures the same color.
 - · Becomes a matching task.
- There are comprehension questions to accompany this unit. There are 5 questions for most chapters with 3 picture answer choices. You will find these (in color and BW) in a separate file.

Suggestions on how I found this activity worked best in my classroom are provided. I typically had 6-8 students with one adult assistant in the room with me.

The Horse and His Boy

Novel Unit for Special Education

By
Christa Joy
Special Needs for Special Kids



This entire novel unit comes in 2 separate files. One is completely in color and one is completely in black and white.

This novel is Book 3 in the Narnia series.



Shasta thinks the tombs are a very scary place. What are some scary places?

Errorless version

Place the following pictures in the circle map showing some scary places.



















Place the following pictures in the circle map **ONLY IF** they are places you think might be scary.



























There are circle maps in this unit. Circle maps are a great way for students to see a big idea.

CH 6

Christa Joy, Special Needs for Special Kids The Picture (Tobii Dynavox. All Rights Reserved Worldwide. Used witl of Tobii Dynavc

Cut apart pictures and place in circle map showing facts about























The Picture Communication Symbols @1981-2019

Worldwide, Used with permission, Boardmake



Cut apart pictures and place in circle map ONLY IF they relate to deserts.

































Each circle map comes with 2 choices:

An errorless option with only correct answers

An option that has wrong answers mixed in students will need to set aside.


CH9

Some animals are fast, and some are slow. Sort the following into the correct column on the previous page.





Sort the following into the correct column on the previous page. It you are not sure, put it on the middle line.



There are sorting activities.

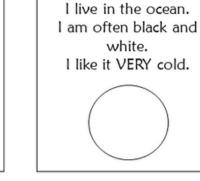
Directions on how to add color coding or a separate differentiated version is included.

Christa Joy, Special Needs for The Picture Communication Symbols © 1981–2018 b Worldwide, Used with permission. Boardmaker®

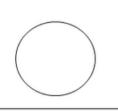
CH 2

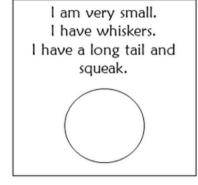
The soldiers mistake Shasta for someone else. See if you can figure out who each of the riddles below are talking about.

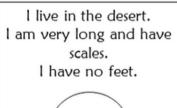
I live on a farm.
I am often black and
white.
You need me to make a
milkshake.




l am often a pet. I have whiskers. I purr when I am happy.











I live in the jungle.
I have a long tail.
I can swing from a tr Answers to riddles

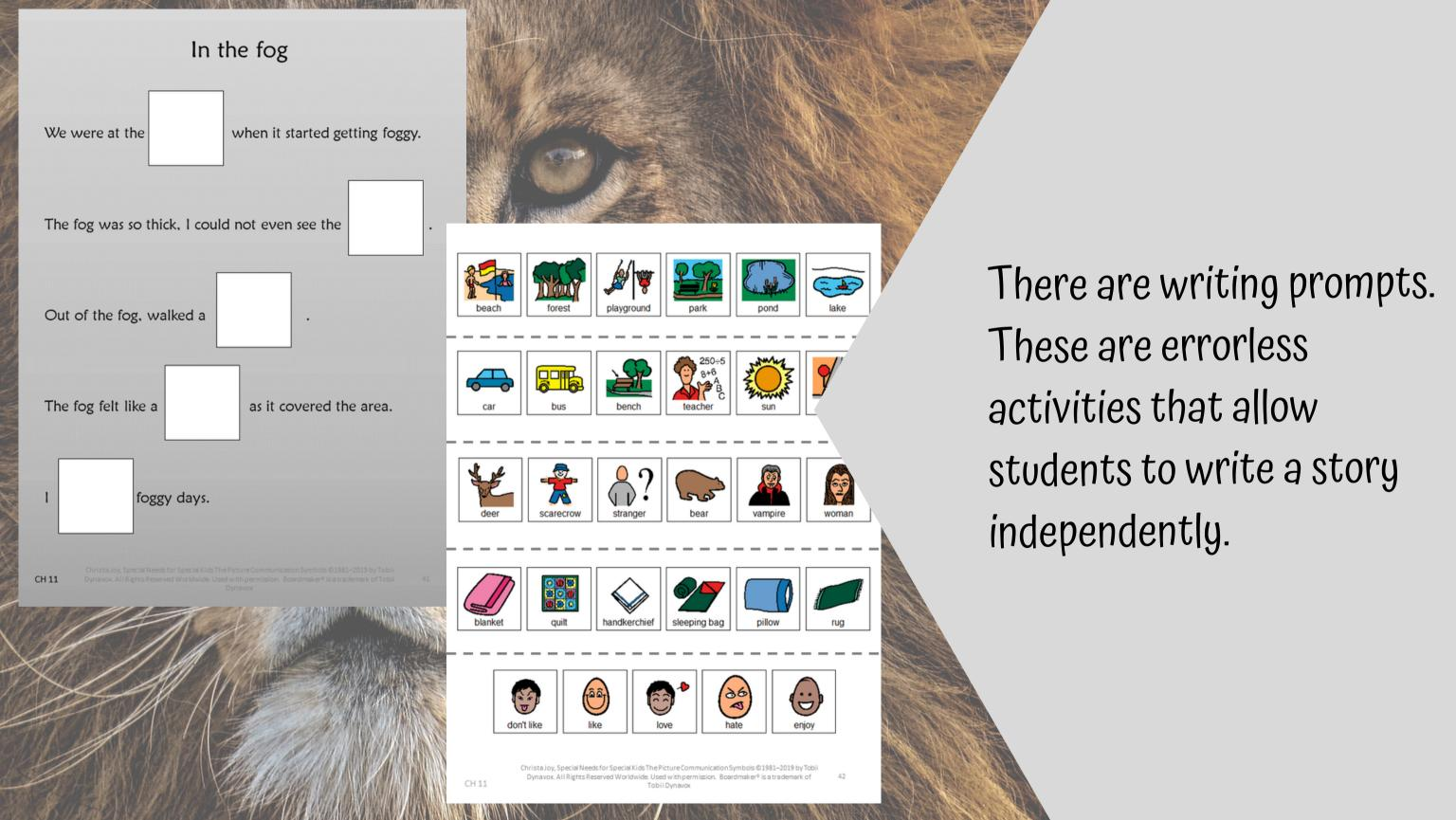



Christa Joy, Special Needs for Special Kids
The Picture Communication Symbols ©1981–2020 by Tobii Dynavox. All Rights Rese
Worldwide. Used with permission. Boardmaker® is a trademark of Tobii Dynavo





Differentiated versions with suggestions for differentiation or a differentiated version are included.





CH₁

1. What does Shasta's father do for a living?







2. Wat does the man want to buy from the fisherman?







3. What can the horse do?







4. Does Shasta know how to ride?







5. What direction do Bree and Shasta head as they escape?



CH 1





The Picture Communication Symbols @1981-2020 by Tobii Dynavox. All Rights Reserved Worldwide. Used with permission. Boardmaker® is a trademark of Tobii Dynavox





CH 7

Did Lasaraleen agree to hide from her father?







2. Where is Aravis's father?







3. How does Aravis plan to escape?







4. What happens as Lasaraleen is taking Aravis to the garden?







5. What do the girls hide behind?







This unit does come with comprehension questions. There are 5 questions for every chapter. Each question has 3 picture choices. They are in color and black and white.

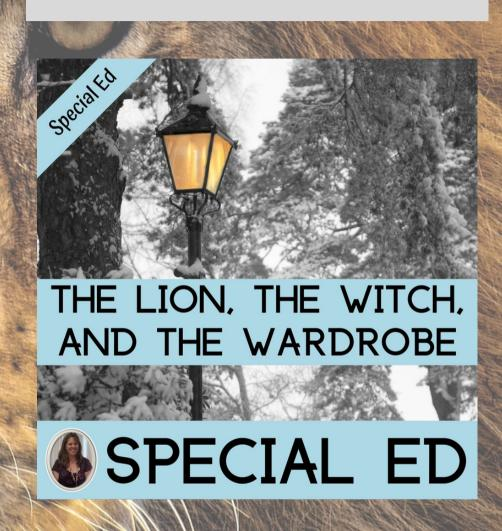
Answer key included!!

I also have The Magician's Nephew

THE MAGICIAN'S NEPHEW

SPECIAL ED

I also have The Lion, the Witch, and the Wardrobe.



I also have Prince Caspian.

PRINCE CASPIAN



SPECIAL ED