



ALSO INCLUDES GOOGLE SLIDES



This unit was created with this guy in mind. He has autism and an intellectual disability. He is a nonreader, has a very short attention span, and struggles to sit still. With some support he is able to do this unit, and enjoys the challenge. He is my tester!!

### California

## for Special Education

By
Christa Joy
Special Needs for Special Kids





### Table of Contents

Worksheet pages	Activity	
4-5	Vocabulary board	
6-11	Who am I cards	
12-26	Bingo cards	
27-30	Circle map	
31-37	Id places on a map	
38-40	Climate and geography maps	
41-43	Panning for gold simulation	
44-46	How much is it worth?	
47-50	Natural resources sorting	
51-56	Matching landmarks and people	
57-59	Writing prompt	
60-64	Close worksheets	
65-75	Assessment	
76-78	Guacamole recipe	
79-80	Terms of use	

Also included in this resource as separate files:

- Lesson plans
- Links and directions to digital activities
- PowerPoints (these are the books in the lesson plan)
- Voice recorded PowerPoint
- · Activities in black and white

Christa Joy, Special Needs for Special Kids

The Picture Communication Symbols @ 1981–2018 by Tobii Dynavox. All Rights Reserve
Worldwide. Used with permission. Boardmaker® is a trademark of Tobii Dynavox.

This unit contains 2 weeks of material in print and digital formats. I have included a detailed lesson plan to help you make the most of everything in this unit including how to add some group activities.

This unit comes in 2 separate files, one in color and one in black and white.

## California Lesson Plan

#### Preparation

- · Print out a vocabulary board for each student to use throughout unit
  - Laminate or place in page protector
- - o Print out, laminate, and bind
  - o Also available as a recorded PowerPoint and video in the directions for digital activities pdf
- · Who am I activity cards
  - o Print out a set of cards onto cardstock and laminate
  - o Make one set for each student and one for the teacher to use
- Bingo cards
  - o This unit comes with a set of Bingo cards.
  - o They are in color and BW
  - o Print on cardstock and laminate
  - o Suggestions for use included

#### Preassessment (do day 1 before starting le

- Use the end of the unit assessment know.
- · I cannot emphasize enough how i growth, this preassessment is so in

#### Teaching Tips

- 1. Color Coding: this is a really ea activity. Outline or color in an the corresponding picture symb
  - a. For more info, read more I https://specialneedsforspeci differentiation/
  - b. I also have a blog post on o https://specialneedsforspeci 3-ways-easily-and-effectivel
- 2. Make you own copies of the ac yesterday. For that reason:



### Quick Look

Day	Activ	ity
1	Book     Vocab board activity     Circle map	
2	Book     Vocab board activity     Id locations on map	
3	Book     Who am I     Climate and Geography	
4	<ul> <li>Book</li> <li>Panning for Gold simulation</li> <li>How much is this worth?</li> </ul>	

ople

The lesson plans contain:

 Overall tips for teaching students with significant needs

10 days


- A quick look at what you will do each day
- Detailed instructions on how that day's lesson should run

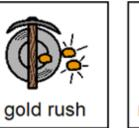
### Day 8

Activity	Notes	Materials
Read or listen to the book: California week 2 (10 minutes)	Read through the story, asking lots of questions     Continue to make connections between book and vocabulary board	Book     Vocabulary     board
Bingo (15 minutes)	<ul> <li>See separate pdf for Bingo cards and directions</li> <li>For different ways to play Bingo and use the cards go here:         https://specialneedsforspecialkids.org/2022/01/31/10-ways-to-play-bingo-in-your-special-education-classroom/     </li> </ul>	Bingo boards     markers
Matching activity review (5 minutes)	Review the matching activities completed yesterday	Matching activities yesterday
Writing prompt (10 minutes)	Complete the writing prompt on visiting California     Directions are included in the worksheet     Students can write more than one story if there are more places in California they would want to visit     Errorless activity	<ul><li>prompt</li><li>Scissors</li><li>Glue</li></ul>
Sharing (10 minutes)	Each student shares their finished story with the group using the communication method of their choice	Completed     writing prompt     Communication devices


















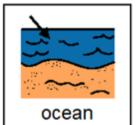


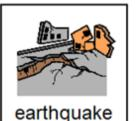




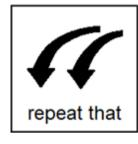





















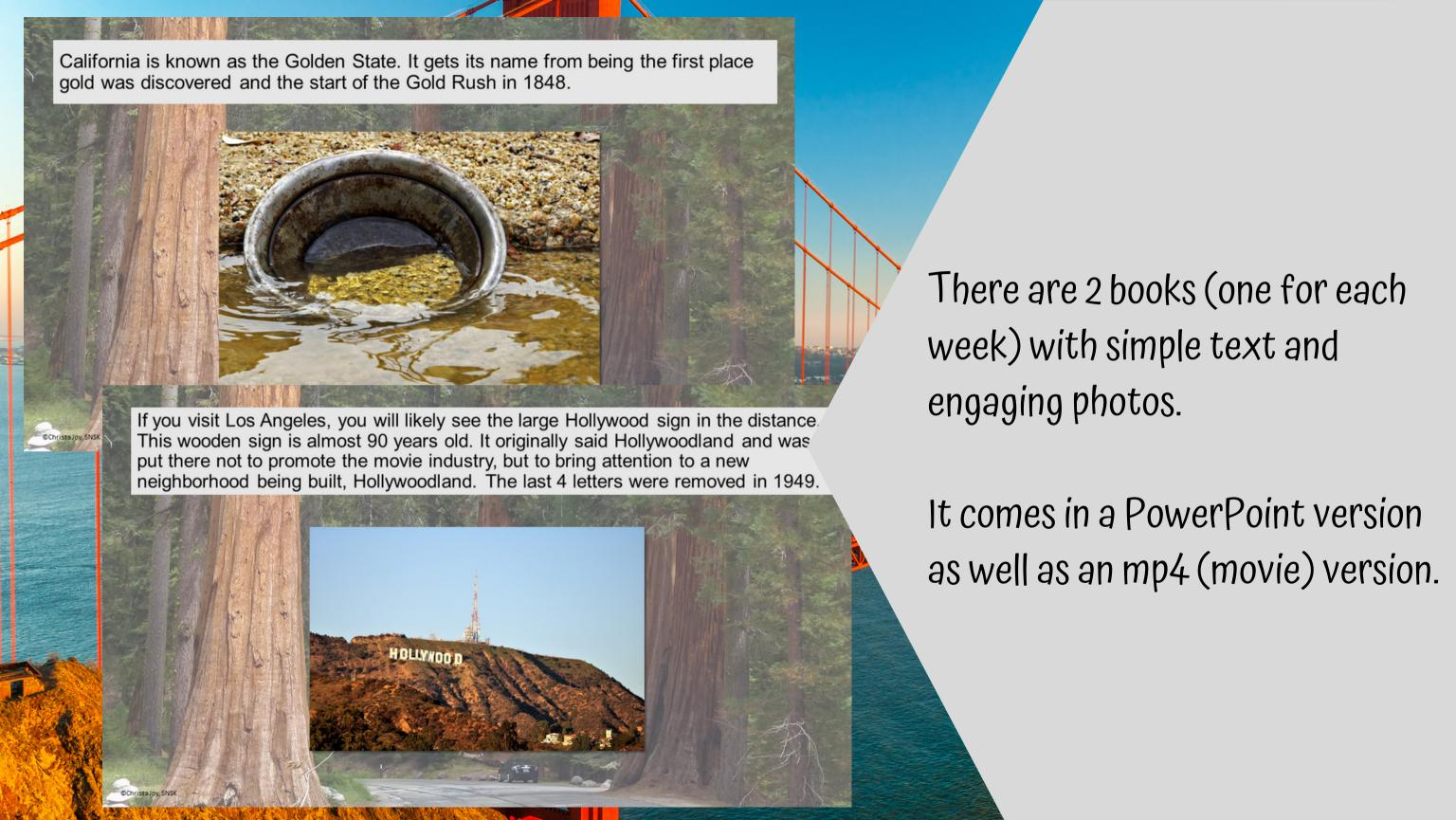
Christa Joy, Special Needs for Special Kids
The Picture Communication Symbols © 1981–2018 by Tobii Dynavox. All Rights Reserved
Worldwide. Used with permission. Boardmaker® is a trademark of Tobii Dynavox

This unit comes with a vocabulary board.

Vocabulary boards are great for ALL students to assist with participation and engagement in group discussions.

Tips on how to use in the unit!!

(There are NO vocabulary cards in this unit.)



Errorless version

Cut apart pictures and place in circle map about California.

































Cut apart pictures and place in circle map ONLY IF they relate to California.























The Picture Communication Symbols @1981-20 Worldwide, Used with permission. Boardma























There is a circle map reviewing some main facts about California.

Circle maps are a great way for students to see the concept at a glance. There are 2 versions:

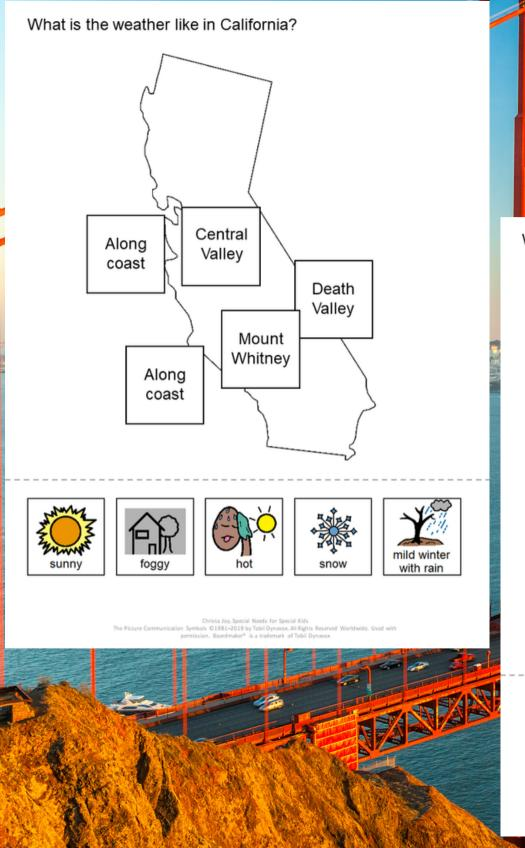
- One is errorless
- One has wrong answers mixed in students will have to set aside



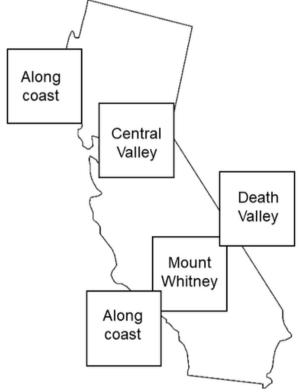
There are several maps to identify the state, surrounding states, and major cities.

Differentiated versions are included.

differentiated







Students will identify how the climate and geography change across the state.











The Picture Communication Symbols (1918)—2019 by Tobil Dynavox, All lights Reserved Worldwide, Used with permission. Boardmaker\* is a trademark of Tobil Dynavox.

## **Supplies**

- 1. 9 inch cake pan
- 2. Oatmeal (dirt)
- 3. Couscous (gold)



- Create a mixture that is 3 parts oatmeal and 1 part couscous
- Allow students to place a scoop of the mixture into their pan
- · Shake pan which will cause to fall to the bottom
- Now comes the hard part, separating the dirt from the gold



Christa Joy, Special Needs for Special Kids

# Panning for Gold



Describe your experience panning for gold. Circle your answer.

1. How difficult was it shaking the pan?





2. How difficult was is separating the gold from the dirt?





3. This is what I would buy with my gold:

4. Would you have liked to live during the time of the Gold Rush?



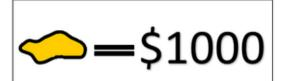


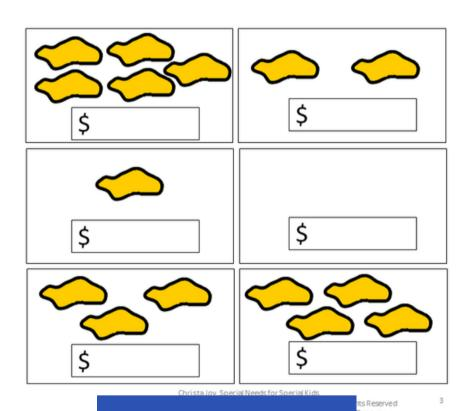
Students will complete a panning for gold simulation.



Level 2

Gold is very valuable. One ounce is worth about \$1000 and half an ounce about \$500. Look at each scenario below and determine how much money you would make if you found that much gold.






easy

Gold is very valuable. One ounce is worth about \$1000 and half an ounce about \$500. Look at each scenario below and determine how much money you would make if you found that much gold.





Students will do a gold

Level 1

rush activity, calculating


how much the gold they


gathered is worth.

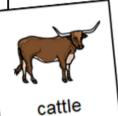
There are 2 versions.
















































Christa Joy, Special Needs for Special Kids
The Picture Communication Symbols © 1981–2018 by Tobii Dynavox. All Rights Reserved
Worldwide. Used with permission. Boardmaker® is a trademark of Tobii Dynavox

Students will sort resources that do and do not come out of this state. These are covered in the books. Suggestions for differentiation are included.

### What would you see at each landmark in California?



Match the item to each landmark on the previous page.

















What is each person from California famous for?

Richard Nixon	Jeff Gordon	
Tom Brady	Ronald Regan	
Marilyn Monroe	Tiger Woods	
Sally Ride	Clint Eastwood	

Match what each person is famous for on the previous
















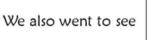


Students will complete 2 matching activities that look at landmarks and famous people.



I traveled to California, so I went to see the





I got a to remember my trip.

Visiting California made me feel

 $Christa Joy, Special \,Needs for \,Special \,Kids \,The \,Picture \,Communication \,Symbols \, @ 1981-2019 \,by \,Tobii \,Appendix \,App$ Dynavox. All Rights Reserved Worldwide. Used with permission. Boardmaker® is a trademark of Tobii

































There is a writing prompt for students to write about taking a trip to see California. This is an errorless activity.





















Christa Joy, Special Needs for Special Kids The Picture Communication Symbols @1981-2019 by Tobii Dynavox. All Rights Reserved Worldwide. Used with permission. Boardmaker® is a trademark of Tobii Dynavox

### Who am I cards

- · Give each student a set of Who am I cards
- Various options/ways to play, but the goal is to have students hold up the card you are talking about. Sometimes there can be more than one correct answer
- · Things you can do:
  - · Hold up a who am I card
  - · Show a page from the book
  - · Point to a symbol on the vocabulary board
  - · Verbally describe something about California.
- · Tell a story as though you were visiting California.
  - · What do you see?
  - What is the weather like?
  - · What plants or animals do yo
  - · Where do you live (city or co
  - · What are you eating?
  - · What sports teams are playing




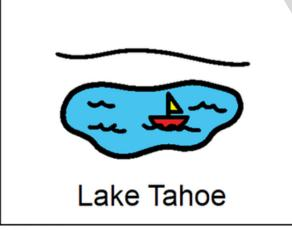
**Death Valley** 












# Group activity

There are large cards and directions for playing a "Who am I?" group activity.




## Bingo cards



- · Included are 10 Bingo cards in color and 10 Bingo cards in BW.
- · Place the cards in page protectors or laminate for long term use.
- Cut one board apart to use as calling cards.
- This is a great way to practice the new vocabulary included in this unit.
- · Cut apart a set of the vocabulary cards to use as the calling cards.
- Options:
  - · Show students the picture for them to match
  - Read the definition and see if students can find the matching picture
  - · Work as teams
  - Vary the "winning" patterns.
    - Cover all
    - · Cover corners
    - · Row across or down
    - · Cover the edges

## California











Christa Joy, Special Needs for Special Kids nication Symbols © 1981–2021 by Tobii Dynavox. All Rights Reserved dwith permission. Boardmaker® is a trademark of Tobii Dynavox




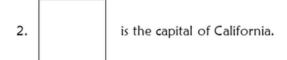
# Group activity

There are 10 color and 10 black and white Bingo cards included plus 10 different ways to use them and play Bingo. There are calling cards included. This is a great way to review vocabulary.

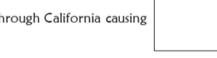
ChristaJoy, Special Needs for Special Kless The Picture Communication Symbols @ 1981–2021 by Tobil Dynavox. All Rights R Worldwide. Used with permission. Boardmaker's is trademark for Offobil Dynavox.

### California





- 3. California has the second longest
- 4. California got its nickname from the that started in 1848.
- 5. The largest fault line runs through California causing















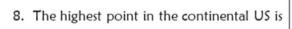


### California


6. The US gets more than half of their from California.



7. The lowest spot in the US is found in



are made here than anywhere else in the 9. More



was opened in California.











Close worksheets are a great informal assessment. This unit has one for each week. Suggestions for differentiation are included.

Answer key included.

Version 1

### 1. What is the capitol of California?







### 2. What gave California its nickname, The Golden State?







### 3. What occurs along the San Andreas Fault?







4. What is Silicon Valley know for?







### 5. What comes out of the Central Valley?















What is the capitol of California?

Sacramento

San Francisco

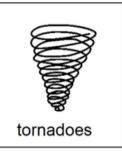
Washington, DC

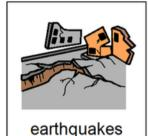
2. What gave California its nickname, The Golden State?

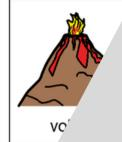
- A. Golden Gate Bridge
- B. Sun
- C. Gold rush
- 3. What occurs along the San Andreas Fault?
  - A. Tornadoes
  - B. Earthquakes
  - C. Volcano
- 4. What is Silicon Valley know for?
  - A. Nuts
  - B. Surfing
  - C. Technology
- What comes out of the Central Valley?
  - A. Cactus
  - B. Vegetables
  - C. Cotton
- Circle the natural resources we get from California.
- D. oil E. fruit B. Grapes C. Coal F. vegetables

Print onto cardstock or mount on index cards. Cut pictures apart and show student answer choices for each question.

Q 3







Q 4



ırfing

s @1981-2019 by Tobii Dynavox. A



FINALLY the assessment!! There are 3 versions.

- 10 questions with 3 picture choices for each question
- cut out the answer choices and glue them on index cards
- traditional multiple choice

Answer key included.

### Guacamole




#### Preparation

- Print out ingredient labels and affix to ingredients prior to lesson
  - Depending on the learning level of your students you can either pre-measure the ingredients so they are just dumping in what is in the containers, or
  - Allow your students to measure out the correct amount (good for older students especially)
- Review and address any food allergies
- Depending on learning style of your students, either print a class copy of the recipe directions or make a copy for each student
  - For students that are visually overwhelmed, cut apart the recipe and mount each step on a separate index card

#### Directions

- As a class make guacamole following the directions

Christa Joy. Special Needs for Special Kids
The Picture Communication Symbols @1981–2022 by Tobii Dynavox. All Rights Reserved



# Group activity

## Assembly Directions



Mash 2 avocados in a bowl







2. Add 1 glove of mashed garlic







3. Mix in 2 tablespoons of lime juice







4. Mix in salt and pepper







5. Serve with tortilla chips

Included is a simple picture recipe for guacamole. This will wrap up this 2 week unit.

Christa Joy. Special Needs for Special Kids
The Picture Communication Symbols ©1981–2022 by Tobii Dynavox. All Rights Reserved
Worldwide. Used with permission. Boardmaker® is a trademark of Tobii Dynavox.



This unit also includes digital versions of the activities.

Students can watch a movie book version of the book rather than printing it out.

# Great for review

1. What is the capitol of California?







2. What gave California its nickname, The Golden State?







3. What occurs along the San Andreas Fault?







4. What is Silicon Valley know for?








5. What comes out of the Central Valley?








Circle the correct answer.







Each activity is set up so students can click and drag answers. No typing is required.

Christa Joy, Special Needs for Special Kids
The Picture Communication Symbols ©1981–2019 by Tobii Dynavox. All Rights Reserved
Worldwide. Used with permission. Boardmaker® is a trademark of Tobii Dynavox.

# Perfect for every learning level





Sort pictures into correct column depending on if it is a resource that comes from California or not. If you are not sure or think it could be both, place it on the middle line.































Christa Joy, Special Needs for Special K

The Picture Communication Symbols @1981–2019 by Tobii Dynavox. All Rights Reserved Worldwide. Used with permission. Boardmaker® is a trademark of Tobii Dynavox The second set of slides uses color for differentiation and extra support for students who may need it. Mix and match slides from both sets to make the perfect set for each student.

This resource comes in a zipped folder. You will need to unzip the folder to access all the contents which include: 10 days of lesson plans California activities in color California activities in black and white Voice-recorded PowerPoint show California books (PowerPoints) to use with activities Links and directions to digital activities

Starting in August 2023, I am starting on a project to create a 2-week unit for each state. am doing these in order of popularity. If you would like me to do a unit on your state, send me an email at specialneedsforspecialkids@gmail.com. I will add it to the list. do plan to complete all the states at a rate of 1 per week.