## RIDING FREEDO



specialtd

Special Needs for Special Kids

#### chapter questions

#### 24 activities



These novel units are something I created and started using in my classroom. I had students with significant challenges and most were non-readers. They were the best thing I ever did, and my students LOVED them.



#### Table of Contents

Worksheet pages	Activity	Chapter
5	Suggestions for use	
6	Story board	
7	Title and Author	
8-9	Sort things in a kitchen or stable	1
10-12	Horse circle map	1
13	What is an orphan?	1
14-15	Not Fair writing prompt	2
16-17	Sort jobs in the kitchen or in the stable	2
18-19	Saying goodbye	3
20-21	Secrets ok to keep	3
22-23	Transportation then and now	4
24	Best place to hide	4
25-26	Things you are willing to practice	5
27-29	Perseverance	5
30	What is revenge?	6
31-32	Things that are and are not accidents	6
33	Trace the route Charlotte traveled	7
34-36	Being brave	7



#### Table of Contents

Worksheet pages	Activity	Cł
37	19 <sup>th</sup> Amendment	
38	What does disappointment look like?	
39-40	Safe and dangerous places in a storm	
41-42	My wish	
43-45	Fruit that grows on trees	
46	Difficult decisions	
47	Doing the right thing	
48-50	What is a hero?	
51-53	Some other novel units (even more in my store)	
54-55	Terms of Use	

This novel unit has 24 different activities. There are one or more activities for each chapter. These activities are NOT comprehension-based. So, even if your students do not pay attention, they can still complete the activity.

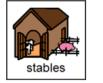
Christa Joy, Special Needs for Special Kids he Picture Communication Symbols © 1981–2019 by Tobii Dynavox. All Rights Reserved Worldwide. Used with permission. Boardmaker® is a trademark of Tobii Dynavox



Christa Joy, Special Needsfor Special Kids The Picture Communication Symbols ©1981–2019 by Tobii Dynavox. All Rights Reserved Worldwide. Used with permission. Boardmaker® is a trademark of Tobii Dynavox Charlotte worked in the kitchen and in the stables. What jobs do you think she would do in each location?

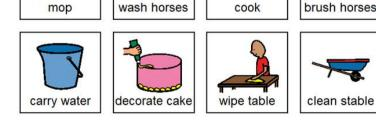


CH 2



Christa Joy, Special Needs for Special Kids The Picture Communication Symbols © 1981–2018 by Tobii Dynavox. All Rights Reserved Worldwide. Used with permission. Boardmaker® is a trademark of Tobii Dynavox





rake

set table

Sort the following items into where you think Charlotte would do that job. If you are not sure, or think it could be both, put it

feed horses

clean saddle

wash dishe

hang bridles

on the middle line.

8888 14444

ad dishwash

NO

CH 2

Christa Joy, Special Needs for Special Kids The Picture Communication Symbols @1981–2018 by Tobii Dynavox. All Rights Reserved Worldwide. Used with permission. Boardmaker® is a trademark of Tobii Dynavox

Here students will sort jobs a person might do in each location.

For example, Charlotte loves working in the stables, but she is forced to work in the kitchen while living in the orphanage.

#### Suggestions for Use

- I made this unit to go along with the book, *Riding Freedom* by Pam Munoz Ryan.
- The thought is that you would be reading it aloud to your class at a rate of about 1 chapter per day.
- Be sure to give each student their own copy of the story board (pg. 6) to use while reading and discussing the story.
- Benefits of reading out loud, even to classes made up of severely affected students:
  - Teaches students to sit quietly even when there isn't something for them to do. This is such an important life skill. We all have to spend time sitting and listening to someone we are not that interested in at some point.
  - Parents will LOVE you. Not only will they be excited their child is being exposed to age appropriate material, but you are teaching them how to sit quietly, which will hopefully transfer to home as well.
  - Even with your lowest level learners, you will have 1 or 2 that will truly enjoy the story.
- It can be a calming experience to sit and listen to the teacher read in a methodical way. For students who need more structure, place the number of post-it notes in front of him/her that corresponds to the number of pages you intend to read. Remove a post-it as you finish each page. The visual will help lessen their anxiety.
- You will find activity for most chapters. You will still have plenty to choose from and find those that fit best with your students.
- Differentiation:
  - For any activity, you can quickly differentiate for your lower level learners by using a color coding technique.
  - If sorting, outline each sorting category a certain color and then outline the corresponding pictures the same color.
  - Becomes a matching task.
- There are comprehension questions to accompany this unit. There are 5 questions for every chapter with 3 picture answer choices. You will find these (in color and BW) in a separate file.

Christa Joy, Special Needs for Special Kids The Picture Communication Symbols ©1981–2019 by Tobii Dynavox. All Rights Reserved Worldwide. Used with permission. Boardmaker® is a trademark of Tobii Dynavox

5

Suggestions on how I found this activity worked best in my classroom are provided. I typically had 6-8 students with one adult assistant in the room with me.

Color version

#### **Riding Freedom** Novel Unit for Special Education

#### By Christa Joy Special Needs for Special Kids



Christa Joy, Special Needs for Special Kids The Picture Communication Symbols © 1981–2019 by Tobii Dynavox. All Rights Reserved Worldwide. Used with permission. Boardmaker® is a trademark of Tobii Dynavox This entire novel unit comes in 2 separate files. One is completely in color and one is completely in black and white.

Story Board : to use while reading and for class discussions. Laminate and make 1 copy for each student.

Vern

horse

hide

bridae

stav

Mr. Millshark

racing

best

perseverance

famous

mud

land

Mrs. Boyle

kitchen

hungry

stormy

00





stables

stagecoach

blind
































Vocabulary boards are great for ALL students to assist with participation and engagement in group discussions.


Tips on how to use in the unit!!

This unit comes with a vocabulary board.

Complete the circle map with things you know about horses.

Errorless version

Cut out and place in the circle map on the previous page about horses.



Cut out and place in the circle map on previous page ONLY IF you think they are facts about horses.



way for students to see a big idea.

Christa Joy, Special Needs f The Picture Communication Symbols © 1981–2019 Worldwide. Used with permission. Boardmake



CH1


## There are circle maps in this unit. Circle maps are a great

Charlotte was a hero to many including women who would later have the right to vote. What does being a hero look like?

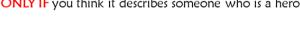
Frrorless version

Place the pictures in the circle map on previous page showing what a hero looks like.





Place the pictures in the circle map on previous page ONLY IF you think it describes someone who is a hero.



Christa Joy, Special Needs for Special Kids The Picture Communication Symbols © 1981–2019 by Tobii Dynavox. Al Worldwide, Used with permission, Boardmaker® is a trademark of


save others

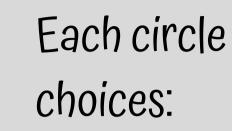
care for others



CH 10







correct answers

will need to set aside.

#### Each circle map comes with 2

## An errorless option with only

### An option that has wrong answers mixed in students

What are some things Charlotte might find in the kitchen or find in the stables.







Sort the following items into where you would typically find them. If you are not sure, or think it could be both, put it on the middle line.

mixer	rake	bucket	pot holder
hay	tractor	dishes	wagon
oven	pot	grain	saddle
toaster	chef	microwave	farmer

Christa Joy, Special Needs for Special Kids The Picture Communication Symbols ©1981-2018 by Tobii Dynavox. A Worldwide. Used with permission. Boardmaker® is a trademark of



CH 1

Christa Joy, Special Needs for Special Kids The Picture Communication Symbols @1981-2018 by Tobii Dynavox. All Rights Reserved Worldwide, Used with permission. Boardmaker® is a trademark of Tobii Dynavox

coding or a separate differentiated version is included.

#### There are sorting activities.

# Directions on how to add color

#### What does it mean to be an orphan?

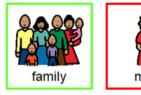
Someone who is an orphan does not have a

Someone who is an orphan does not have a

Someone who is an orphan has parents who have

Someone who is an orphan may live with

Someone who is an orphan may live in an



CH 1





orphanage

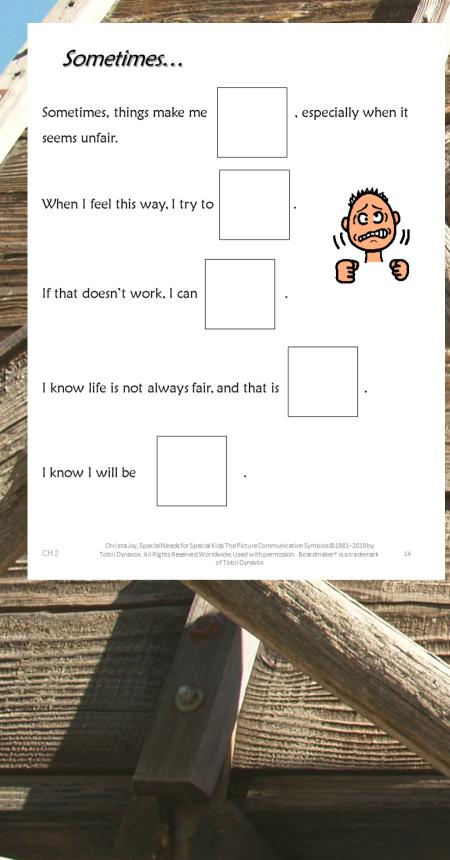
13



#### There are matching activities.

coding or a separate differentiated version is included.

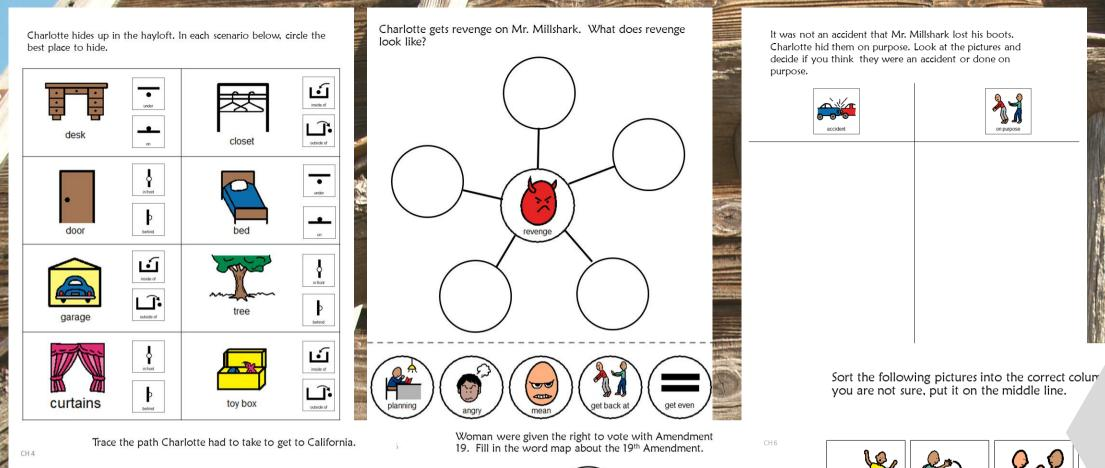
# Directions on how to add color

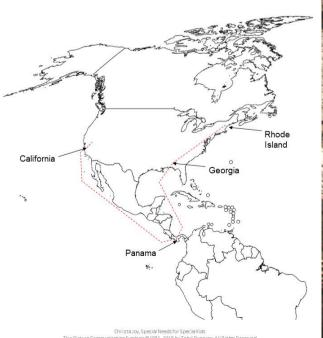




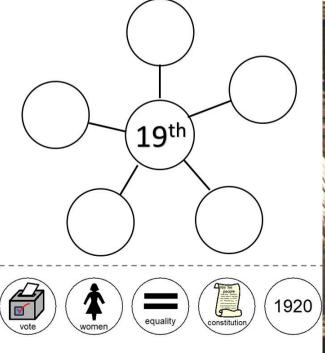
These are errorless activities that allow students to write a story independently.

# There are writing prompts.





Christa Joy, Special Needs for Special Kids Picture Communication Symbols ©1981–2018 by Tobil Dynavox. All Rights Rese Worldwide. Used with permission. Boardmaker® is a trademark of Tobil Dynavo



Sept.)

tate of

Christa Joy, Special Needs for Special Kids iration Symbols @1981-2019 by Tobii Dynayox All Rights Resp

missed push someone pinch break it



drop someting

KL. knoc.

miss bus



#### Because there are so many activities, you can choose the ones that fit your students the best.

1. Where did Charlotte grow up?



2. Where was the one place Charlotte was happy?





CH1

3. What did the kids race in the pasture?





4. Did Charlotte win the race?



CH1



**#** tractor

- 5. What was wrong with Freedom after the race?



Christa Joy, Special Needs for Special Kids he Picture Communication Symbols © 1981–2020 by Tobii Dynavox. All Rights Reserved or I dwide. Used with permission. Boardmaker® is a trademark of Tobii Dynavi





CH 3

1. What did Charlotte give to Hayward?





2. Who is going to help Charlotte run away?



3. What did Charlotte do to her hair?





Mrs. Boyle

nurse

4. What did Charlotte dress like?







5. What did Charlotte leave in the stream?





Christa Joy, Special Needs for Special Kids The Picture Communication Symbols © 1981–2020 by Tobii Dynavox. All Rights Reserved Worldwide Used with permission, Boardmaker® is a trademark of Tohii Dupa

This unit does come with comprehension questions. There are 5 questions for every 2 chapters. Each question has 3 picture choices. They are in color and black and white.

