READING IN CLASS





This unit was created with this guy in mind. He has autism and an intellectual disability. He is a nonreader, and struggles to pay attention. With some support he is able to do this unit, and enjoys the challenge. He is my tester!!

Reading in Class Social Story & Activities

Color version

By Christa Joy Special Needs for Special Kids



Christa Joy, Special Needs for Special Kids





Table of Contents

Worksheet pages	Activity
4-11	Reading in Class booklet
12-15	Listening circle map
16-17	Asking for a break
18-21	Power Cards
22-23	Terms of Use

In a separate file you will find:

- · PowerPoint version of social story (editable)
- · Activities in black and white

9D

You can also download this social story as a google slide presentation. You will be prompted to make a copy. This is **editable** in case you need to adjust to the needs of your students. <u>CLICK HERE</u>

Christa Joy, Special Needs for Special Kids

This unit has a story and activities. The activities come in 2 separate files, one in color and one in black and white. Sometimes the teacher will read to the whole class.



I need to do my best to listen and follow along.



with simple text and engaging photos.

©ChristaJoy, SNSK

There is a 16-page book

Whenever we are reading in class, there are some things to remember.





Page 5

4. I will take turns if we

Christa Joy, SNSK

are reading out loud.



1. I need to do my best to sit still so I don't distract others.



Page 9

Page 6

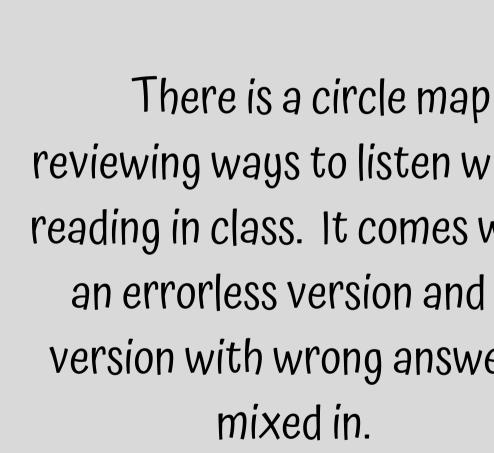
5. I will ask for a break if I need one.



Page	10

©Christa Joy, SNSK

There is a 15 page booklet using picture symbols that review the main concepts in the social story and can go home with the student.

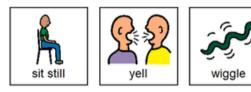


Cut out and place in the circle map on the previous page on how you could be a good listener while reading in class.

Errorless version

look at sit still quiet follow along take turns person reading ask for break hands still leave quietly ask questions listen to others

Cut out and place in the circle map on previous page ONLY IF you think they are important when reading in class.



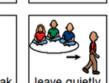
ChristaJo The Picture Communication Sym Worldwide. Used with permis

When reading in class...











noisy

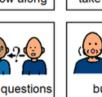
55	
wiggle	

quiet








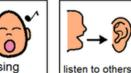
































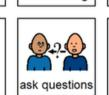


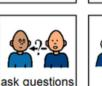






















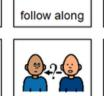












































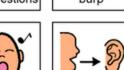
















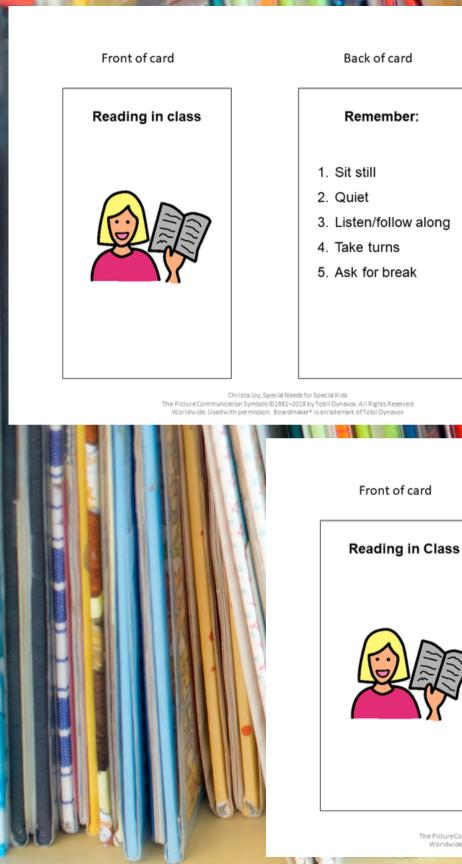




reviewing ways to listen when reading in class. It comes with an errorless version and a version with wrong answers mixed in.



There is a sequencing activity on how to ask for a break. It comes with a differentiated version.



Back of card Remember: h sit still Ç quiet }→9 listen take turns

Ŵ ask for break

Christa Joy, Special Needs for Special Kids icture Communication Symbols @1981-2018 by Tobii Dynavox. All Rights Reserved Worldwide, Used with permission, Boardmaker® is a trademark of Tobii Dynavor

There is a power card with versions and 2 sizes.

reminders for what to do when reading in class. They come in 2

The activities that accompany this social story provide:

- 1. A structured way for you to review this skill.
- 2. A way to informally assess if students are comprehending the material.
- 3. Engages the student by providing different ways to review the same material.

