



Color version

Valentine's Day Day Unit

By Christa Joy Special Needs for Special Kids



The Picture Communication Symbols @1981–2019 by Tobii Dynavox. All Rights Reserved
Worldwide. Used with permission. Boardmaker® is a trademark of Tobii Dynavox





Pages	Activity
4-5	Vocabulary board
6-18	Valentine's Day spelling book
19-22	Valentine's Day Patterns
23-29	Valentine addition and subtraction p
30-35	Valentine's word problems
36-48	Where is the Heart?
49-51	Kissing Sorting activity
52-66	Valentine's Day Bingo
67-68	Terms of Use

Also included in this resource as separate files:

- · Links and directions to digital activities
- 3 PowerPoints (these are the books in the lesson plans)
- · Activities in black and white

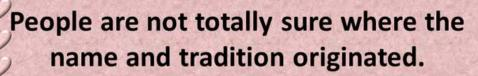
This unit has over 60 pages plus 32 google slides. There is material covering math, ELA, social studies, and social skills.

This unit comes in 2 separate files, one in color and one in black and white.

Christa Joy, Special Needs for Special Kids

The Picture Communication Symbols @1981–2019 by Tobii Dynavox. All Rights Reserve
Worldwide. Used with permission. Boardmaker* is a trademark of Tobii Dynavox.





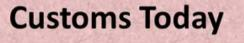
 Legend says that St. Valentine left a farewell note for the jailer's daughter, who had become his friend, and signed it "From Your Valentine".

He died on February 14, 269
 A.D.



There is a book about the history and common customs of Valentine's Day.

It comes in a PowerPoint version as well as a movie version you can use in google slides.



Today, people often send each cards to show them how much they care.



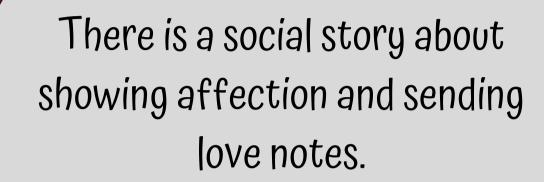
OChristalov, SNSK





Writing love notes is a way people show they like each other.

@Christa Joy, SNS



It comes in a PowerPoint version as well as a movie version you can use in google slides.





It is ok to send a love note to my grandmother.

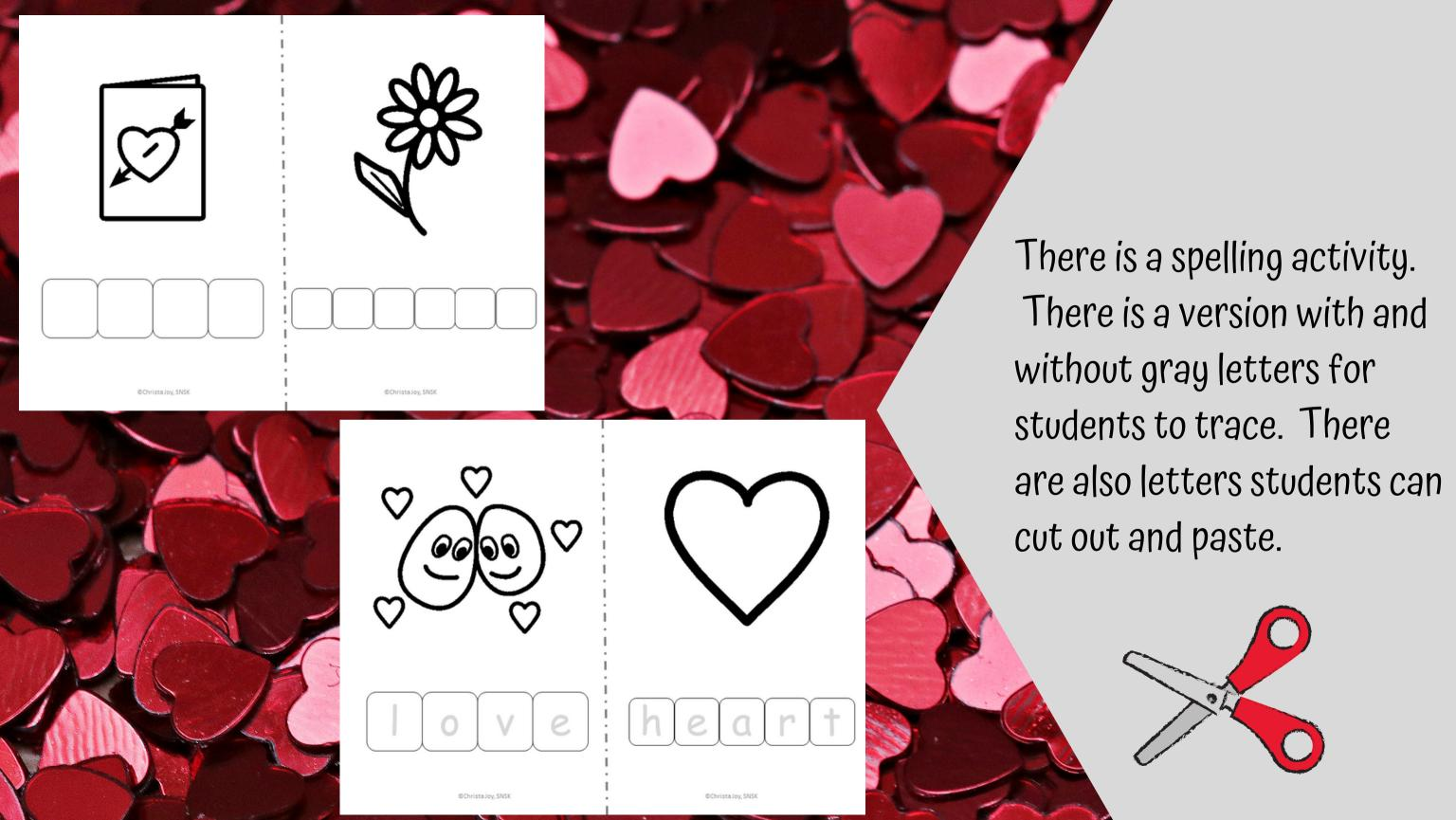
@Chaleta Inv. SNSV

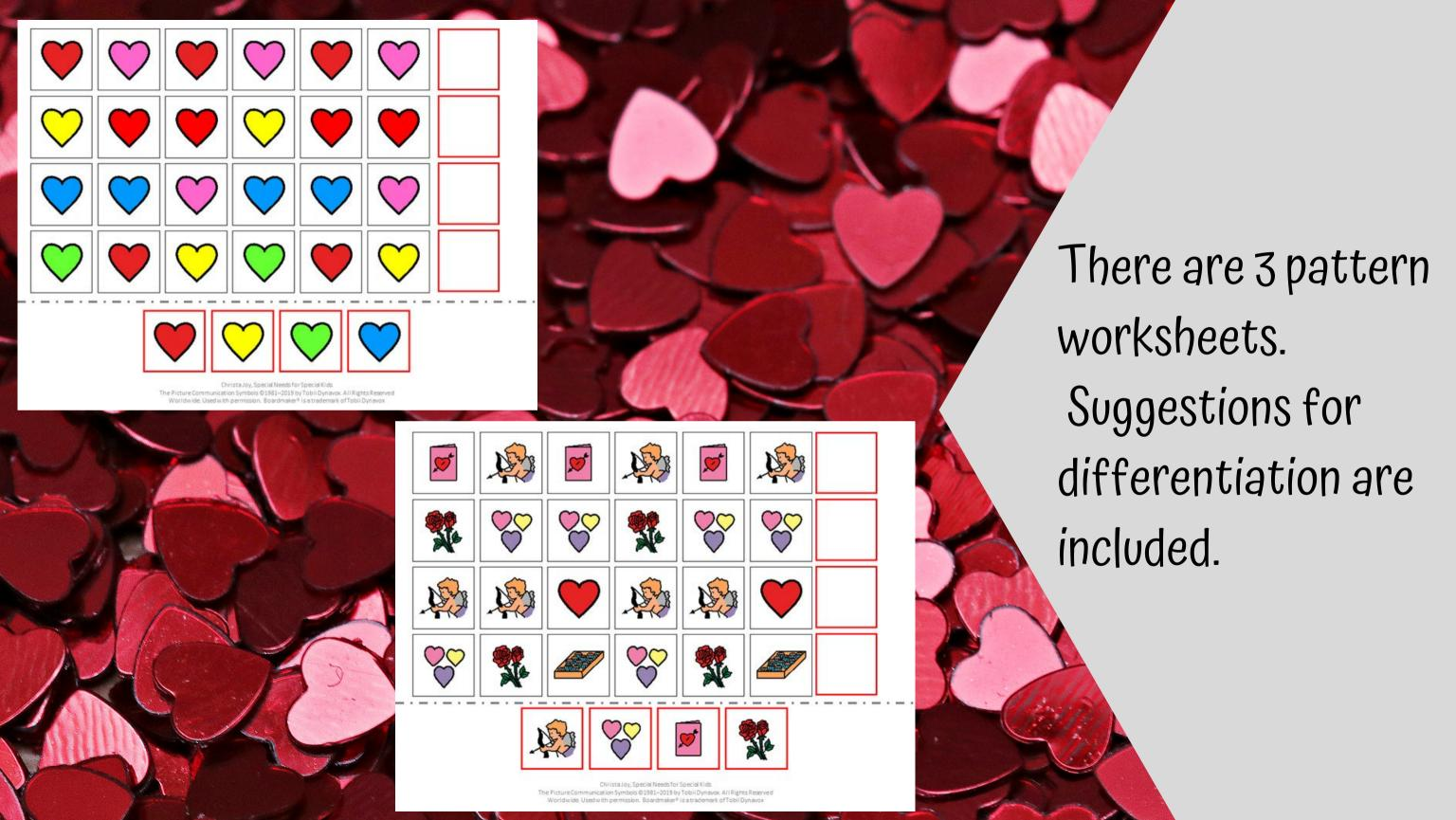


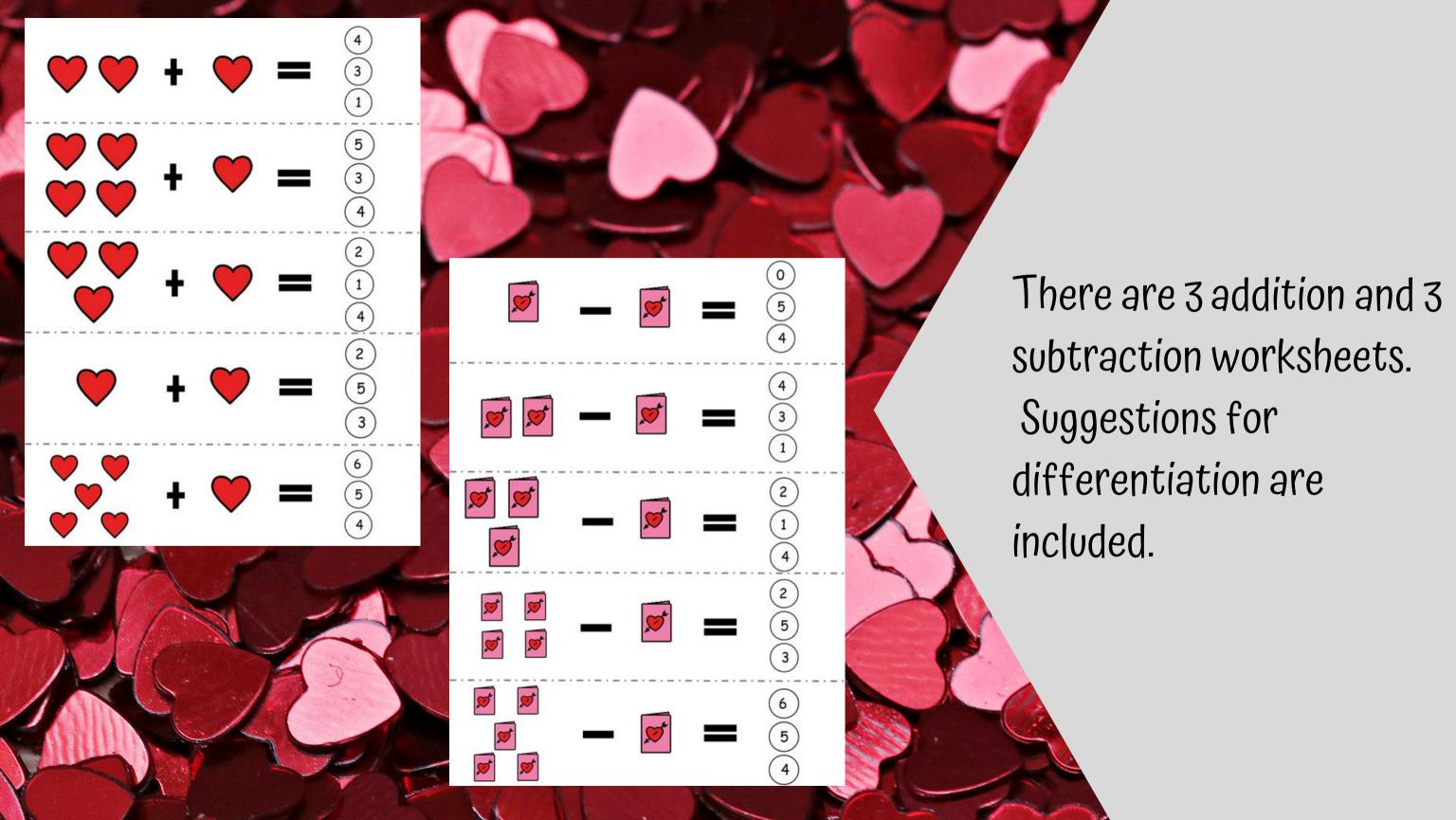
This unit comes with a storyboard.

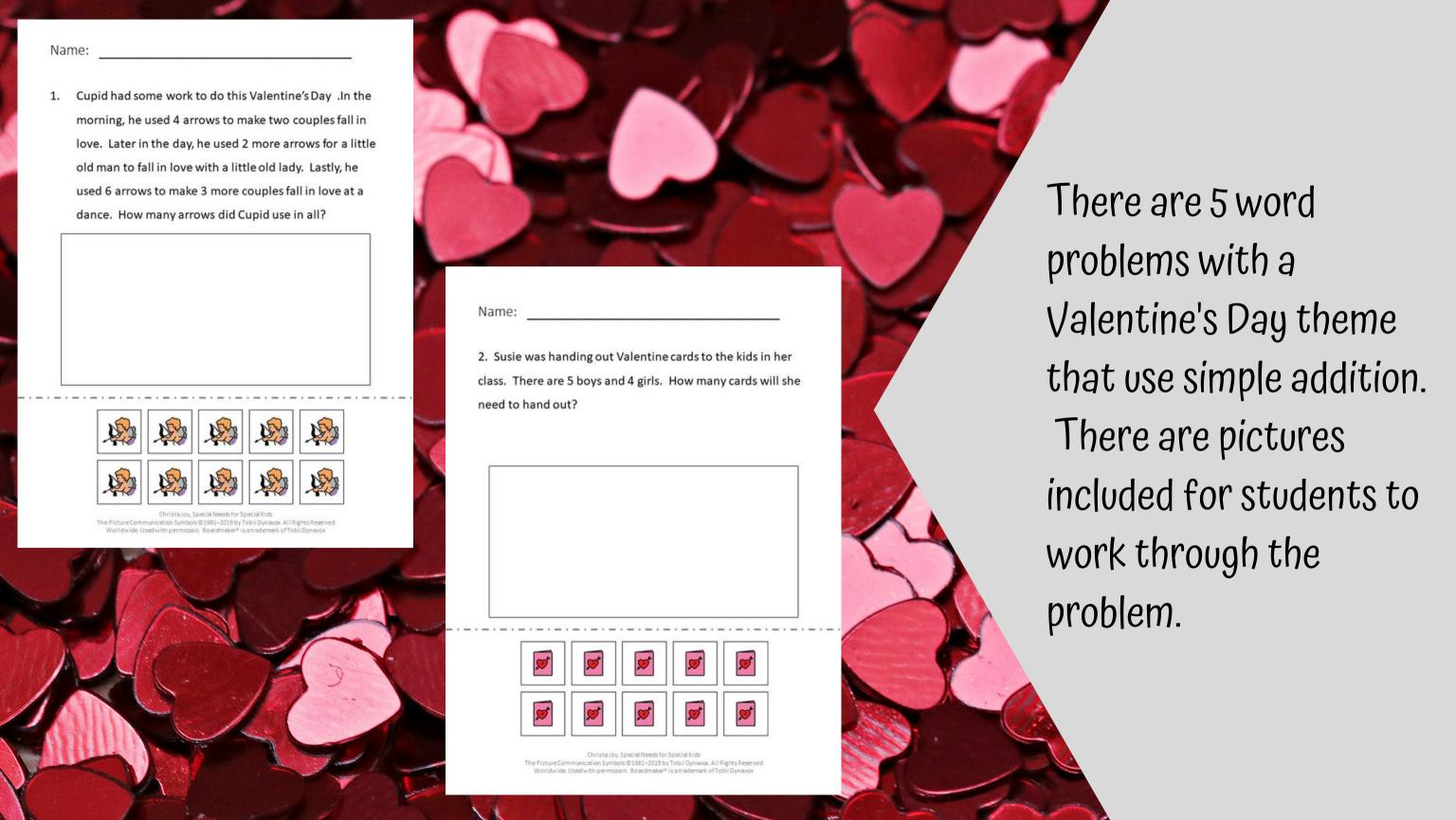
Storyboards are great for ALL students to assist with participation and engagement in group discussions.

Tips on how to use in the unit!!











Bingo cards



- · Included are 10 Bingo cards in color and 10 Bingo cards in BW.
- · Place the cards in page protectors or laminate for long term use.
- · This is a great way to practice the new vocabulary included in this unit.
- · Set of calling cards is included.
- · Options:
 - · Show students the picture for them to match
 - Read the definition and see if students can find the matching picture
 - · Work as teams
 - · Vary the "winning" patterns.
 - · Cover all
 - Cover corners
 - · Row across or down
 - · Cover the edges
 - · Vary the ways to mark the card
 - · Place in page protector or laminate and use dry erase markers
 - Stickers
 - Post-it notes
 - Dot markers
- To download a quick list of 10 ways



