

Table of Contents

Worksheet pages	Title	Chapter
5-6	Suggestions for use	
7	Story board	
8	Title and Author	
9-23	Meet the Greasers	1
24-26	Who am I?	1
27-28	It is a crime or not	2
29-30	I Like You	2
31-36	Greasers vs Socs	3
37-39	Answering why questions (comprehension)	4
40-42	Answering why questions (alternate set)	4
43-44	Calling 911	4
45-47	Emotions	5
48-49	Hiding in the church	5
50-51	Fire Drill Sequencing	6
52-53	Safe/Unsafe sorting	6
54-55	Descriptions/Adjectives	6
56-57	Describe Yourself	6
58-59	Breakfast/Dinner foods	7

Christa Joy, Special Needs for Special Kids
The Picture Communication Symbols ©1981–2020 by Tobii Dynavox. All Rights Reserved
Worldwide. Used with permission. Boardmaker® is a trademark of Tobii Dynavox



Worksheet pages	Title	Chapter
60-61	Something in common	7
62-63	Hospital/Restaurant/Amusement Park	8
64-66	Johnny's family	8
67-98	Your family	
69-71	Rumble	
72-73	Instead of fighting you can	7
74-75	Gun Safety	
76-78	Signs of a concussion	
79-82	Coping Social Story	1.
83-84	How do you cope?	11
85-86	Resolutions	12
87-88	What it feels like to be an outsider	12
89-91	Main characters	extra
92-94	Characters that die	extra
95-96	Other Novel Units to Check Out	
97-98	Terms of Use	
Separate file	Smoking is Bad for You social story	extra

This novel unit has 30 different activities. These activities are NOT comprehension-based. So, even if your students do struggle with comprehension, they can still complete the activity.

The Socs




Decide if you will use pictures or words to complete the collage describing each of the major social cliques in this book.


































For example, students will make a collage of what each gang is about using pictures.
This will make a great review sheet through out the unit.

Christa Joy, Special Needs for Special Kids
The Picture Communication Symbols ©1981–2020 by Tobii Dynavox. All Rights Reservec
Worldwide. Used with permission. Boardmaker® is a trademark of Tobii Dynavox

Ponyboy



Sodapop



- Decide if you are going to use words or pictures depending the level of your students.
- Have students cut apart the pictures/words and place below the person's picture to create a collage of characteristics.

Ponyboy















Christa Joy, Special Ne

The Picture Communication Symbols © 1981-

Worldwide. Used with permission. Board





s © 1981–2020 by Tobii Dynavox, All Rights Reserved

The same format is done for each of the main characters.

Also comes with words to use in place of pictures.

Sodapop



















Suggestions for Use


- I made this unit to go along with the book, *The Outsiders* by S.E. Hinton.
- The thought is that you would be reading it aloud to your class at a rate of about ½-1 chapter per day.
- Be sure to give each student their own copy of the story board (pg. 7-8) to use while reading and discussing the story.
- Benefits of reading out loud, even to classes made up of severely affected students:
 - Teaches students to sit quietly even when there isn't something for them to do. This is such an important life skill. We all have to spend time sitting and listening to someone we are not that interested in at some point.
 - Parents will LOVE you. Not only will they be excited their child is being exposed to age appropriate material, but you are teaching them how to sit quietly, which will hopefully transfer to home as well.
 - Even with your lowest level learners, you will have 1 or 2 that will truly enjoy the story.
 - It can be a calming experience to sit and listen to the teacher read in a methodical way.

Suggestions on how I found this activity worked best in my classroom are provided. I typically had 6-8 students with one adult assistant in the room with me.

The Outsiders Novel Unit for Special Education

By
Christa Joy
Special Needs for Special Kids

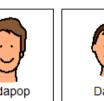





This entire novel unit comes in 2 separate files. One is completely in color and one is completely in black and white.













Story Board discussions.

g and for class copy for each

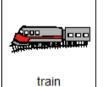


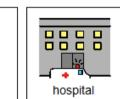


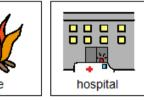














This unit comes with a vocabulary board.

Vocabulary boards are great for ALL students to assist with participation and engagement in group discussions.

Tips on how to use in the unit!!





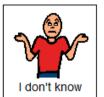











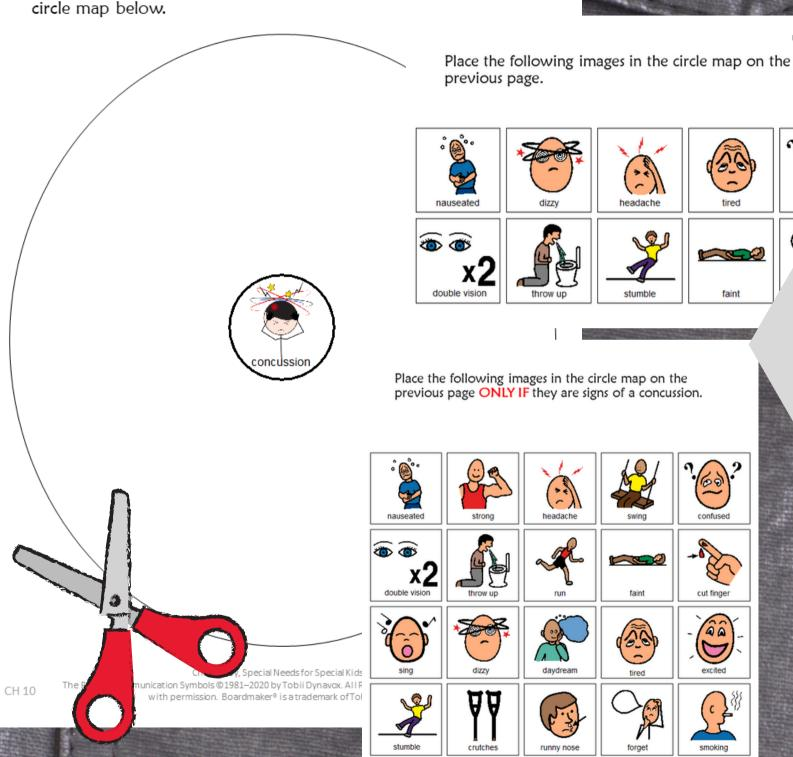








Ponyboy had a concussion he got when he was kicked in the head during the rumble. Place the signs of a concussion in the circle map below.



There are circle maps in this unit. Circle maps are a great way for students to see the big idea.

Each circle map comes with 2 choices:

- An errorless option with only correct answers
- An option that has wrong answers mixed in students will need to set aside.

Johnny and Ponyboy are hiding in the church. Sort the activities on the following page into whether they would be good things to do or bad things to do while hiding.





Sort into the correct column on the previous page. Use color coding (see page 6) if needed for differentiation.

































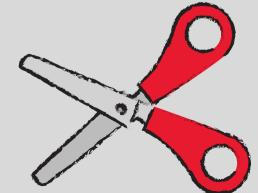




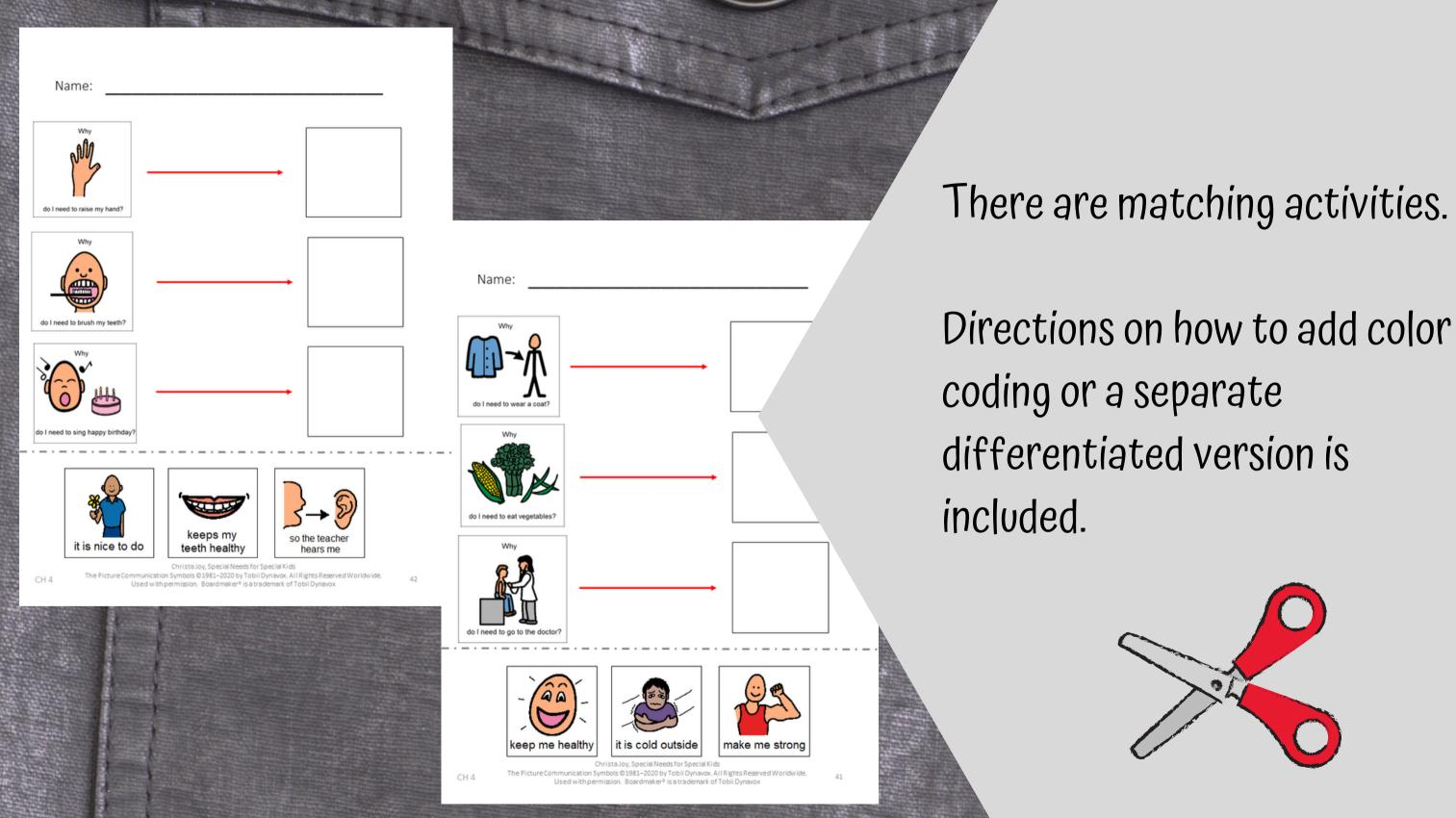


There are sorting activities.

Directions on how to add color coding or a separate differentiated version is included.



Christa Joy. Special Needs: The Picture Communication Symbols @1981-2020 by To Used with permission. Boardmaker® is a



In this chapter, Ponyboy realizes that the Greasers and the Socs are not all that different. Complete the collage below to show what they have in common.

The Greasers & the Socs





Place the pictures in the box on the previous page to show how alike these two groups really are.































Johnny was trying to save Ponyboy from drowning and ended up stabbing one of the Socs. After that, someone should have called 911. Read or listen to the teacher read the following. Color the box in RED if you think you should call 911.



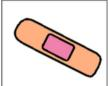












need a bandaid

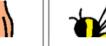
The author uses some really good descriptions when tal'

about characters in this book. Look at the descriptions

and decide who it is likely describing from this chapter.

He had that lost puppy dog look.









Draw a line from the adjective on the left to the noun on the right it best describes.









































He growled as we flew along the dirt road.





5. He was sensitive and that wasn't good if you were a





Because there are so many activities, you can choose the ones that fit your students the best.

CH 3

1. Who was more emotional the Greasers or the Socs?







2. What does Sodapop love?







3. Does Ponyboy think Darry (his brother) likes him?







4. After the girls left, what did Ponyboy and Johnny do in the empty lot?







5. Why did Ponyboy run away?







Christa Joy, Special Needs for Special Kids
The Picture Communication Symbols © 1981–2020 by Tobii Dynavox. All Rights Reserved
Worldwide. Used with permission. Boardmaker® is a trademark of Tobii Dynavox



What was everyone getting ready for?







2. Who showed up from the hospital?







3. Who won the rumble?







4. Where did Ponyboy and Two-Bit go after the rumble?







5. What happened to Johnny?



CH9





This unit does come with comprehension questions. There are 5 questions for every chapter. Each question has 3 picture choices. They are in color and black and white.

Answer key included!!