



SOCIAL STORY + ACTIVITIES

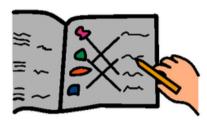




Taking a Test

Social Stories & Activities

By
Christa Joy
Special Needs for Special Kids



Christa Joy, Special Needs for Special Kio




Table of Contents

Worksheet pages	Title
4-13	Social Story booklet
14-16	Sorting Activity
17-20	Power cards
21-22	Terms of Use

In a separate file you will find:

- PowerPoint version of social story (editable)
- · Activities in black and white

You can also download this social story as a google slide presentation. You will be prompted to make a copy. This is **editable** in case you need to adjust to the needs of your students. **CLICK HERE**

Christa Joy Special Needs for Special Ki

This unit has a story and activities. The activities come in 2 separate files, one in color and one in black and white.

There are usually other students trying to take the same test. So, I need to be quiet so everyone can concentrate and do their best.



Looking at what other people are putting on their tests, is called cheating.



Christa Joy, Special Needs for Special Kid

There is an 26 page social story that has simple text and engaging photos. This story is in a PowerPoint and Google Slide format so you can edit the text if needed to fit your own situation.

1. I should always do my best on the test.


That means I need to take my time.



Page 5

Christa Irvg, Special Needs for Special Kids






2. I need to read every question and every answer.



Page 7

.....

Then, I should best poss




Page 8

0.4----

There is an 18 page booklet for students to assemble, color, and take home for review.







ur bo ta

There is a sorting activity looking at things that show you are or are not ready to take a test. This is a great way to assess if your students understand the points in the book and the seriousness of taking a test.

Christa Joy, Special Needs for Special Kids
he Picture Communication Symbols © 1981–2022 by Tobii Dynavox. All Rights Reserve
Worldwide Used with permission. Boardmaker® is a trademark of Tobii Dynavox.

Front of card

Taking a Test

id in book

Back of card

Remember


- 1. Do my best
- Read every question
- 3. Quiet
- Look only at my test
- Raise hand if I have a question

The Picture Communication Symbols © 1981–2022 by Tobii Dynavox, All Rights Reserve Worldwide. Used with permission. Boardmaker® is a trademark of Tobii Dynavox.

Front of card

Taking a Test





Back of card

Christa Joy, Special Needs for Special Kids he Picture Communication Symbols © 1981–2022 by Tobil Dynavox. All Rights Reserv Worldwide, Used with permission. Boardmaker's a trademark of Tobii Dynavox. Finally, there are some power cards students can assemble to keep with them during the test to remind them of the steps to be successful.

It comes in 2 versions and sizes.

One has pictures and one has just words.

Front of card

Taking a Test



Back of card

Remember

- 1. Do my best
- Read every question
- 3 Quiet
- Look only at my test
- Raise hand if I have a question

Back of card



The Picture Communication Symbols © 1981–2022 by Tobii Dynavox, All Rights Reserve: Worldwide, Used with permission. Boardmaker® is a trademark of Tobii Dynavox



The activities that accompany this social story provide:

- 1. A structured way for you to review this skill.
- 2. A way to informally assess if students are comprehending the material.
- 3. Engages the student by providing different ways to review the same material.