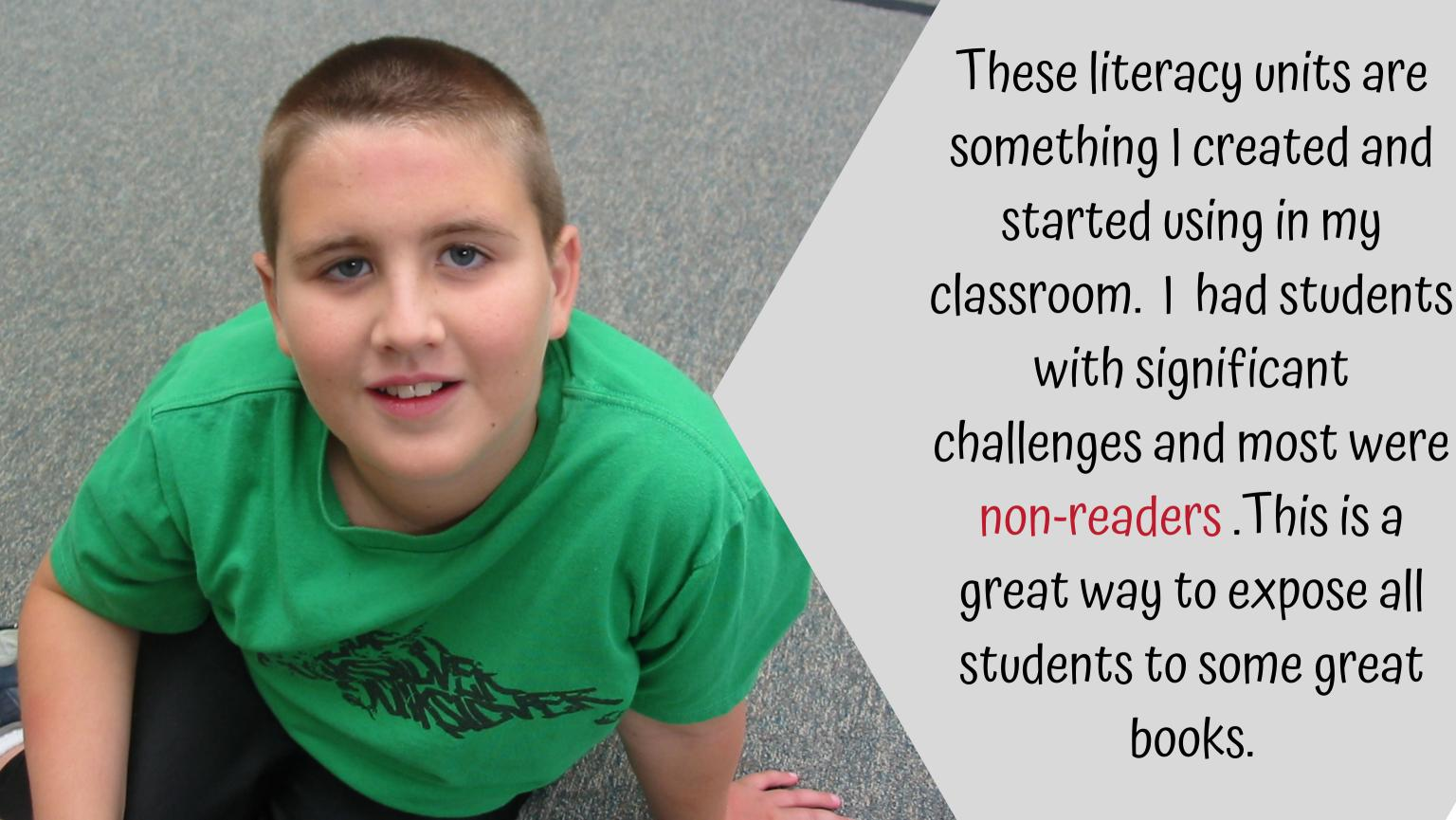
# STONE SOUP







ALSO INCLUDES GOOGLE SLIDES





#### Stone Soup Literacy Unit

By Christa Joy Special Needs for Special Kids



#### Table of Contents

Worksheet pages	Activity
4-5	Story board
6-9	Circle map
10-13	Food/Utensil Sort
14-17	"ou" word/picture sort
18-23	Counting what is in the soup pot
24-27	Soup pictures recipe
28-31	Comprehension Check
32-33	Terms of Use

In a separate files there are:

- Directions and links to the digital activities
- Activities in black and white

This unit has 5 activities to go with this book to last a full week of instruction.

There are 2 separate files, one in color and one in black and white.

Christa Joy, Special Needs for Special Kids




Christa Joy, Special Needs for Special Kids
The Picture Communication Symbols ©1981–2019 by Tobii Dynavox. All Rights Reserved
Worldwide. Used with permission. Boardmaker® is a trademark of Tobii Dynavox


This unit comes with a storyboard.

Storyboards are great for ALL students to assist with participation and engagement in group discussions.

Tips on how to use in the unit!!

Cut apart pictures and place in circle showing what went into





Christa Joy, Special Needs

The Picture Communication Symbols @1981-2019 Worldwide, Used with permission, Boardmak


Cut apart pictures and place in circle ONLY IF they show things that went into the soup.



There is a circle map showing things that went into the soup pot. There is an option that only has correct answers and one that has wrong answers mixed in.





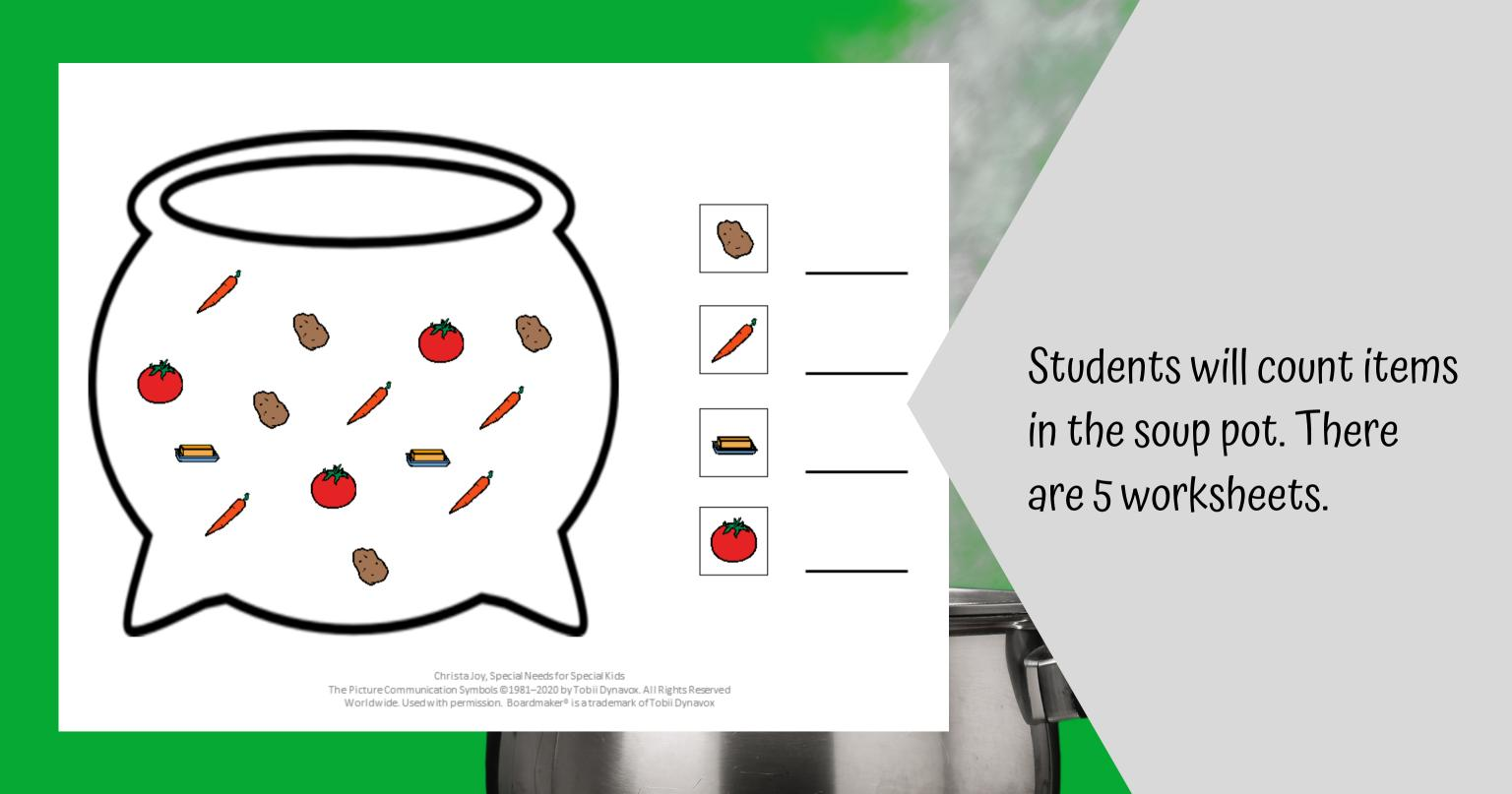


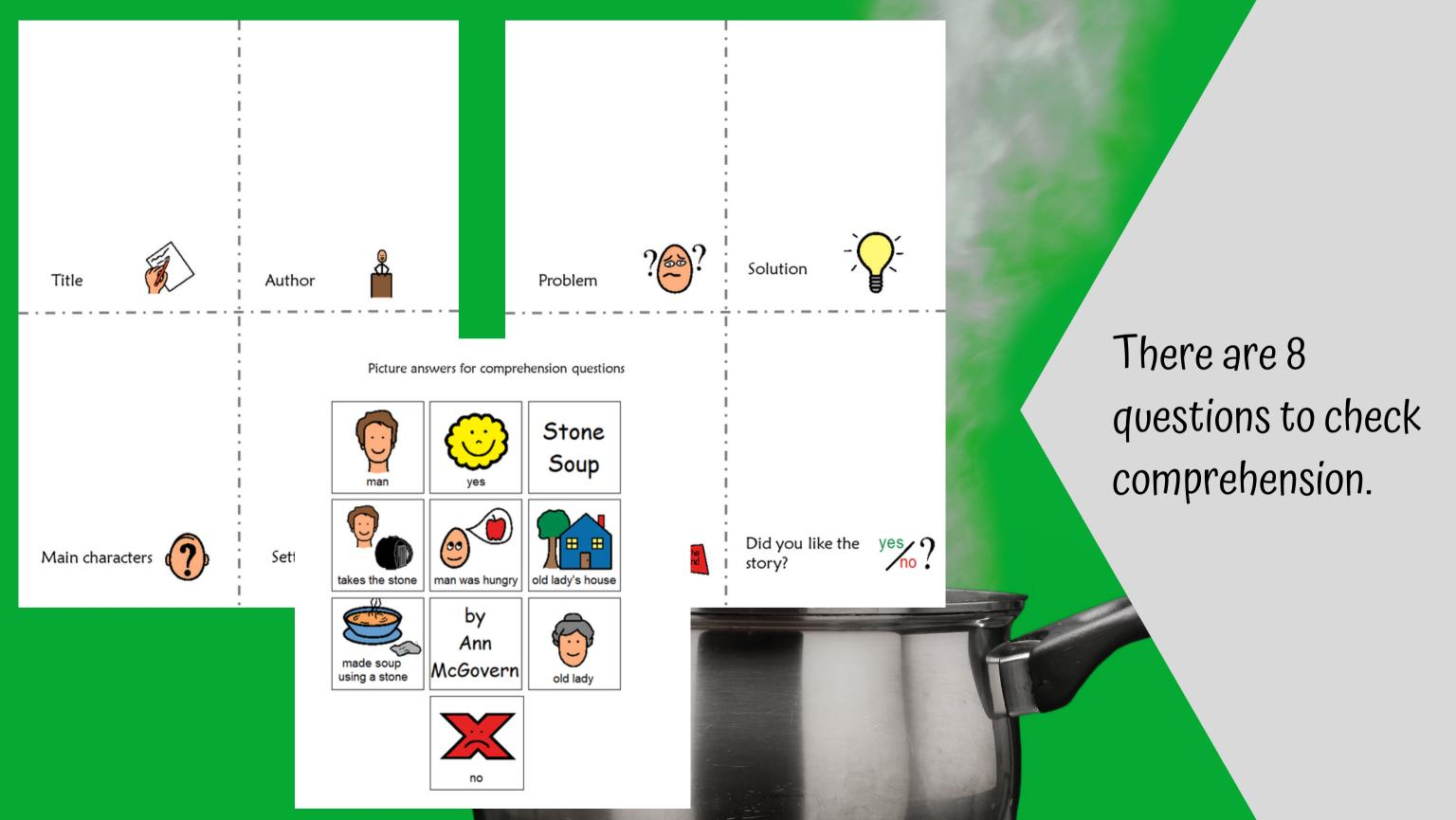
Christa Joy, Special Needs for Special Kids
The Picture Communication Symbols © 1981–2020 by Tobii Dynavox. All Rights Reserved
Worldwide. Used with permission. Boardmaker® is a trademark of Tobii Dynavox



There are 2 sorting activities.

- fork/spoon
- "ou" words





#### Soup



- Preparation
  - Print out ingredient labels and affix to ingredients prior to lesson
    - Depending on the learning level of your students you can either pre-cut ingredients, so students are just dumping in what is in the containers, or
    - Allow your students to cut and measure out the correct amount (good for older students especially)
  - Review and address any food allergies
  - Depending on learning style of your students, either print a class copy of the recipe directions or make a copy for each student
    - For students that are visually overwhelmed, cut apart the recipe and mount each step on a separate index card
  - You will need a crock pot,
  - Directions
    - · As a class make soup following the recipe

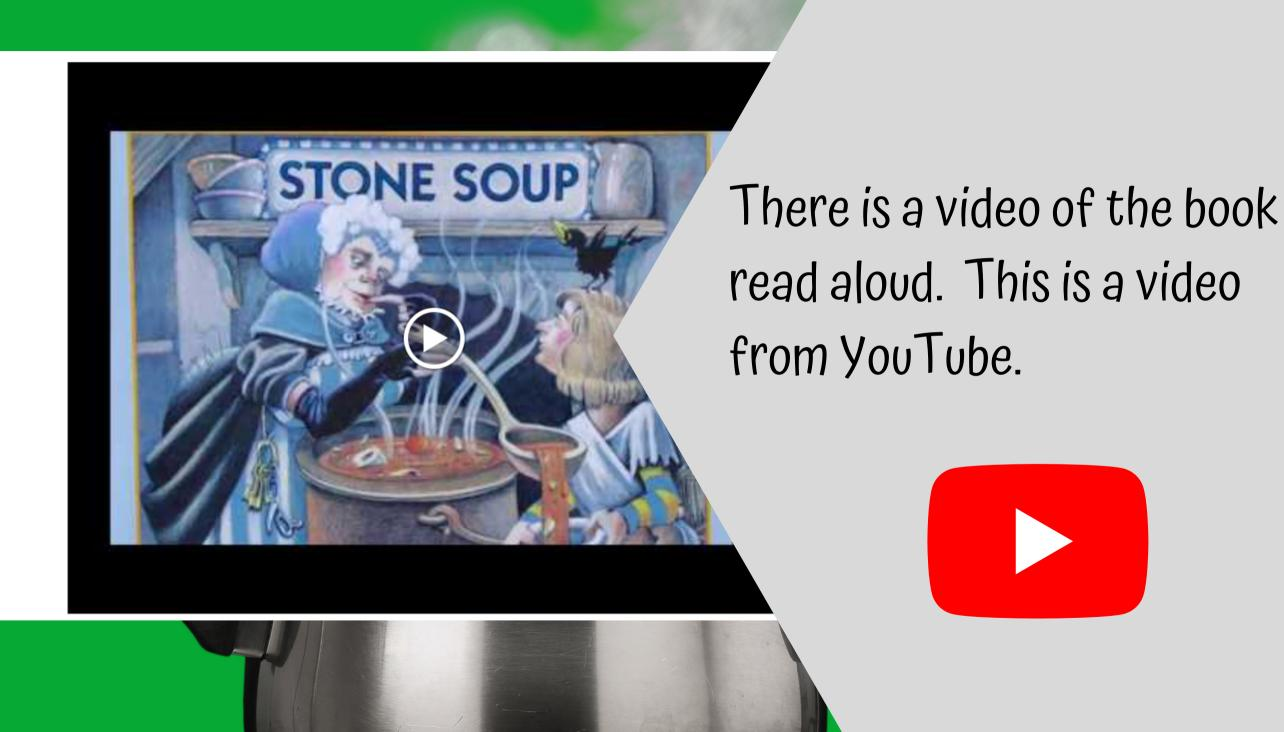
Christa Joy, Special Needs for Special Kids
The Picture Communication Symbols © 1981–2020 by Tobii Dynavox. All Rights Reserved
Worldwide. Used with permission. Boardmaker® is a trademark of Tobii Dynavox

# Recipe In a crock pot, add the following: 8 cups 1 cup diced 1 cup cubed Christa Joy, Special Needs for Special Kids The Picture Communication Symbols @1981-2020 by Tobii Dynavox, All Rights Reserved

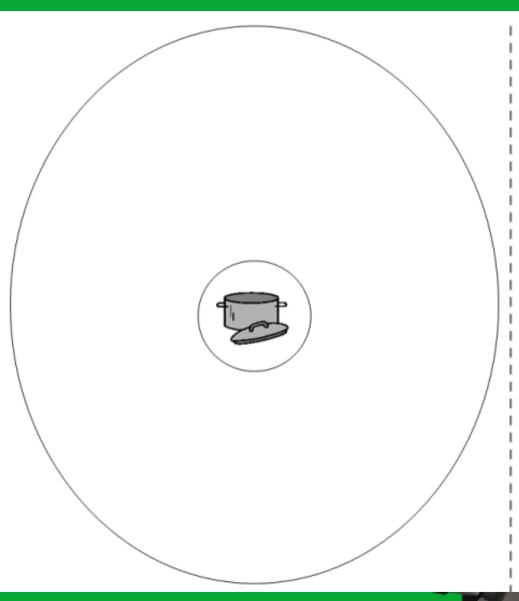
Worldwide, Used with permission. Boardmaker® is a trademark of Tobii Dynavox

There is a picture recipe to make soup in a crockpot.

Listen to the book, Stone Soup read aloud




## Great for independent centers



Place symbols below into circle map showing things put in the soup.
















There are digital versions of the activities included. Students click and drag the answers.

Christa Joy, Special Needs for Special Kids The Picture Communication Symbols @1981–2018 by Tobii Dynavox
All Rights Reserved Worldwide, Used with permission, Boardmaker® is a trademark of Tobii Dynavox

### Perfect for every learning level


Ou = oo

Ou = ow

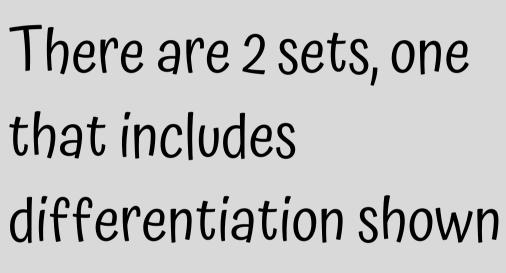
Sort the pictures into the correct column depending on the sound "ou" makes in the word. If you are not sure, place it on the middle line.

























here.

Christa Joy, Special Needs for Special Kids The Picture Communication Symbols ©1981–2018 by Tobii Dynavox All Rights Reserved Worldwide. Used with permission. Boardmaker® is a trademark of Tobii Dynavox