


ALSO INCLUDES GOOGLE SLIDES

Special Needs for Special Kids

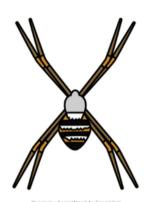


For students who:

- are emerging or non-readers
- take alternate assessments
- are in special education
- short-attention span
- lack pre-requisite skills
- benefit from the use of pictures for support

Spider Unit

By
Christa Joy
Special Needs for Special Kids



The Picture Communication Symbols @1981–2018 by Tobil Dynawox. All Rights Reserve:

Worldwide Lisedwith nermission. Roadmaker® ica trademark of Tobil Dynawox.

Table of Contents

Pages	Activity
4-5	Vocabulary board
6	Fact sheet
7-10	Circle map
11-14	Sorting activities: spiders/animals
15-18	Sorting activities: spiders/insects
19-22	Sorting activities: number of legs
23	Labeling
24-26	Spider snacks
27-35	Assessment
36-37	Terms of Use

Also included in this resource as separate files:

- · Lesson plans
- · Links and directions to digital activities
- PowerPoint (this is the book in the lesson plans)
- · Voice recorded PowerPoint
- · Activities in black and white

This unit contains 6 days of material.

- Print and digital formats
- 2 separate files; color and black and white (for easier printing)


Christa Joy, Special Needs for Special Kids
The Picture Communication Symbols © 1981–2018 by Tobii Dynavox. All Rights Reserved
Worldwide. Used with permission. Boardmaker® is a trademark of Tobii Dynavox.

Day 3

Activity	Notes	Materials
Read the book or listen to recorded power point show (10 minutes)	 Read through the story, asking lots of questions Continue to make connections between book and vocabulary board 	Book Vocabulary board
Scavenger Hunt with vocabulary board (10 minutes)	 Paste the symbols around the room Students walk around with their vocabulary board looking for matching symbols Place a sticky note on their board covering the symbols as they find them 	Vocabulary board cut aparttapeVocabulary board
Fact Sheet (5 minutes)	 Go through the fact sheet; reading each point as students follow along with their fingers 	 Fact sheets (laminated or in page protectors)
Sorting activity review (5 minutes)	Review the sorting activity completed yesterday	 Completed activity from yesterday
Sorting activity (10 minutes)	 Complete the sorting activity: spider vs insects Use color coding where needed Make connections to book 	WorksheetScissorsglue
Sharing (10 minutes)	Each student shares their finished activity with the group using the communication method of their choice	Completed worksheetCommunication devices

The lesson plans contain:

- Overall tips for teaching students with significant needs
- A quick look at what you will do each day
- Detailed instructions on how that day's lesson should run



This unit comes with a vocabulary board.

Vocabulary boards are great for ALL students to assist with participation and engagement in group discussions.

Tips on how to use in the unit!!

Christa Joy, Special Needs for Special Kids
The Picture Communication Symbols ©1981–2019 by Tobii Dynavox. All Rights Reserved
Worldwide. Used with permission. Boardmaker® is a trademark of Tobii Dynavox

There are no vocabulary CARDS in this unit.



Thorax

Abdomen



There is a 17-page book with simple text and engaging photos.

Spin Away!!

- Some spiders spin webs to catch food.
- The silk used to spin the web is the strongest material in the world!!



It comes in:

- a PowerPoint
- voice-recorded PowerPoint
- mp4 (movie) file

@Christa Inv SNS

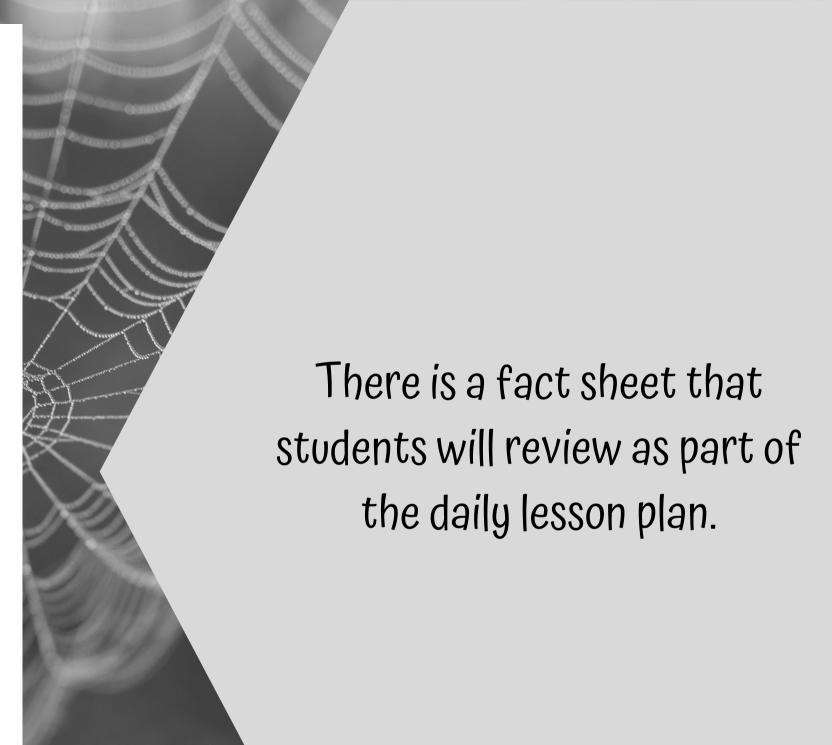


Spider Fact Sheet



- Spiders have 2 body parts
 - Thorax
 - Abdomen
- Spiders have 6-8 eyes.
- All spiders make silk.
- Spider webs are very strong.
- · Most spiders will not hurt you.

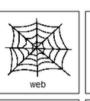




rrorless version

Cut apart pictures and place in circle map about spiders.































Carlo Carlo

Cut apart pictures and place in circle map **ONLY IF** they relate to spiders.











































There is a circle map that reviews the main facts from the book.


Circle maps are a great way for students to see the concept at a glance. There are 2 versions:

- One is errorless
- One has wrong answers mixed in students will have to set aside

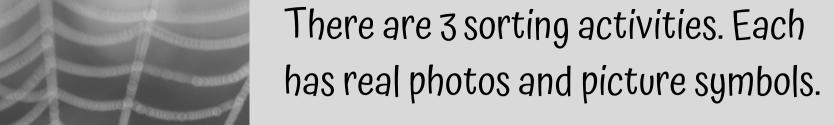
Christa Joy, Special Needs for: The Picture Communication Symbols © 1981–2019 by Worldwide, Used with permission, Boardmaker®

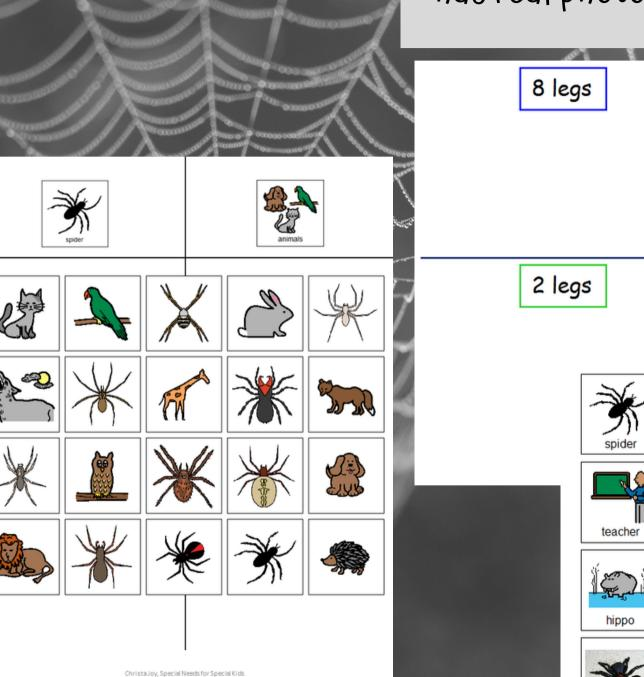




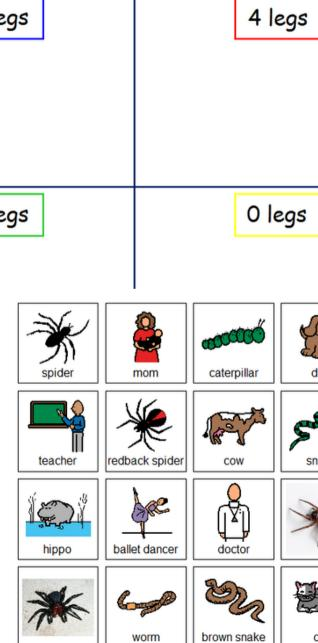


Christa Joy, Special Needs for Special Kids
The Picture Communication Symbols @1981–2019 by Tobii Dynavax. All Rights Reserved
Worldwide. Used with permission. Boardmaker® is a trademark of Tobii Dynavox.

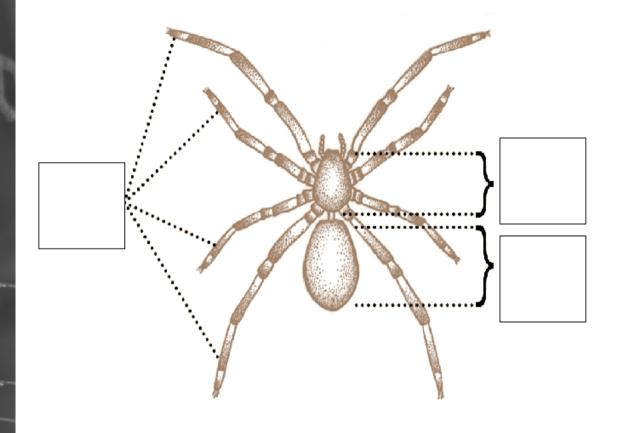




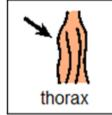
The Picture Communication Symbols ©1981-2019 by Tobii Dynavox. All Rights Reserved



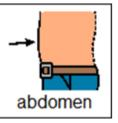
Label Body Parts



Students will label parts of the spider.







Christa Joy, Special Needs for Special Kids
The Picture Communication Symbols © 1981–2018 by Tobii Dynavox. All Rights Reserved
Worldwide. Used with permission. Boardmaker® is a trademark of Tobii Dynavox

Spider Snacks



- Preparation
 - Print out ingredient labels and affix to ingredients prior to lesson
 - Depending on the learning level of your students you can either pre-measure the ingredients so they are just dumping in what is in the containers, or
 - Allow your students to measure out the correct amount (good for older students especially)
 - Review and address any food allergies
 - Depending on learning style of your students, either print a class copy of the recipe directions or make a copy for each student
 - For students that are visually overwhelmed, cut apart the recipe and mount each step on a separate index card
- Directions
 - As a class make spider snacks following the recipe

Christa Joy, Special Needs for Special Kids
The Picture Communication Symbols @1981–2019 by Tobil Dynavax, All Rights Reserved
Worldwide Literaturity personnel. Personnel in the trademort of Tobil Dynavax.

Recipe

Get 2 crackers







2. Spread peanut butter on crackers







Put crackers together







Get 8 pretzel sticks







Place 4 on each side for legs







6. Place 2 raisins for eyes







Christa Joy, Special Needs for Special Kids
The Picture Communication Symbols @1981–2019 by Tobii Dynavox. All Rights Reserved
Worldwide. Used with permission. Boardmaker® is a trademark of Tobii Dynavox.

There is a picture recipe to make Spider Snacks.

Version 1

. True or False. Spiders are a type of insect.







2. How many legs to spiders have?







3. Some spiders use this to catch their food.







4. Which of the following is a spider?







5. True or False. Spider webs are very strong.





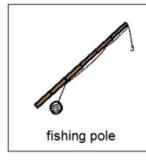


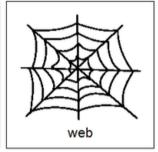
Christa Joy, Special Needs for Special Kids
The Picture Communication Symbols @1981–2019 by Tobii Dynavox. All Rights Reserved
Worldwide. Used with permission. Boardmaker® is a trademark of Tobii Dynavox

Version 2

Print onto cardstock or mount on index cards. Cut pictures apart and show student answer choices for each question.

Q 3









Q 4







There is a 10-question assessment that comes in 3 versions, including a traditional multiple-choice without pictures.

Christa Joy, Special Needs for Special Kids
The Picture Communication Symbols © 1981–2019 by Tobii Dynavox, Ali Rights Reserved
Worldwide, Used with permission. Boardmaker® is a trademark of Tobii Dynavox

Watch the movie on Spiders



This unit also includes digital versions of the activities.

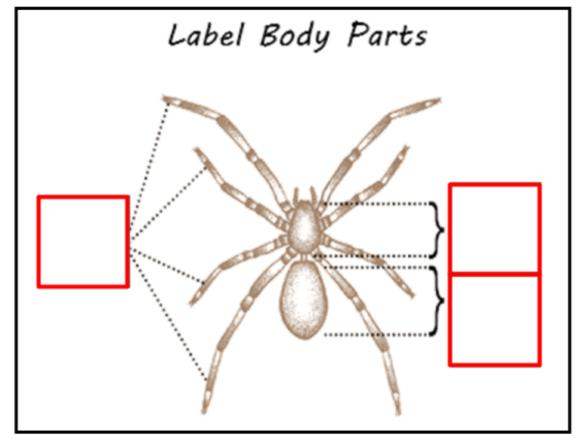
Students can watch a movie book version of the book rather than printing it out.

Great for review








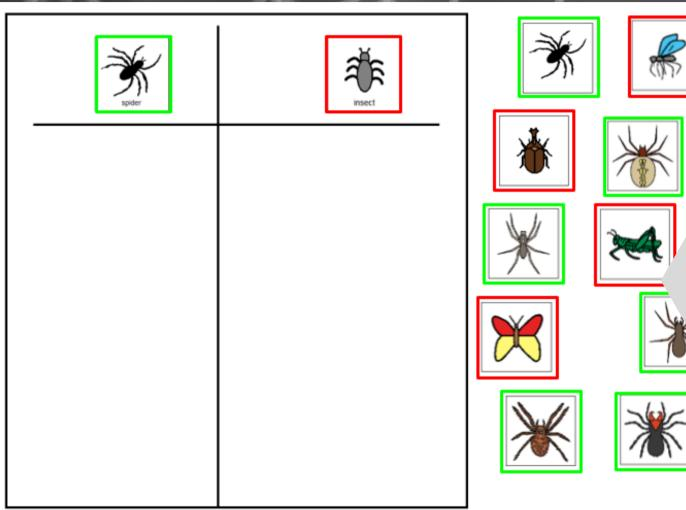


Christa Joy, Special Needs for Special Kids
The Picture Communication Symbols © 1981–2019 by Tobii Dynavox. All Rights Reserved
Worldwide. Used with permission. Boardmaker® is a trademark of Tobii Dynavox

Each activity is set up so students can click and drag answers. No typing is required.

Perfect for all learning levels





The second set of slides uses color for differentiation and extra support for students who may need it. Mix and match slides from both sets to make the perfect set for each student.

Christa Joy, Special Needs for Special Kids

The Picture Communication Symbols © 1981–2019 by Tobii Dynavox. All Rights Reserved Worldwide. Used with permission. Boardmaker® is a trademark of Tobii Dynavox.

This resource comes in a zipped folder. You will need to unzip the folder to access all the contents which include:

- 6 days of lesson plans
- Spider activities in color
- Spider activities in black and white
- Voice-recorded PowerPoint show
- Spiders book (PowerPoint) to use with activities
- Links and directions to digital activities