



ALSO INCLUDES GOOGLE SLIDES

Sharks

can count to 20, and LOVES

This unit was created with this guy in mind. He has autism and an intellectual

- disability. He is a non-reader,
- sharks. With some support, he
 - is able to do this unit and
 - enjoys the challenge. He is my tester!!

Sharks Unit for Special Education

By Christa Joy Special Needs for Special Kids



Christa Joy, Special Needs for Special Kids





Table of Contents

Worksheet pages	Title
4-32	Sharks book
33-35	Vocabulary board
36-41	Circle map
42-45	Labeling parts of a shark
46-53	Sorting activities
54-57	Matching pictures of sharks
58-64	Food chains
65-80	Assessment
81-82	Terms of Use

In a separate file you will find:

- 6 day lesson plan
- Voice recorded PowerPoint
- · Links and directions to digital versions of activities

This unit has 80 pages plus 16 google slides. There are included.

It comes in 2 separate files. One in color and one in black and white.

suggestions for differentiation

Shark Unit Lesson Plan

Preparation

- Print out a vocabulary board for each student to use throughout unit o Laminate or place in page protector
- Books Print out, laminate, and bind

Preassessment (do day 1 before starting lesson)

- Use the fact sheet to assess what your students may already know
- I cannot emphasize enough how important this step is. If you want to see growth, this preassessment is so important!!

Teaching Tips


- 1. Color Coding: this is a really easy way to add more structure to a matching activity. Outline or color in an empty box or sorting label. Outline or color in the corresponding picture symbols the same colors. Becomes a color matching task.
 - a. For more info, read more here: https://specialneedsforspecialkids.org/2015/09/05/using-color-coding-for-
 - differentiation/ b. I also have a blo

work.

4. Assessments

Day 2 https://specialne Activity Notes Materiak 3-ways-easily-ar 2. Make you own copi Read the book: Read through the story, asking lots of Book yesterday. For that Sharks auestions Vocabulary a. I often complete (10 minutes) Continue to make connections between that I could use board b. My copies were book and vocabulary board more support of I Spy Game Vocabulary Hold up one of the pictures from the board ٠ board cut apart with so only you can see it. 3. Options for Use: Tu laminating and addi Describe it with as much detail as you can vocabulary Vocabulary a. For more info, v board Ask students to put their marker/counter on board https://www.tea (10 minutes) the picture they think you are holding Activities-34742 Turn it around and ask students to raise their hand if they got it correct Circle map Review the circle map completed yesterday Circle map completed review (5 minutes) vesterday Labeling Do the worksheet on labeling the parts of a Labeling shark activity activity A color-coded option is provided if needed) (10 minutes) Scissors Make connections to the book as necessary Glue Sharing Each student shares their finished activity Completed (10 minutes) with the group using the communication activity method of their choice Communication devices

Ouick Look



activity ivity activity ictivity



- each day

• Overall tips for teaching students with significant needs • A quick look at what you will do Detailed instructions on how

that day's lesson should run

Sharks have lived in the oceans for more than 400 million years. They were there even before the dinosaurs!





There is a 29-page book all about sharks using photos and simple text.



They all have several fins and a strong tail that help them swim and steer where they are going.



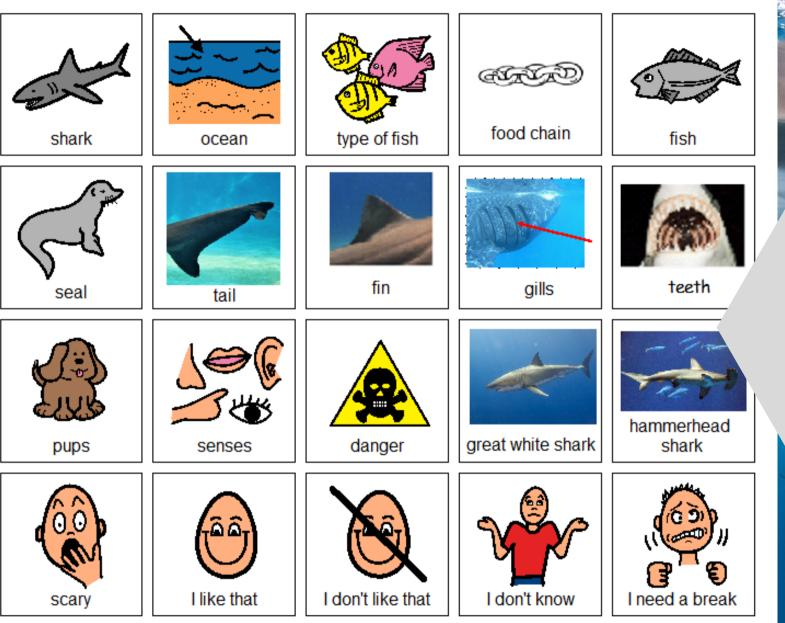
Christa Joy, Special Needs for Special Kids

It comes in a PowerPoint version as well as a movie (mp4) version.

This unit comes with a vocabulary board.

Vocabulary boards are great for ALL students to assist with participation and engagement in group discussions.

Tips on how to use them in the unit!!




Christa Joy, Special Needs for Special Kids

The Picture Communication Symbols ©1981–2019 by Tobii Dynavox. All Rights Reserved Worldwide. Used with permission. Boardmaker® is a trademark of Tobii Dynavox

errorless

Cut apart and place in the circle map on the previous page.






Christa Joy, Special

The Picture Communication Symbols @1983 Worldwide, Used with permission, Boa

Cut apart and place in the circle map on the previous page ONLY IF they are about sharks.




main points from the book.

Circle maps are a great way for There are 2 versions:

- One is errorless
- One has wrong answers mixed in students will have to set aside.



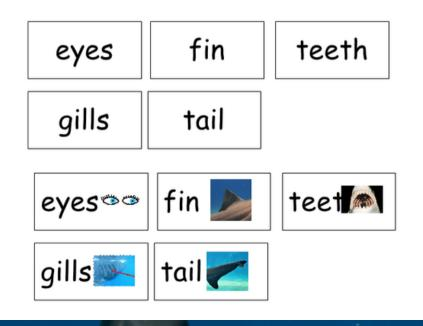
- There is a circle map that reviews the
- students to see the concept at a glance.




The Picture Worldv



Use the labels that best fit the learning level of your students.



There is a labeling activity. Students can use just the words or words supported with pictures. Suggestions for differentiation are included.



Christa Joy, Special Needs for Special Kids

(Siz)

M

Christa Joy, Special Needs for Special Kids The Picture Communication Symbols © 1981–2019 by Tobii Dynayox, All Rights Reserved Worldwide Used with permission, Boardmaker® is a trademark of Tobii Dynavov

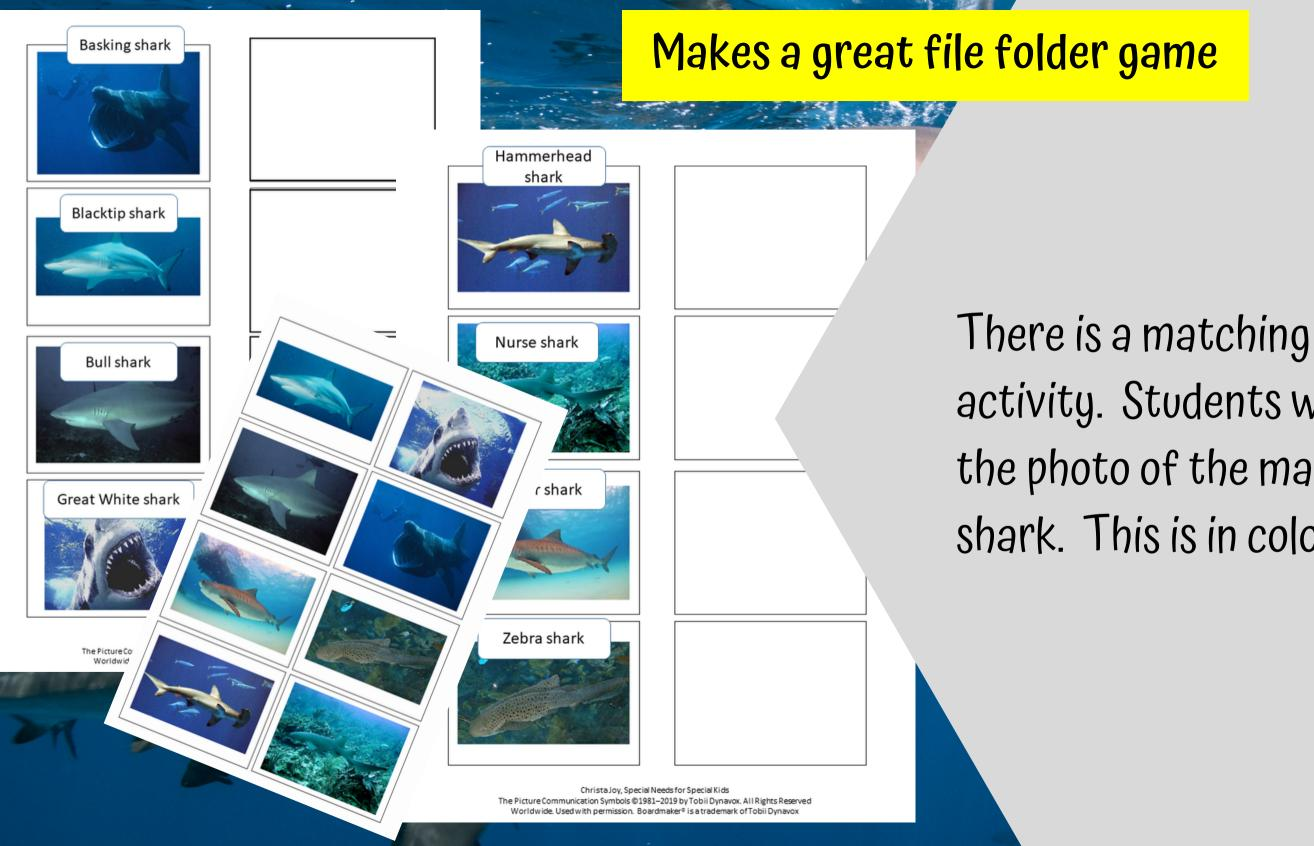
42

There are several sorting activities looking at animals that are and are not sharks.

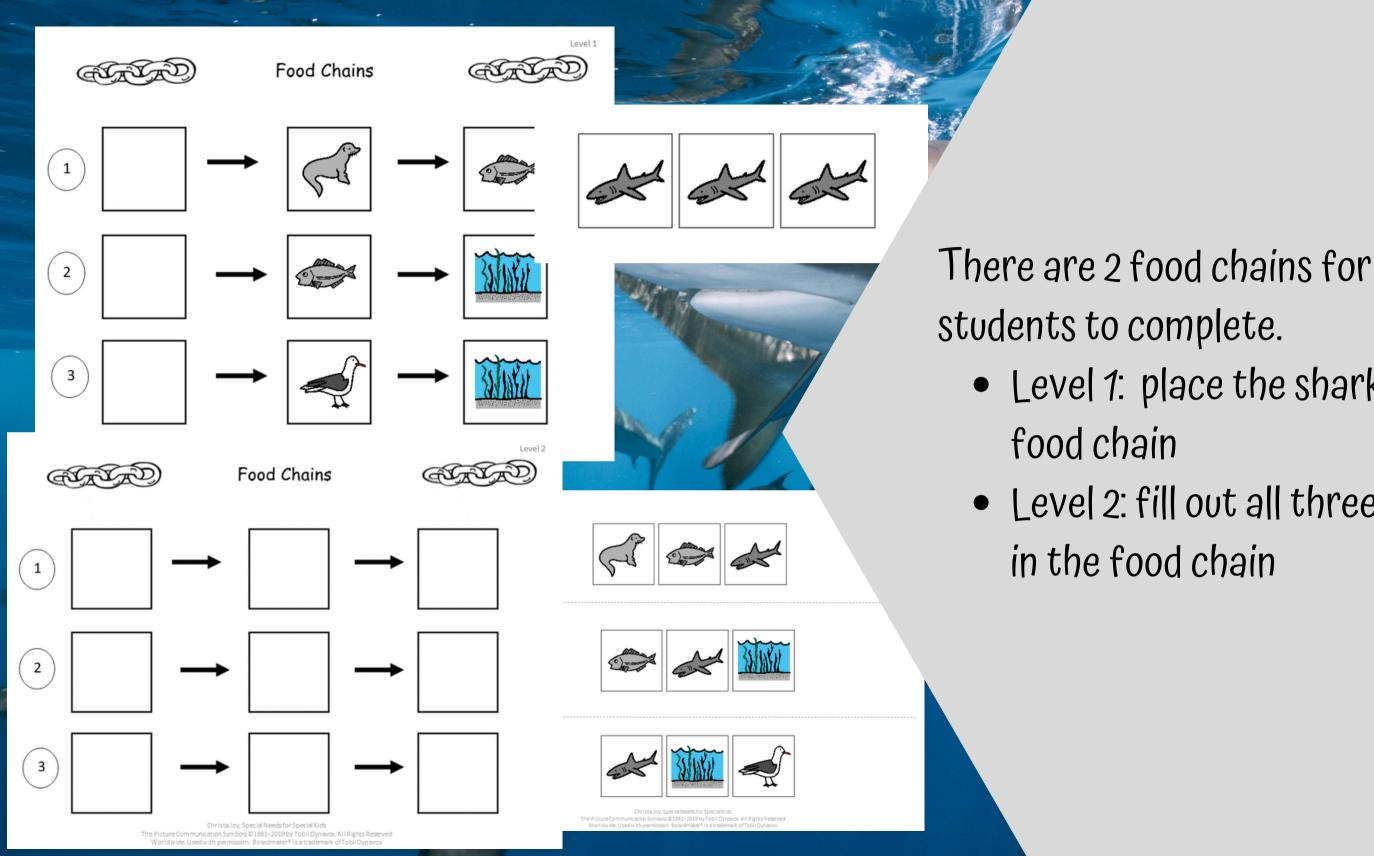
- Level 1: sorting sharks and other animals
- Level 2: sorting sharks and other fish

and picture symbols.

Both levels come with photos



activity. Students will find the photo of the matching shark. This is in color only.




• Level 1: place the shark in the

• Level 2: fill out all three spots

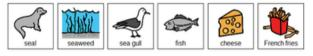
1. True or False. Sharks are a type of fish.







- Circle the things a shark would eat. 3.



What 2 body parts help sharks swim.



5. True or False. There are a lot of shar every year.



Christa Joy, Special Needs for Special Kid The Picture Communication Symbols © 1981–2019 by Tobii Dyna Worldwide, Used with permission, Boardmaker® is a trader



seal Version 3 1. True or False. Sharks are a type of fish.


Q 3

A. True

Version 1

- Β. False
- C. I don't know
- Where do sharks live?
- A. Pond
- Ocean R
- c. lake
- 3. Circle the things a shark would eat.
 - D. Fish A. Sez
 - E. Cheese Β. Seaweed
 - F. French Fries c. Sea Gul
- What 2 body parts help sharks swim. 4.
 - Fins A.
- Β. Teeth
- c. tail
- True or False. There are a lot of shark attacks on people 5. every year.
 - True A.
 - B. Fales
 - C. l don't know
- What are baby sharks called?
- Kittens A.
- Pups Β.
- C. Lambs

Christa Joy, Special Needs for Special Kids The Picture Communication Symbols @1981-2019 by Tobil Dynavax, All Rights Reserved Worldwide, Used with permission, Boardmaker® is a trademark of Tobii Dynavor



Frenc

tail

Version 2

Print onto cardstock or mount on index cards. Cut pictures apart

seaweed

heese

teeth

cial Needs for Special Kids

1981–2019 by Tobii Dynavox. All Rights Reserved

Boardmaker® is a trademark of Tobii Dynavox

- are 3 versions.
 - 10 questions with 3 picture choices for each question
 - cut out the answer choices and glue them on index cards
 - traditional multiple choice

Answer key included.

FINALLY the assessment!! There

Watch the movie on sharks

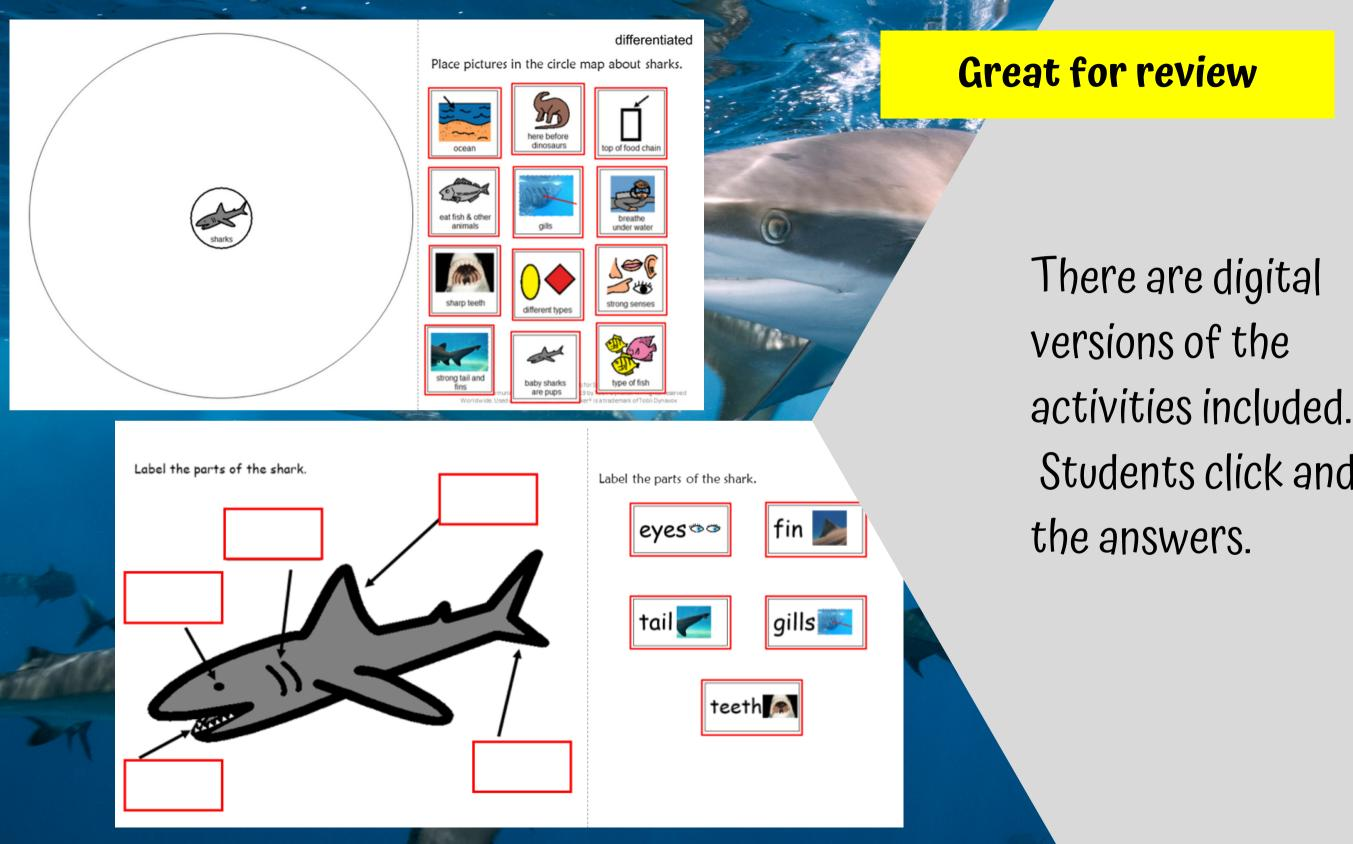
Sharks have lived in the oceans for more than 400 million years. They were ther even before the dinosaurs!



Christa Joy, Special Needs for Special Kids

book read aloud.

There is a video of the



Students click and drag

Perfect for all learning levels



There are 2 sets, one differentiation shown

This resource comes in a zipped folder. You will need to unzip the folder to access all the contents which include:

- 6 days of lesson plans
- Shark activities in color
- Shark activities in black and white
- Voice-recorded PowerPoint show
- Sharks book (PowerPoint) to use with activities
- Links and directions to digital activities