

INCLUDES GOOGLE SLIDES





## Presidents Day Day Unit

By Christa Joy Special Needs for Special Kids



Christa Joy, Special Needs for Special Kids
The Picture Communication Symbols @1981–2019 by Tobii Dynavox, All Rights Reserved



## Table of Contents

| Pages | Activity                                       |  |  |
|-------|--|--|--|
| 4     | George Washing fact sheet                      |  |  |
| 5     | Abraham Lincoln fact sheet                     |  |  |
| 6-9   | File folder matching game (color version only) |  |  |
| 10-11 | Vocabulary Board                               |  |  |
| 12-18 | Circle maps                                    |  |  |
| 19-22 | Venn Diagram (Washington and Lincoln)          |  |  |
| 23-25 | Fact sheet cut and paste                       |  |  |
| 26-29 | If I Were President writing prompt             |  |  |
| 30-35 | Close Worksheets                               |  |  |
| 36    | Power of the President Quiz                    |  |  |
| 37-38 | Word Search                                    |  |  |
| 39-45 | Sudoku puzzles                                 |  |  |
| 46-47 | Pretzel log cabin                              |  |  |
| 48-49 | Terms of Use                                   |  |  |

Also included in this resource as separate files:

- Lesson plans
- · Links and directions to digital activities
- PowerPoints (these are the books in the lesson plans)
- · Activities in black and white

Christa Joy, Special Needs for Special Kids

The Picture Communication Symbols @1981–2019 by Tobii Dynavox. All Rights Reserved

Worldwide Light with permission Beardmarks in a trademark of Tobii Dynavox.

This unit has over 100 pages plus 24 google slides. Don't worry, I have a detailed lesson plan to make the most of these materials.

This unit comes in 2 separate files, one in color and one in black and white.

How this unit is set up:

There are two main parts to this unit. The first half is mainly about George Washington and Abraham Lincoln.

The second half of the unit focuses on the powers of the president and our current president.

Images are updated with each presidential election.

## Presidents' Day Lesson Plan

#### Preparation

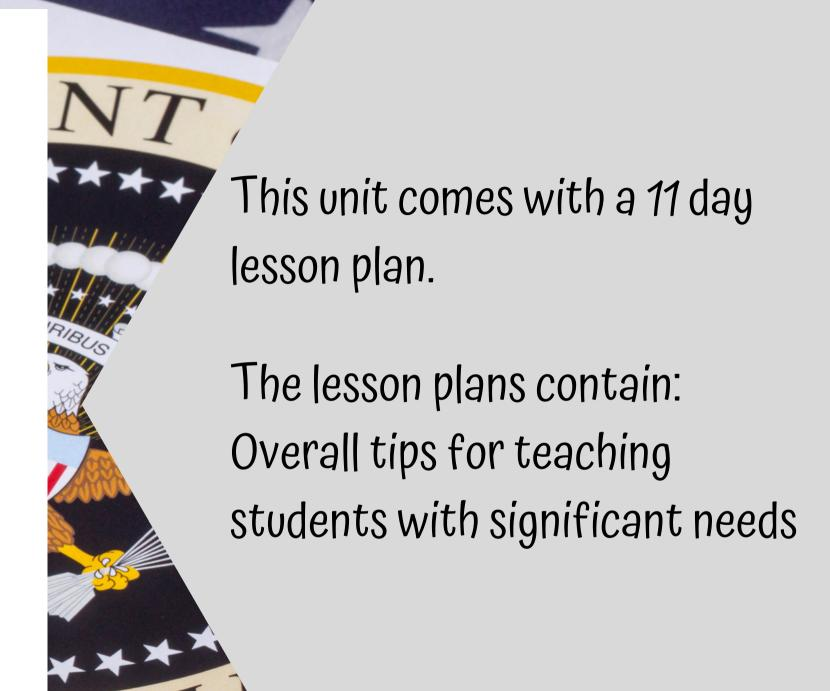
- · Print out a vocabulary board for each student to use throughout unit
  - o Laminate or place in page protector
- Books
  - o Print out, laminate, and bind
  - There are a lot of books in this unit. I will walk you through when to use each one.
  - Also provided is an mp4 (movie) version you can use if you do not want to print the books out. However, students love to read these books long after the unit is over.
- File Folder game
  - o This unit contains a file folder matching game you can set up.

Preassessment (do day 1 before starting lesson)

- · For this unit, use the close worksheets for the preassessment and assessment.
- I cannot emphasize enough how important this step is. If you want to see growth, this preassessment is so important!!

#### **Teaching Tips**

- Color Coding: this is a really easy way to add more structure to a matching activity. Outline or color in an empty box or sorting label. Outline or color in the corresponding picture symbols the same colors. Becomes a color matching task.
  - For more info, read more here: <a href="https://specialneedsforspecialkids.org/2015/09/05/using-color-coding-for-differentiation/">https://specialneedsforspecialkids.org/2015/09/05/using-color-coding-for-differentiation/</a>
  - b. I also have a blog post on differentiating one activity 3 ways: https://specialneedsforspecialkids.org/2018/10/22/differentiating-1-activity-3-ways-easily-and-effectively/
- Make you own copies of the activities: Every day I review the activity we did yesterday. For that reason:
  - a. I often complete the activity myself and often laminated it for easy review that I could use year after year.



### Quick Look

| Day | Activity  | Day | Activity  |
|-----|---|-----|---|
| 1   | Book: Washington     Fact sheet intro     Vocab board introduction     Circle map   | 8   | Book: Our President     Vocab board activity     Writing prompt   |
| 2   | Book: Lincoln     Fact sheet intro     Vocab board activity     Circle map  | 9   | <ul> <li>Book: Out President</li> <li>Vocab board activity</li> <li>Vocab puzzle (word search<br/>or sudoku)</li> </ul> |
| 3   | <ul> <li>Book: Washington</li> <li>Fact sheet review</li> <li>Vocab board activity</li> <li>Venn Diagram</li> </ul>                                       | 10  | <ul> <li>Book: Powers of the<br/>President</li> <li>Vocab board activity</li> <li>Close worksheet</li> </ul>            |
| 4   | <ul> <li>Book: Lincoln</li> <li>Fact sheet review</li> <li>Vocab board activity</li> <li>Fact sheet cut &amp; paste</li> <li>Pretzel log cabin</li> </ul> | 11  | <ul> <li>Book: Powers of the<br/>President</li> <li>Vocab board activity</li> <li>Quiz</li> </ul>                       |
| 5   | Book: Washington     Fact sheet revies     Vocab board activity     Close worksheet   |     |   |
| 6   | <ul> <li>Book: Lincoln</li> <li>Fact sheet review</li> <li>Vocab board activity</li> <li>Close worksheet</li> </ul>                                       |     |   |
| 7   | Book: Great     Presidents     Vocab board activity     File folder matching game   |     |   |

The lesson plans contain:

A quick look at what you will do each day

#### Day 2

| Activity   | Notes  | Materials   |
|--|--|---|
| Read or listen<br>to the movie<br>of the book:<br>Abraham<br>Lincoln (10<br>minutes) | <ul> <li>Read through the story, asking lots of questions</li> <li>Continue to make connections between book and vocabulary board</li> </ul>   | Book     Vocabulary     board   |
| Fact Sheet (5 minutes)   | Introduce the fact sheet on Lincoln  | Fact sheet  |
| Vocabulary<br>board <mark>I Spy</mark><br><mark>Game</mark><br>(10 minutes)          | <ul> <li>Hold up one of the pictures from the board so only you can see it.</li> <li>Describe it with as much detail as you can</li> <li>Ask students to put their marker/counter on the picture they think you are holding</li> <li>Turn it around and ask students to raise their hand if they got it correct</li> </ul> | one copy of the board for each student     one teacher copy you have cut apart     Way for students to mark their board |
| Circle map<br>review<br>(5 minutes)  | Review the circle map completed yesterday  | Circle map<br>from yesterday  |
| Circle Map<br>(10 minutes)   | <ul> <li>Do the circle map on Abraham Lincoln</li> <li>Choose the best version (errorless or not) depending on the learning level of your students</li> <li>Students cut out symbols and place in circle map</li> <li>Make connections to the book as necessary</li> </ul>   | <ul><li>Circle map</li><li>Scissors</li><li>Glue</li></ul>  |
| Sharing<br>(10 minutes)  | Each student shares their finished activity with the group using the communication method of their choice  | <ul> <li>Completed activity</li> <li>Communication devices</li> </ul>   |



The lesson plans contain:


Detailed instructions on how that day's lesson should run

Young George liked to fish and go boating. He watched the ships that sailed past on the nearby river. But most of all he liked to ride his horse.



There are 5 books in this unit. Each book has very simple text and engaging photos.

There is a 14 page book on George Washington and an 18 page book on Abraham Lincoln.






Abraham Lincoln married Mary Todd on November 4 in 1842. He was 33.





George Washington was a great president.

nrista Joy, Special Needs for Special Kids



There is a book that covers some of the great and current presidents.

Each book comes in pdf version as well as a voice recorded PowerPoint (so you don't have to print it out.) There is also a movie version you can use in google slides.



Abraham Lincoln was a great president.

Christa Inv. Engelst Nande for Engelst Vi

## The president has many jobs.

 His main job is to enforce the laws of the United States.

 He is like the most important police officer in the country.



Christa Joy, Special Needs for Special Kids


The president can ask the congress to have a special meeting.




There is a book that covers the powers of the president as well as a book on our current president.

Both of these books have images updated with each presidential election.





















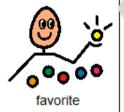


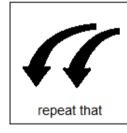




















Christa Joy, Special Needs for Special Kids
The Picture Communication Symbols ©1981–2019 by Tobii Dynavox. All Rights Reserved
Worldwide. Used with permission. Boardmaker® is a trademark of Tobii Dynavox

This unit comes with a storyboard.

Storyboards are great for ALL students to assist with participation and engagement in group discussions.

Tips on how to use in the unit!!

### George Washington Fact Sheet



Washington was born on February 22, 1732 in Virginia.



Washington grew up on a farm.



Washington married a woman named Martha.



Washington was the 1st President of the United States.



Washington led the Continental army and became a hero.



Washington was known as an honest man

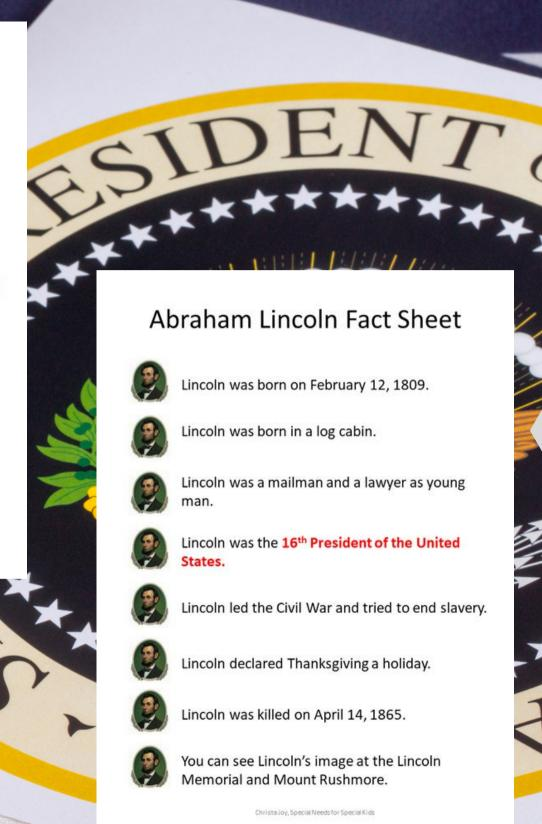


Washington is known as the "Father of Our Country"

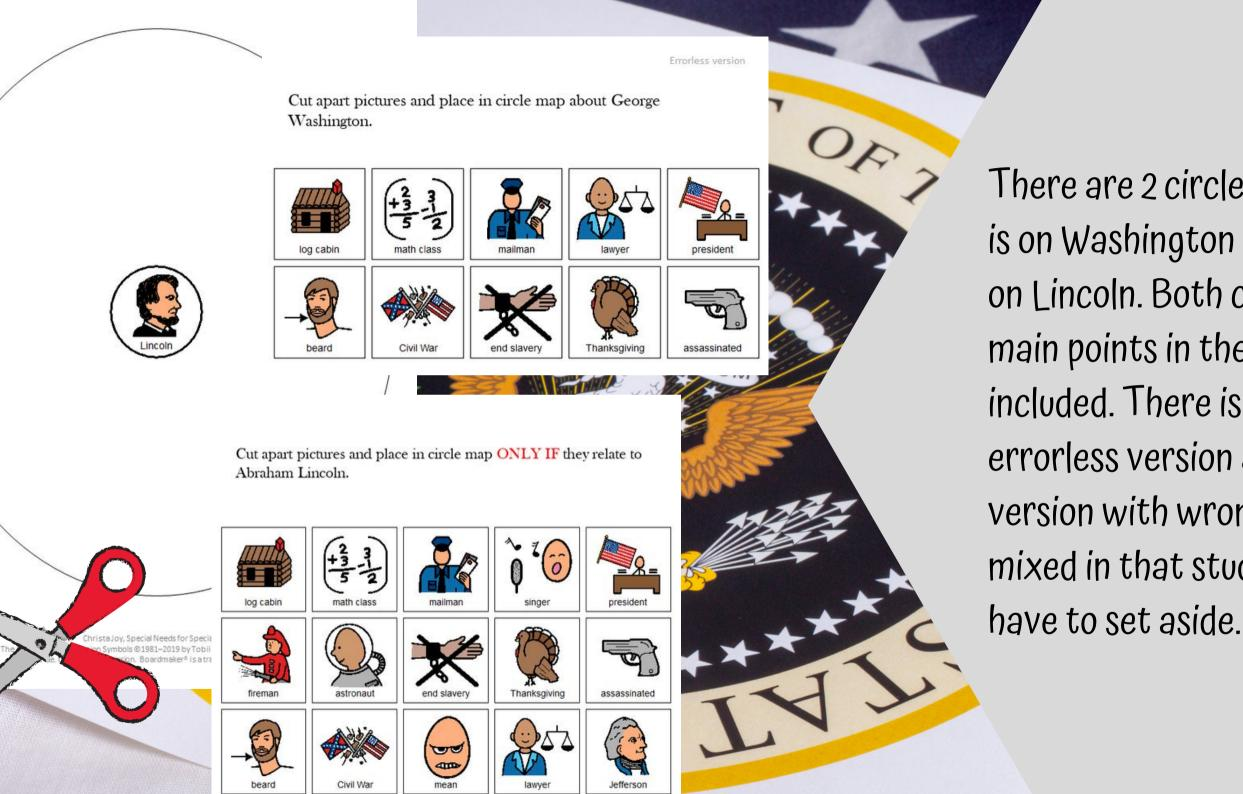


You can see Washington's image at Mount Rushmore.

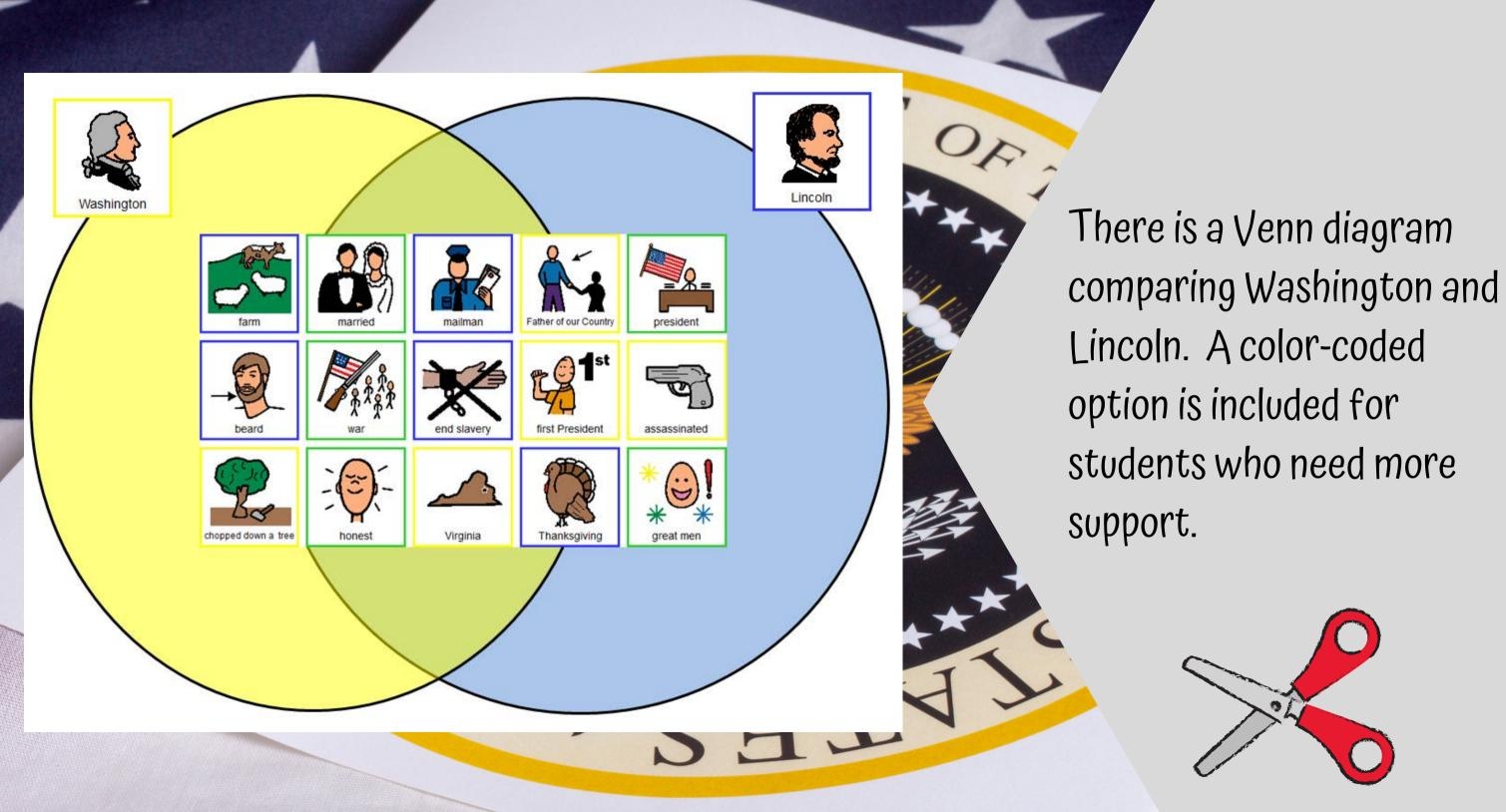
Christa Joy, Special Needs for Special Kids

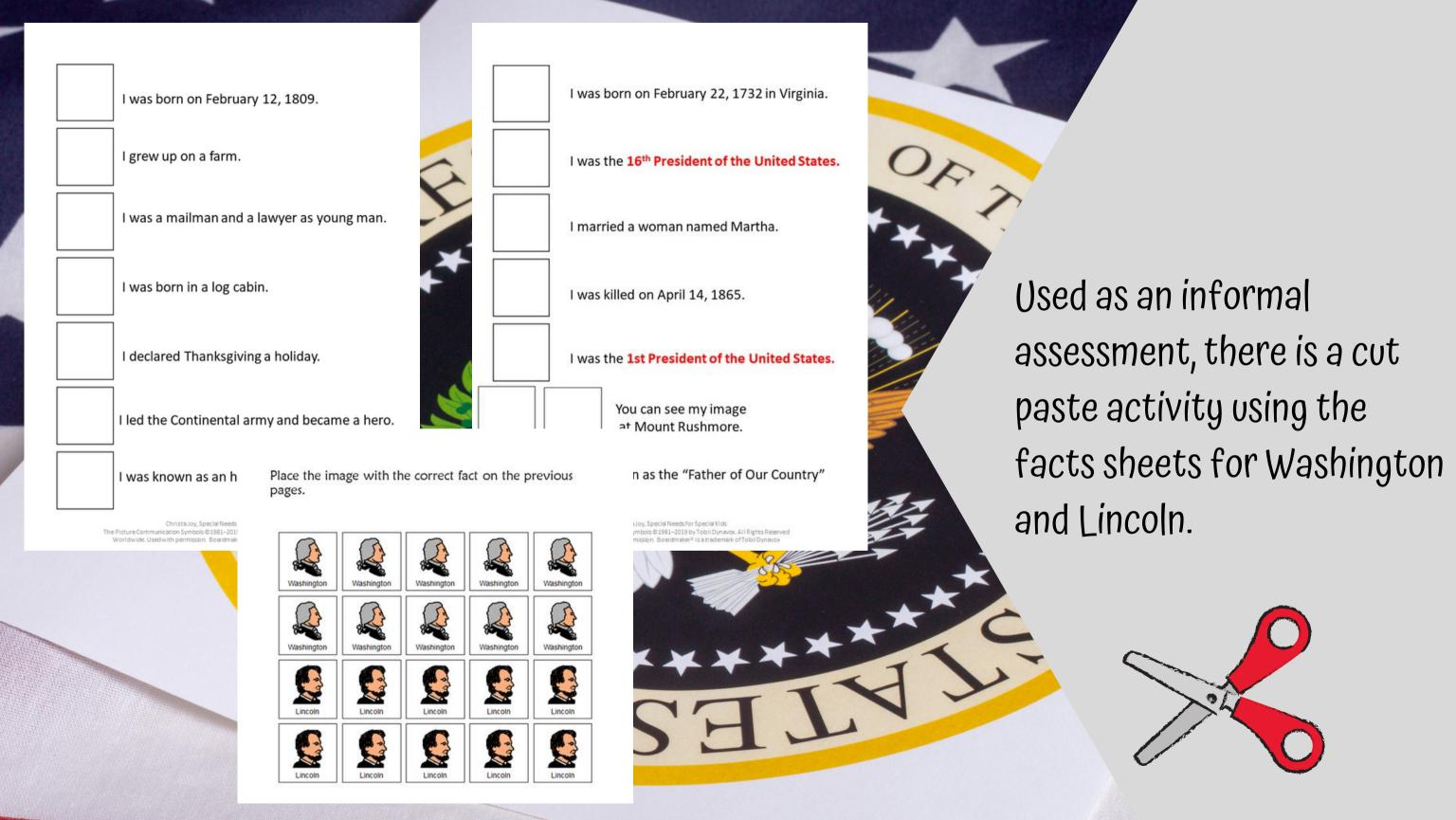


There are 2 fact sheets. On is on Washington and one is on Lincoln. These summarize the main facts in the books included. They are reviewed daily during the unit.



There are 2 circle maps. One is on Washington and one is on Lincoln. Both cover the main points in the books included. There is an errorless version and a version with wrong answers mixed in that students will





Print 2 sets, one on regular paper and one on cardstock





Christa Joy, Special Needs for Special Kids











If your students are readers, print out these labels on cardstock, laminate, and

George Washington

Thomas Jefferson

Abraham Lincoln

Joe Biden

Franklin Roosevelt

John F. Kennedy

Jimmy Carter

Ronald Reagan

George Bush

Christa Joy, Special Needs for Special Kids



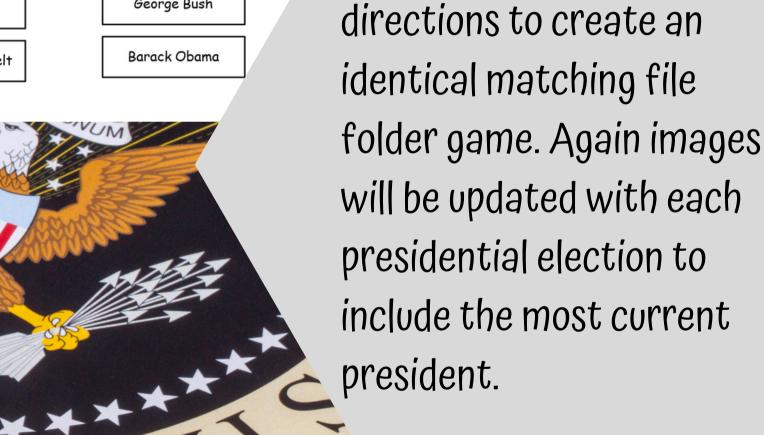












There are images and



#### If I Were President



If I were President, I would make sure everyone in the US had enough .

If I were President, I would make a new

If I were President, I would change

If I were President, I would give everyone more

I would be a

President.


Christa Joy, Special Needs for Special Kids The Picture Communication Symbols © 1981–2018 by Tobii Dynavox, Ali Rights Reserved Worldwide, Used with permission. Boardmaker® is a trademar



There is a writing prompt about what you would do if you were president. This is an errorless activity and allows every student to write their own story independently.



## Presidents' Day Sudoku Puzzle



## Presidents' Day Sudoku Puzzle

| Obama   | Lincoln |         |  |
|---------|---------|---------|--|
|         | Biden   | Lincoln |  |
| Lincoln | Obama   | Biden   |  |
|         |         |         |  |

Christa Joy, Special Needs for The Picture Communication Symbols @ 1981-2019 by Worldwide, Used with permission. Boardmaker®

Place the following images in the empty squares on the previous page, completing the sudoku puzzle.


















There are 2 sudoku

puzzles to review past

presidents. One is 6x6

and one is 4x4. Answer



#### George Washington

1. George Washington was born in

2. Even when he was little, he was very

3. George Washington went to fight in the

4. After the war, he was seen as a

5. George Washington became the president of the United States.











#### Abraham Lincoln

1. Abraham Lincoln was born in a

2. To make money, when he was younger, Lincoln was a

3. Lincoln was a commander in the

4. Lincoln wanted to see an end to

5. Sadly, Lincoln was when he was only 56 years old.







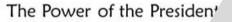






The Picture Communication Symbols @1981–2018 by Tobii Dyniavox. All Rights Reserved Worldwide. Used with permission. Soardmaker\* is a trademark of Tobii Dyniavox





1. The President enforces the

2. The President is in charge of the

3. The President has the ability to people or let them

4. The President meets with important leaders from other

5. Our current President is




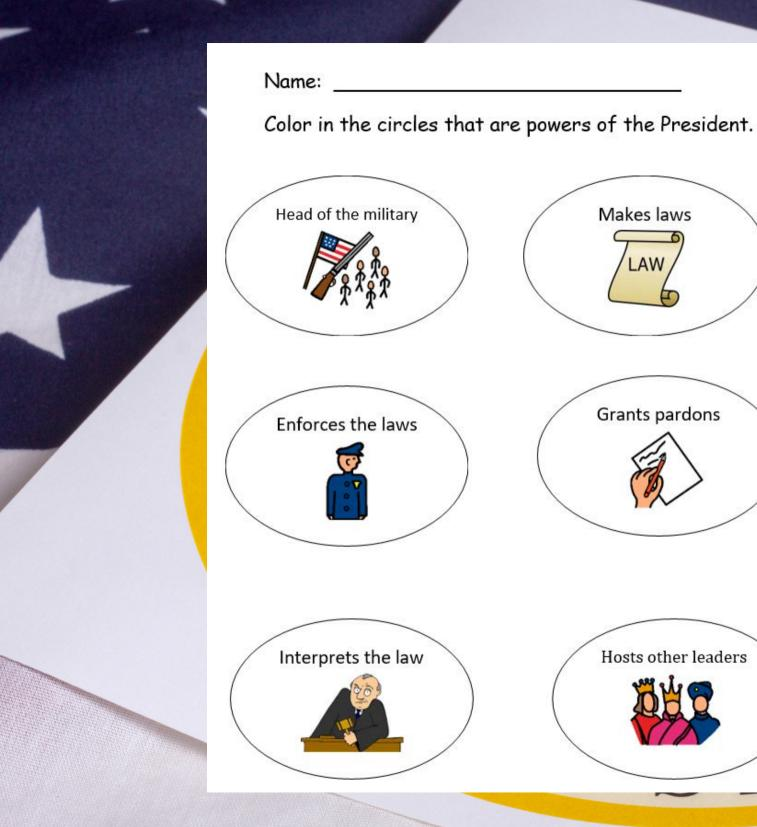


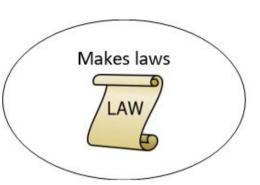




There are 3 fill in the blank worksheets that can serve as an informal assessment.











There is a short quiz on the powers of the president.





## Pretzel Log Cabins

- Materials
  - Small empty milk carton
  - Pretzel sticks
  - Chocolate frosting or peanut butter
  - 1 Rolo or other tubular shaped candy
  - 1 square cracker
  - Scissors
  - Hot glue or tape

Christa Joy, Special Needs for Special Kids



- 1. Cut the top flap of the milk carton off and tape or hot glue it closed to form the roof.
- Spread chocolate frosting or peanut butter on one side of milk carton then cover with pretzels. Repeat this step all over the milk carton until log cabin is complete. You may need to break the tips off of some of the pretzels to make then fit up the sides.
- 3. Break a square cracker in half, then break one of the halves in half. Spread some frosting or peanut butter on the back of the first half. "Glue" it to the front of the cabin as the door. Repeat this step with a smaller broken piece for the window.
- 4. Spread some frosting or peanut butter to the bottom of Rolo and stick to the roof.

Students will have a chance to make a log cabin out of pretzel sticks.



Christa Joy, Special Needs for Special Kids

He serves as the commander in chief of all the armed forces.



This unit also contains digital versions of printable activities.

There is a video of all books read aloud.


















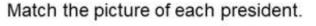




























There are digital versions of the activities included. Students click and drag the answers.

## TOENT Match the president with the fact. I was born on February 12, 1809. I grew up on a farm. There are 2 sets, one Lincoln I was a mailman and a lawyer as young man. that includes I was born in a log cabin. differentiation shown 6 I declared Thanksgiving a holiday. here. I led the Continental army and became a hero. I was known as an honest man.

# DENT

This resource comes in a zipped folder. You will need to unzip the folder to access all the contents which include:

- 11 days of lesson plans
- Presidents Day activities in color
- Presidents Day activities in black and white
- 5 books (PowerPoints) to use with activities
- Links and directions to digital activities