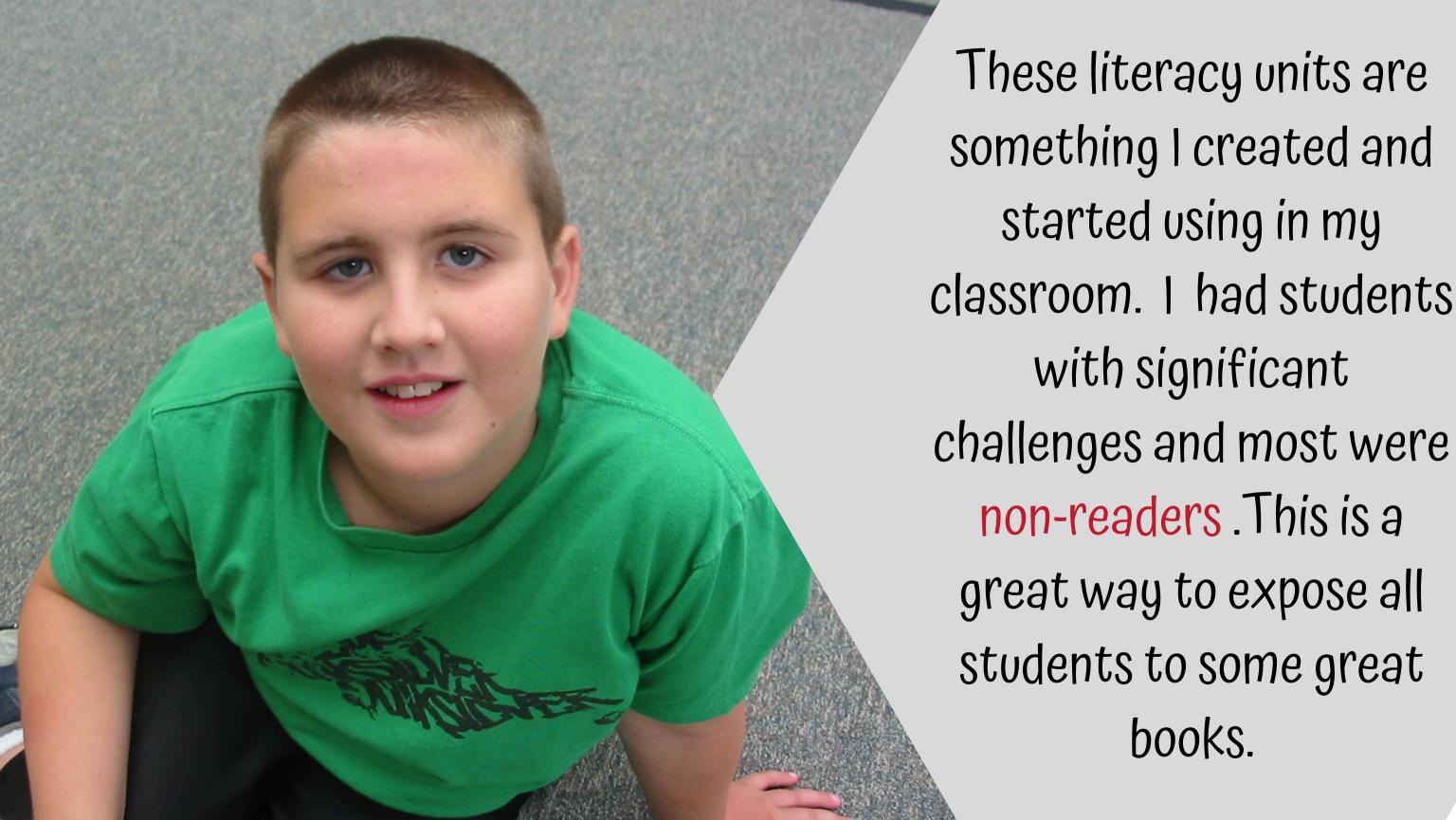


ALSO INCLUDES GOOGLE SLIDES



Color version

## Owl Moon Literacy Unit for Special Education

By
Christa Joy
Special Needs for Special Kids







Worksheet pages	Title
4-5	Story Board
6-9	Circle map: owls
10-12	Sorting places to be quiet or loud
13-16	Sorting birds that can and cannot fly
17-19	Matching: Sound to animal/object
20-22	Writing prompt: What I saw in the forest
23-24	Terms of Use

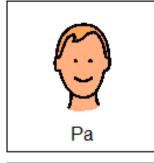
In a separate files you will find:


- · Activities in black and white
- Link and directions for digital activities (including the book read aloud)

This unit has 30+ pages plus 12 google slides. There are 5 activities to go with this book to last a full week of instruction.

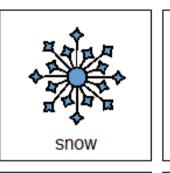
This unit comes in 2 separate files, one in color and one in black and white.

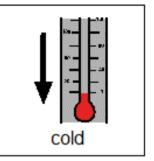
Christa Joy, Special Needs for Special Kids



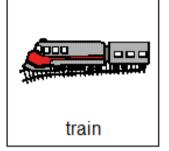









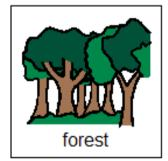


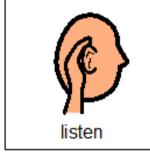








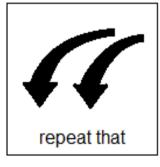























This unit comes with a storyboard.

Storyboards are great for ALL students to assist with participation and engagement in group discussions.

Tips on how to use in the unit!!

What are some things to remember when going owling?

errorless

Cut out pictures and glue in circle map on previous page showing things to remember when going owling.























Cut out pictures and glue in circle map on previous page O IF they are things to remember when going owling.





























There is a circle map of things to remember when you go owling. There is an option that only has correct answers and one that has wrong answers mixed in.



There are places that you should be quiet and places you can be loud.





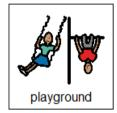


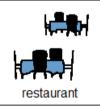































This is a sorting activity looking at places you need to be quiet and places it is okay to be loud. There are suggestions for differentiation.







All birds have feathers. But not all birds can fly. Sort the following birds into the correct column. Not sure? Put it on the middle line.















Students will sort birds that can and cannot fly.

There are real photos as well as picture symbols to choose from. Suggestions for differentiation are

included.

Read or listen to each sound below. What do you think could have made it?





Match animal or object to the sound on the previous page. Use color coding for differentiation as needed.

















Students will match the animal or object that makes a certain sound. Suggestions for differentiation are

included.

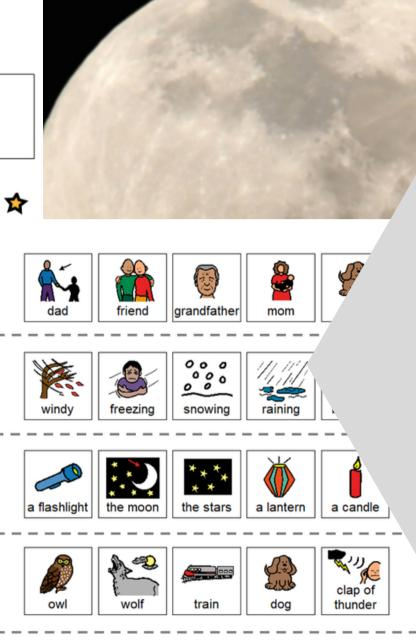


I went for a walk last night in the forest with my

We used to see the path.

Christa Joy, Special Needs for Special Kids The Picture Communication Symbols @1981–2019 by Tobii Dynavox. All Rights Reserved Worldwide. Used with permission. Boardmaker® is a trademark of Tobii

As we looked up, we saw a huge



Students will write a story about the day they lost a mitten. This is an errorless activity that allows students to write their own story independently.





go by.









Christa Joy, Special Needs for Special Kids The Picture Communication Symbols © 1981–2019 by Tobii Dynavox. All Rights Reserved Worldwide. Used with permission. Boardmaker® is a trademark of Tobii Dynavox

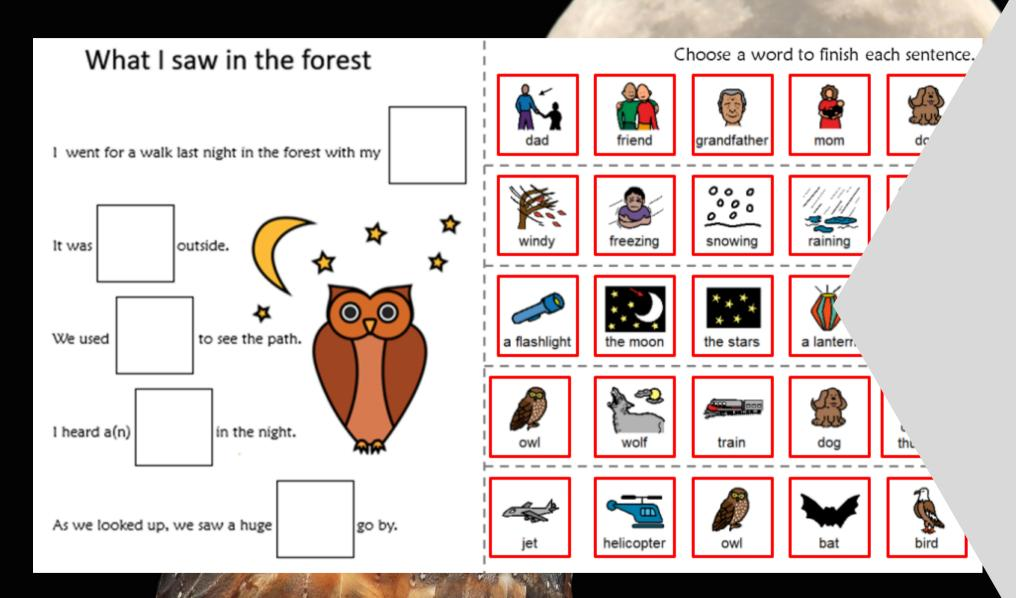


by Jane Yolen

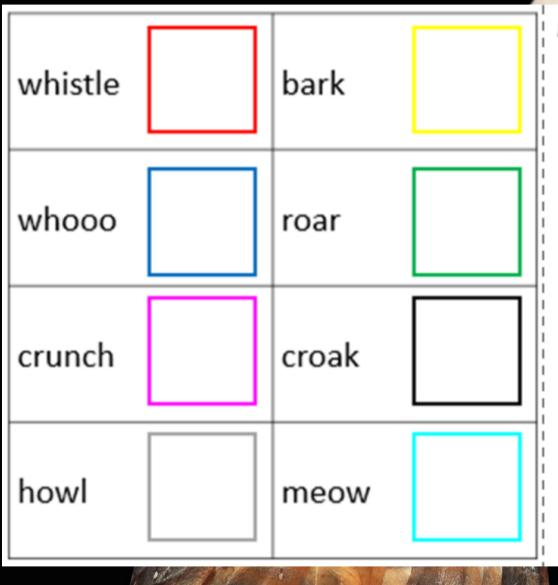
illustrated by John Schoenherr

There is a video of the book read aloud. This is a video from YouTube.





There are digital versions of the activities included. Students click and drag the answers.



Match the object or animal that made each sound















There are 2 sets, one that includes differentiation shown here.

Christa Joy, Special Needs for Special Kids

The Picture Communication Symbols © 1981–2019 by Tobii Dynavox. All Rights Reserved

Worldwide. Used with permission. Boardmaker® is a trademark of Tobii Dynavox

