

ALSO INCLUDES GOOGLE SLIDES

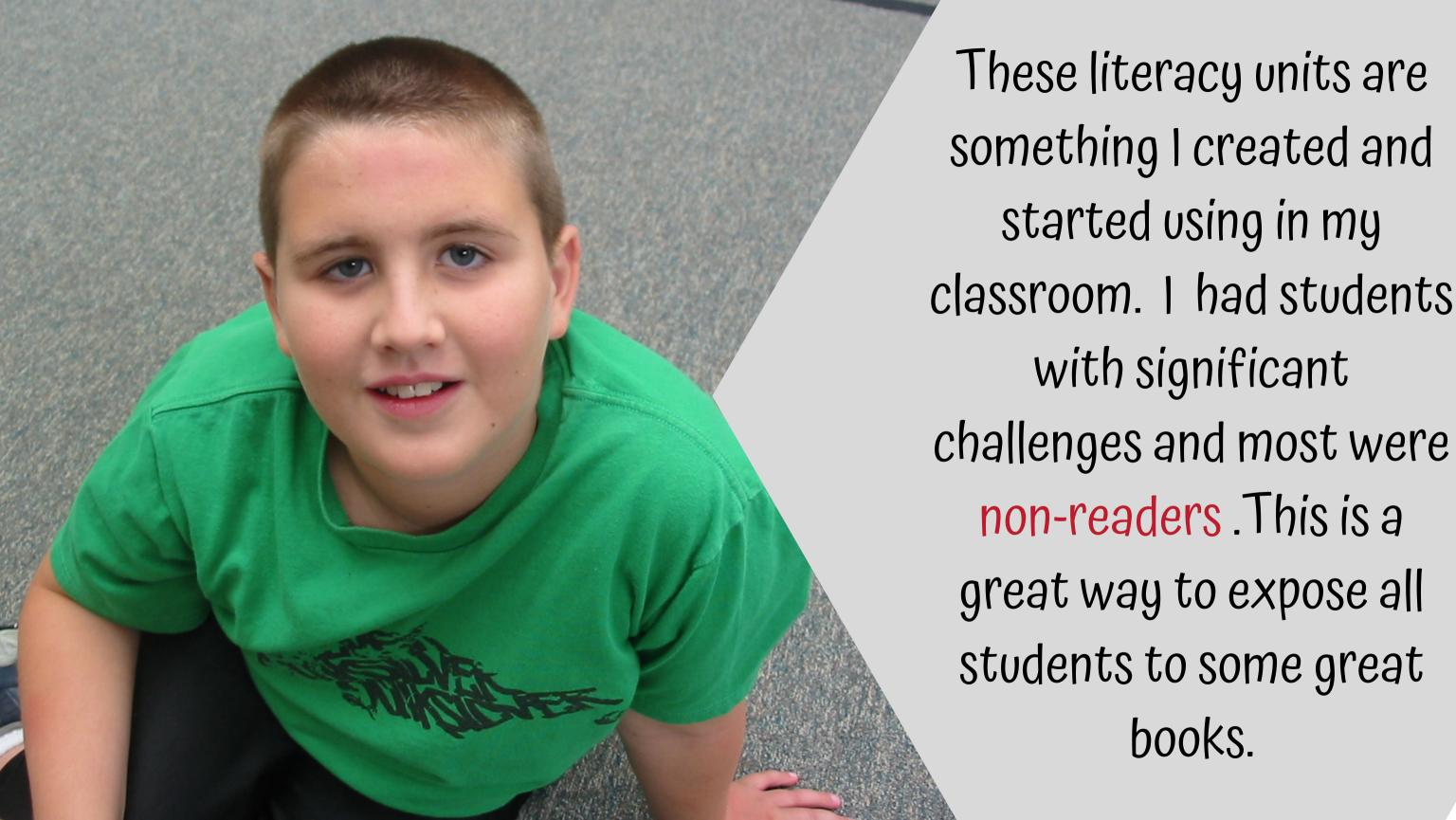
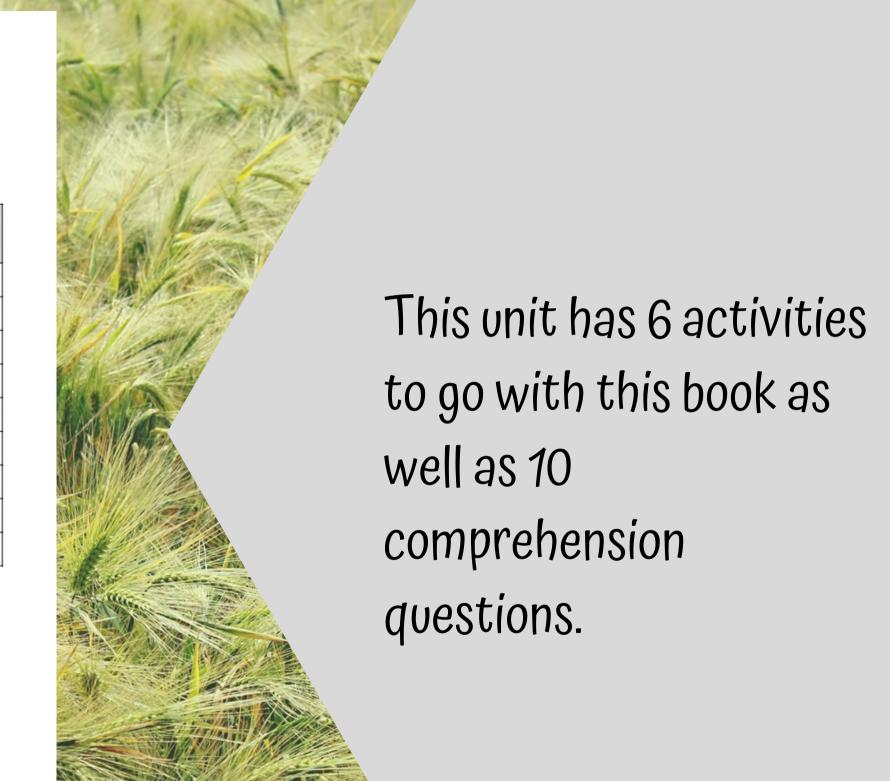


Table of Contents

Worksheet pages	Activity		
4-5	Storyboard		
6-9	Circle map: what does mean look like?		
10-12	Sorting: compliments vs insults		
13-15	Reasons people cry		
16-20	Things that make you embarrassed		
21	Finding Russia on a map		
22-25	STEM: make a clothespin doll		
26-29	Comprehension questions		
30-31	Terms of Use		

In a separate file:

- Directions and links to digital activities
- · Activities in black and white

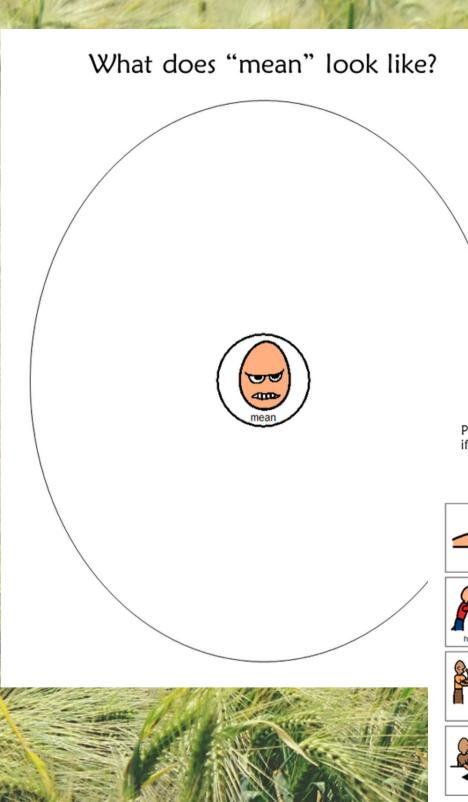


250÷5 Mrs. Stickley Elizabeth playground laughed at New York City Thanksgiving pilgrims clothespin Russia I like that I don't know repeat that I don't like that


This unit comes with a storyboard.

Storyboards are great for ALL students to assist with participation and engagement in group discussions.

Tips on how to use in the unit!!



Place the pictures in the circle map on previous page showing what being mean looks like.

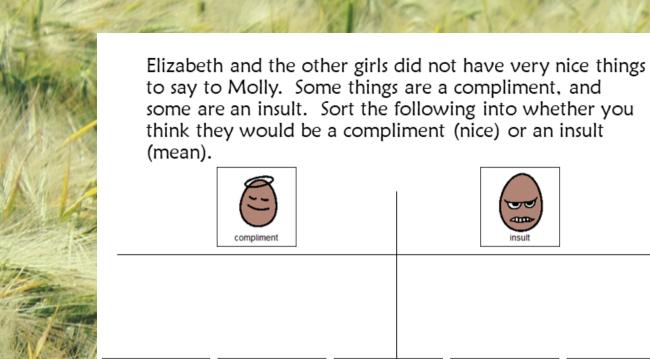




Place the pictures in the circle map on previous page of if you think it describes the word mean.



There is a circle map where students can choose from some options to show what being mean can look like.





































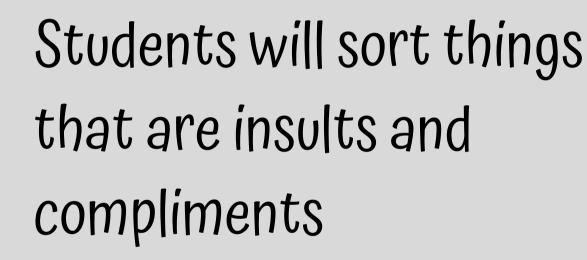


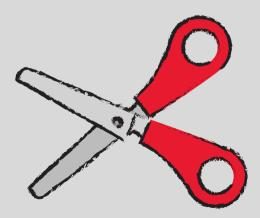













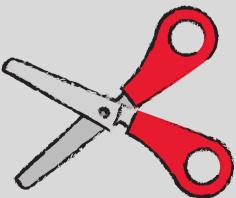
There are a lot of reasons people cry. Put some pictures in the box below to show some of these reasons.



Reasons people cry

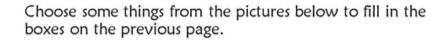


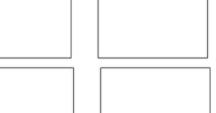
Students will identify some of the reasons people cry. This is an errorless activity.



Things that Make Me Embarrassed












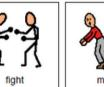










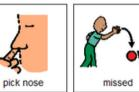












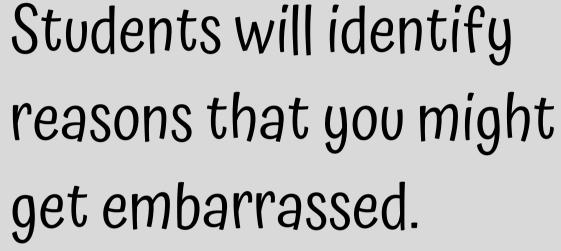














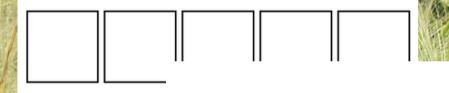
Christa Joy, Special Needs for Special Kids The Picture Communication Symbols @1981-2019 by Tobii Dynavox. All Rights Reserved Worldwide. Used with permission. Boardmaker® is a trademark

Student Recording Sheet

٠	Team	Members	
-	ream	MEHIDEIS	

1.				

- 2.
- 3. _____
- Materials chosen: (write in answers or use pictures)
 - 1. _____
 - 2. _____
 - 3. _____
 - 4. _____
 - 5.



Christa Joy, Special Needs for Dynavox. All Rights Reserve

Pictures of possible materials if needed.



Student Recording Sheet

• I will make a:



• It will be a:



 Draw finished doll: (take a picture for students not comfortable drawing)



were you happy with the result?

YES NO

pecial Needs for Special Kids The Picture Communication Symbols ©1981–2018 by To Rights Reserved Worldwide. Used with permission. Boardmaker® is a trademark of To There is a STEM activity where students will make their own doll from a clothespin.

1. Was Elizabeth nice to Molly?







2. What did Molly struggle with?







3. Who did Molly know she could cry in front of?







4. Were there any other Jewish students in Molly's class?







5. What happened to Molly's old house?









Christa Joy, Special Needs for Special Kids The Picture Communication Symbols @1981-2020 by Tobii Dynavox. All Rights Reserved





6. What country did Molly's family come from?









7. Did Molly know what Thanksgiving was?









8. Who made the clothespin doll for Molly?







9. How does Molly feel about the doll her mom made for her?







10. Where did the Pilgrims get their idea for a Thanksgiving









Worldwide, Used with permission, Boardmaker® is a trademark of Tobii Dynavov

There are 10 multiple choice questions from the book. An answer key is included.





Make great independent learning centers









2. What did Molly struggle with?







3. Who did Molly know she could cry in front of?







4. Were there any other Jewish students in Molly's class?







5. What happened to Molly's old house?







Circle the correct answer.







There are digital versions of the activities included. Students click and drag the answers.

