



SOCIAL STORY + ACTIVITIES





## Manners Social Stories & Activities

By Christa Joy Special Needs for Special Kids



Christa Joy, Special Needs for Special Ki

## Table of Contents

Activity	
Using my Manners booklet	7
Good/Bad Manners sorting activity	
How to act in public	
Saying thank you	
Manners bingo	
Terms of Use	
	Using my Manners booklet Good/Bad Manners sorting activity How to act in public Saying thank you Manners bingo

In a separate file you will find:

- PowerPoint version of social story (editable)
- ·Activities in black and white

You can also download this social story as a google slide presentation. You will be prompted to make a copy. This is editable in case you need to adjust to the needs of your students. CLICK HERE

This unit has a story and activities. The activities come in 2 separate files, one in color and one in black and white.

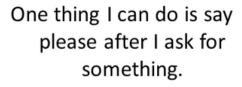


It is important for me to do my best to use my manners.



Page 1

@ChristaJoy, SNS





Can I have a cookie please?

Page 2

I also say "excuse me" if I bump into someone by accident.



Page 5

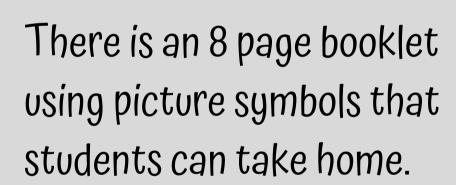
@Christa Joy, SNS

If I use my manners it will make my friends happy.



Page 6

@Christa Joy. SNS















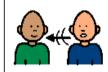


ensils

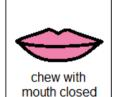








talk quietly










hold door open









Christa Joy, Special Needs for Special Kids
The Picture Communication Symbols © 1981–2021 by Tobii Dynavox. All Rights Reserved
Worldwide. Used with permission. Boardmaker® is a trademark of Tobii Dynavox



What are some things to remember when you are in a public place?

Errorless version

Cut apart the pictures below and place in the circle map on previous page showing how to act in public.



















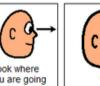
Christa Joy, Special N

The Picture Communication Symbols @1981 Worldwide. Used with permission. Boar Cut apart the pictures below and place in the circle map on previous page ONLY IF they are good ways to act in public.
































There is an activity where students decide what do to in various situations. It comes in 2 versions, with and without pictures.

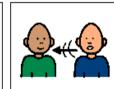
Put the pictures in the order showing how most people say thank you.



Cut apart and place in correct order above.







say "thank you"

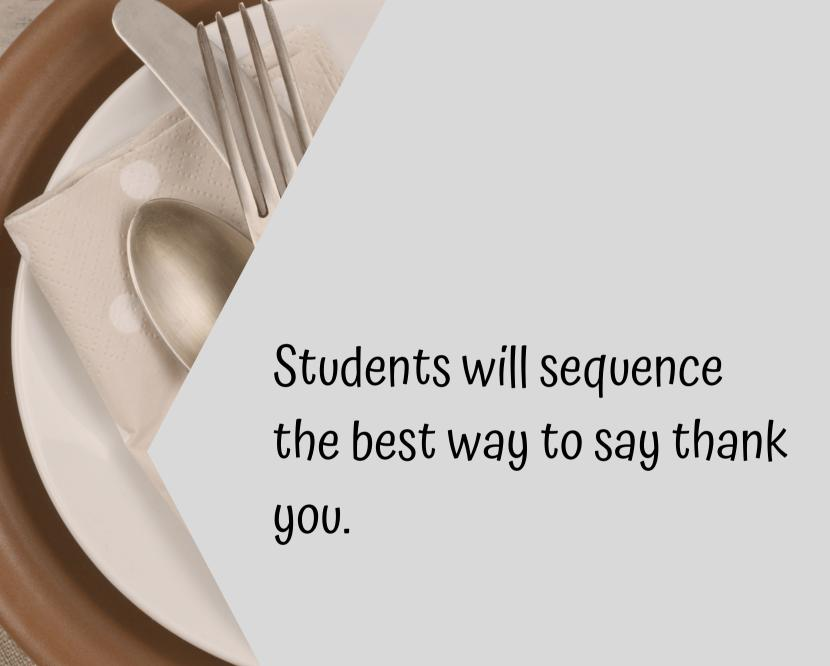


say how it made you feel



You may want to have your students role play this to determine what feels like the best sequence of events for them.

Christa Joy, Special Needs for Special Kids
The Picture Communication Symbols © 1981–2019 by Tobii Dynavox. All Rights Reserved
Worldwide. Used with permission. Boardmaker® is a trademark of Tobii Dynavox




## Bingo cards

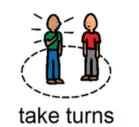


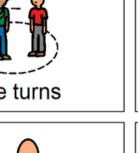
- . Included are 10 Bingo cards in color and 10 Bingo cards in BW.
- Place the cards in page protectors or laminate for long term use.
- Calling cards are included.
- . This is a great way to practice the new vocabulary included in this unit.
- . Cut apart a set of the vocabulary cards to use as the calling cards.
- - · Show students the picture for them to match
  - · Read the definition and see if students can find the matching
  - · Work as teams
  - · Vary the "winning" patterns.
    - · Cover all
    - Cover corners
    - Row across or down
    - · Cover the edges
  - · Vary the ways to mark the card
    - · Place in page protector or laminate and use dry erase markers
    - Stickers
    - · Post-it notes
    - Dot markers

## **Manners**

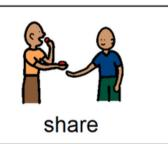


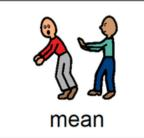




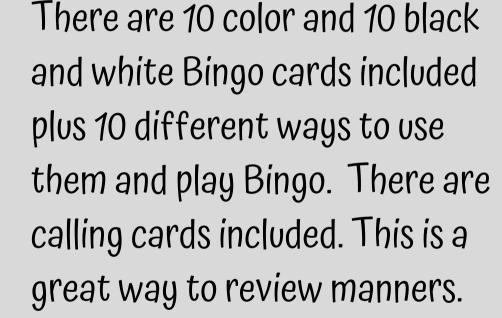








ynavox, All Rights Reserved emark of Tobii Dynavox







The activities that accompany this social story provide:

- 1. A structured way for you to review this skill.
- 2. A way to informally assess if students are comprehending the material.
- 3. Engages the student by providing different ways to review the same material.