



SOCIAL STORY + ACTIVITIES



This unit was created with this guy in mind. He has autism and an intellectual disability. He is a nonreader and struggles to sit still for long. With some support he is able to do this unit, and enjoys the challenge. He is my tester!! Color version

Time for Lunch

Social Stories & activities

By Christa Joy Special Needs for Special Kids



Christa Joy, Special Needs for Special Kids




Table of Contents

Worksheet pages	Title
4-9	Student booklet
10-13	Circle map
14-15	My perfect plate
16-18	Writing prompt
19-22	Power cards
23-24	Terms of Use

In a separate file you will find:

PowerPoint version of social story (editable)
 Activities in black and white

You can also download this social story as a google slide presentation. You will be prompted to make a copy. This is editable in case you need to adjust to the needs of your students.

CLICK HERE

Christa Joy, Special Needs for Special Kids

This unit has a story and activities. The activities come in 2 separate files, one in color and one in black and white.

Some days I may buy lunch from the cafeteria.



@Christa Inv SNSK

When I am done, I will pick up my trash and throw it away.



There is a 26 page social story that has simple text and photos. This story is in a PowerPoint and Google Slide format so you can edit the text if needed to fit your own situation.

On most days, I will eat lunch while at school.



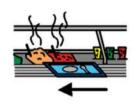
Page 1

@ChristaJoy, SNSK



Some days I bring my lunch from home and some days I will buy lunch from the cafeteria.





Page 2

It is okay to talk quietly with the other people at my table.



Page 7

@Christaloy, SNSK

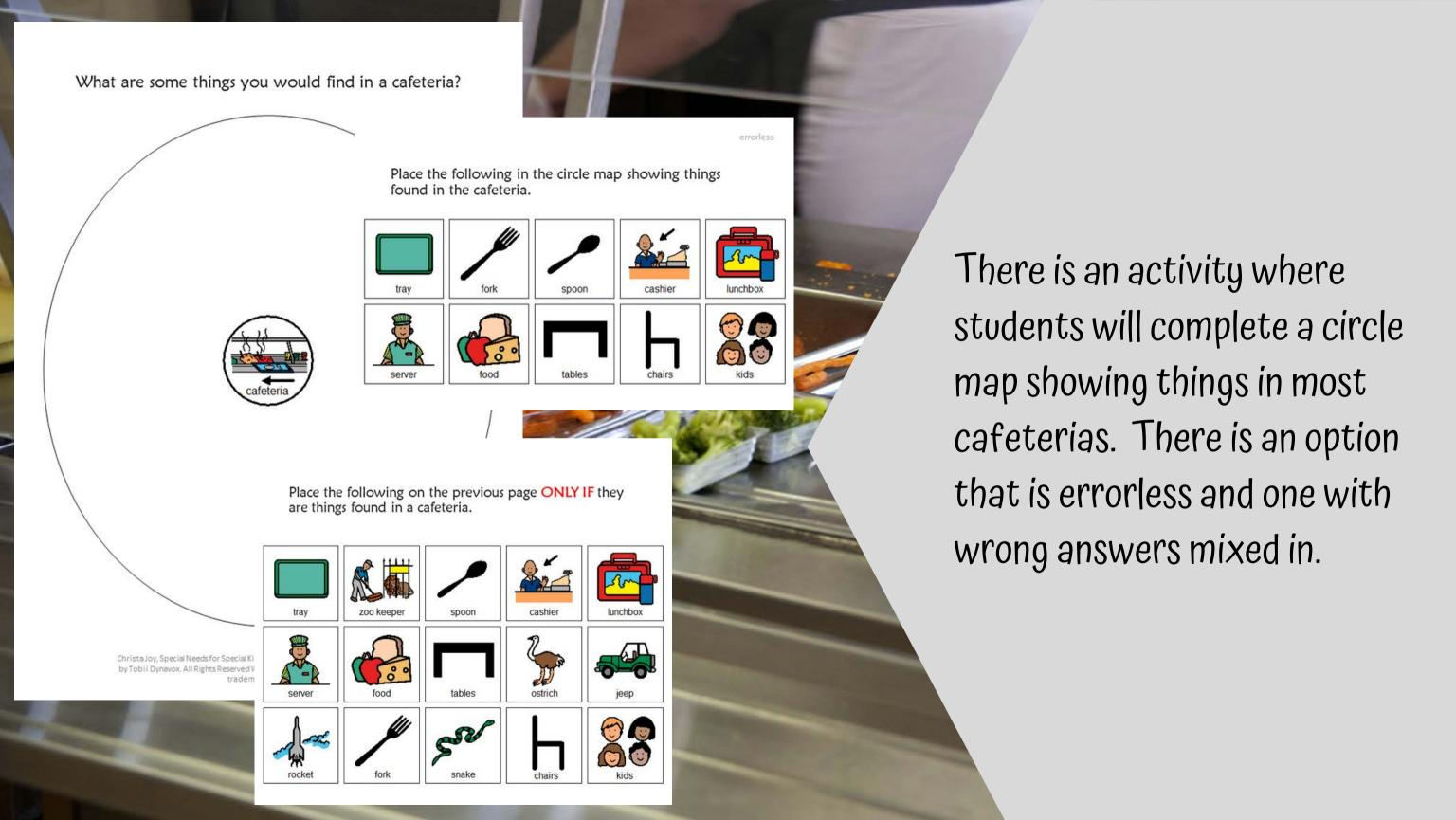
I will listen to the other adults in the cafeteria who may have important things to tell me.



Page 8


@Christaloy, SNSK

There is a 10 page booklet using picture symbols that students can take home. It is in color and black and white.











mustard


Christa Joy, Special Needs for Special Kids
The Picture Communication Symbols © 1981–2018 by Tobii Dynavox, All Rights Reserved Worldwide.

Students can write a fun story about what they like to eat.

They have the opportunity to pretend to be a dinosaur or something else. This is an errorless activity.

Front of card

Lunchtime



Back of card


Time for Lunch

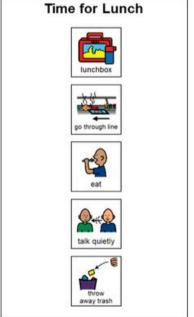
- 1. Get my lunchbox
- 2. Go through line
- 3. Eat
- 4. Talk quietly
- 5. Throw trash away

Back of card

Lunchtime

Front of card





Students can assemble and personalize a power card to keep with them as a reminder of things they should do during lunchtime.

It comes in 2 formats and 2 sizes.

The Picture Communication Symbols @1981-2019 by Tobii Dynavox. All Rights Reserved

The activities that accompany this social story provide:

- 1. A structured way for you to review this skill.
- 2. A way to informally assess if students are comprehending the material.
- 3. Engages the student by providing different ways to review the same material.