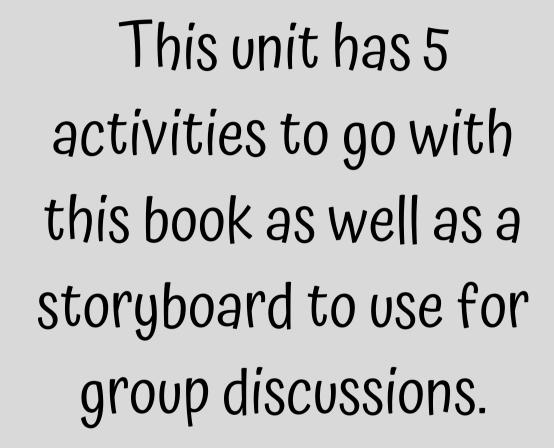


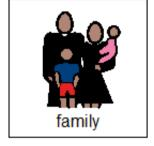
Table of Contents


Worksheet pages	Activity
4-5	Story Board
6-11	Sorting big and little
12-20	I am not too little booklet
21-24	Comprehension check
25-28	Circle map: What good friends do
29-30	Terms of Use


In a separate file:


- Social Story (PowerPoint)
- · Directions and links to digital activities
- · Activities in black and white





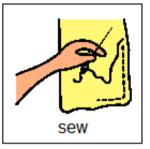




















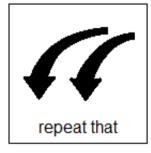























This unit comes with a storyboard.

Storyboards are great for ALL students to assist with participation and engagement in group discussions.

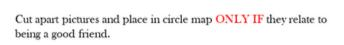
Tips on how to use in the unit!!



There is a circle map. It looks at what being a good friend looks like. It comes with 2 choices:

An errorless option with only correct answers

An option that has wrong answers mixed in students will need to set aside.































Cut out the turkeys and put them in the correct column.





The Picture Co Worldwide



There are 4 big/little sorting activities.




Just like Mini, I am not too little to...

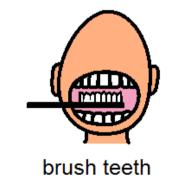
Just like Mini, I am not too little to...

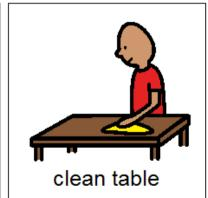




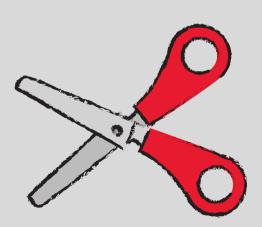


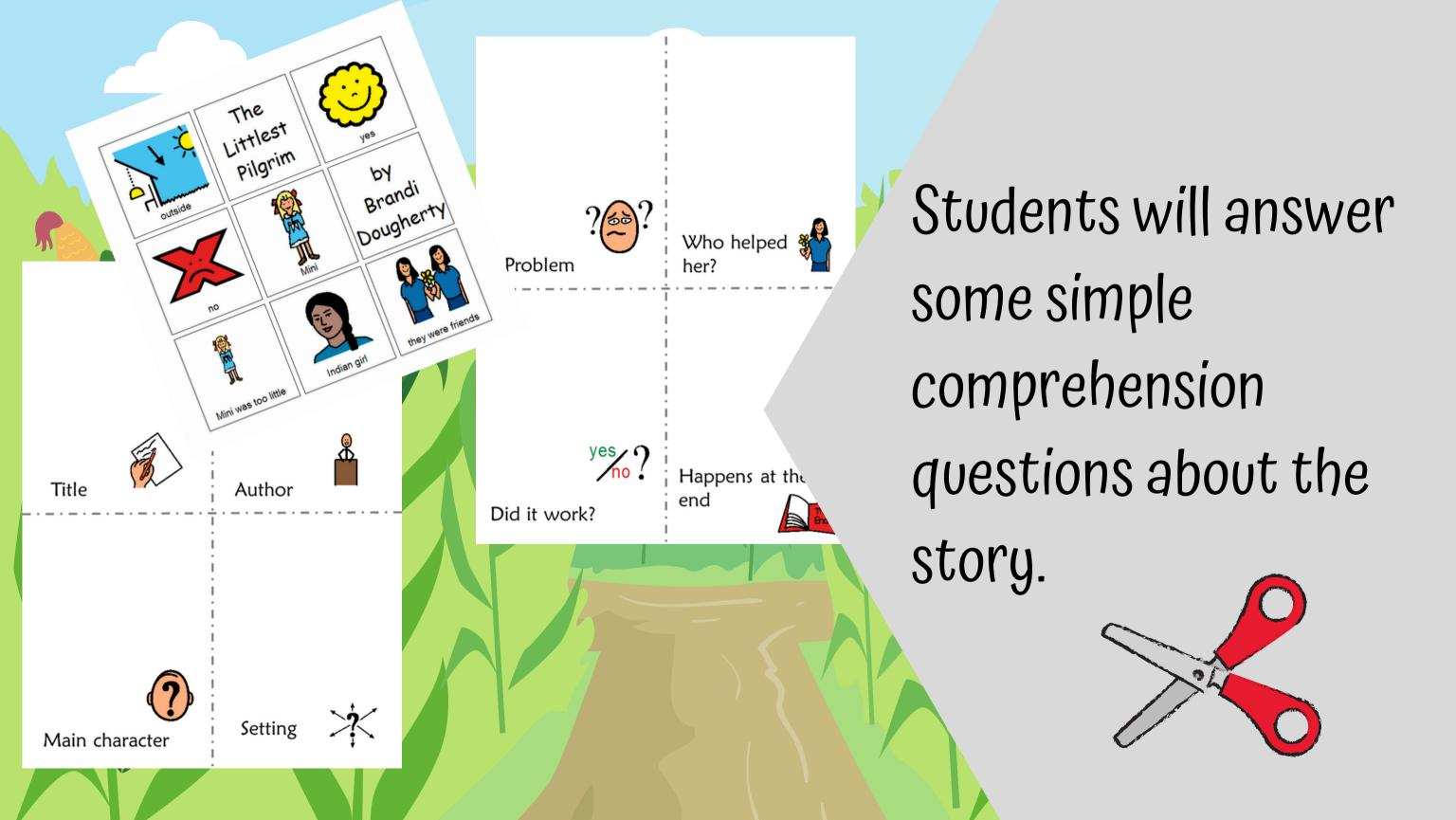






Students will make a booklet about what they are and are not too little to do.





GOOD FRIENDS ARE GREAT TO PLAY WITH.



There is a social story about what being a good friend means.

Christa Joy, Special Needs for Special Kids



Listen to The


read aloud

There is a video of the book read aloud. This is a video from YouTube.



Make great independent learning centers


Just like Mini, I am not too little to... Just like Mini, I am not too little to...

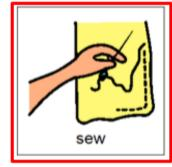


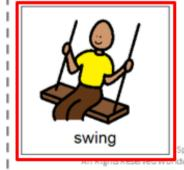
Choose a picture to finish each page.







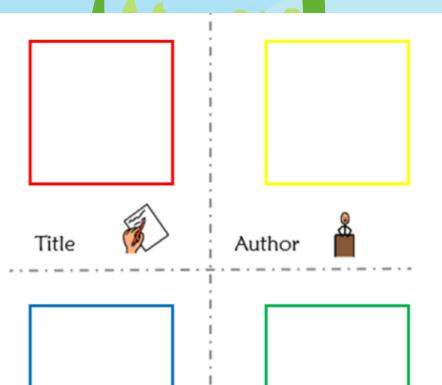






There are digital versions of the activities included. Students click and drag the answers.

Perfect for every learning level



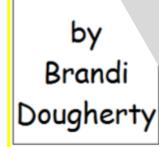
Main

character

Place the picture in the correct location to answer each question about the story.



The Littlest Pilgrim



There are 2 sets, one that includes differentiation shown here.



Christa Joy, Special Needs for Special Kids The Picture Communication Symbols © 1981–2018 by Tobii Dynavo All Rights Reserved Worldwide. Used with permission. Boardmaker® is a trademark of Tobii Dynavox