MONEY WORKSHEETS For Special Ed LRESERVE 2268494E Values • Do you have enough? Dollar Up Shopping

ALSO INCLUDES GOOGLE SLIDES

challenge. He is my tester!!

This unit was created with this guy in mind. He has autism and an intellectual disability. He is a nonreader, and loves the sound of piano keys. With some support he is able to do this unit, and enjoys the

Table of Contents

Worksheet pages	Activity
4-5	Vocabulary Board
6-9	Who am I c ards
10-24	Bingo cards
25-37	Money Circle Maps
38-44	Matching equal values
45-55	Estimated cost matching
56-60	Estimated cost (circle the correct answer)
61-64	Dollar Up
65-68	Do I have enough money?
69 -7 0	Terms of Use

In separate files, you will find:

- Lesson plan
- Voice recorded PowerPoints
- PowerPoints (these are the books in the lesson plan)
- Links and directions to digital versions of the activities
- Activities in black and white

Christa Joy, Special Needs for Special Kids



This unit contains 2 weeks of material in print and digital formats. I have included a detailed lesson plan to help you make the most of everything in this unit including how to add some group activities.

This unit comes in 2 separate files, one in color and one in black and white.

Introduction to Money Lesson Plan

Quick Look

Day

2

Preparation

P

- Print out a vocabulary board for each student to use throughout unit Laminate or place in page protector 0
- Books
 - o Print out, laminate, and bind
 - OR your students can listen to the pre-recorded version
- Who am I activity cards
 - Print out a set of cards onto cardstock and laminate
 - Make one set for each student and one for the teacher to use

Activity Read or listen to

Book 2: Let's Go

Shopping

Bingo (15

minutes)

(10 minutes)

- Bingo cards
 - This unit comes with a set of Bingo cards.
 - They are in color and BW
 - o Print on cardstork and laminate
 - Suggestions for t Dav 9

Preassessment (do day 1 befor

 Use the guiz as the pre-· I cannot emphasize end preassessment is so imp

Teaching Tips

- 1. Color Coding: this is a Outline or color in an picture symbols the san a. For more info, r
 - https://specialne
 - differentiation/
 - b. I also have a blo https://specialne
- easily-and-effect 2. Make you own copies
- For that reason:
- a. I often complete could use year a
- classroom/ Dollar up Review the worksheets completed yesterday Completed worksheet review worksheet (5 minutes) Do I have Worksheet Students will look at an item and the cost of enough? ٠ pencils that item as well as the amount of money they (15 minutes) currently have. Students will then circle yes, no, or I don't know in response to the question, Do you have enough? There are 3 worksheets included. Do 1-2 today and the rest tomorrow. Extension: Have students how much they more they would need to make the purchase. Make connections to actual items students may have purchased in the past. Sharing Each student shares their finished worksheet Completed (10 minutes) with the group using the communication worksheets method of their choice Communication devices

Notes

Read through the story, asking lots of questions

Continue to make connections between book

See separate pdf for Bingo cards and directions

https://specialneedsforspecialkids.org/2022/01/31/10-

For different ways to play Bingo and use the

ways-to-play-bingo-in-your-special-education-

and vocabulary board

cards go here:

Activity Day Activity Book 1 Book 2 • Vocabulary board: I Spy Who am I 6 Circle maps Estimating ٠ Book 2 Book 1 Vocabulary board: I Spy Bing Circle maps 7 • Est' Materials Book 8 Vocabulary board Bingo boards • markers 10

10 days

- The lesson plans contain:
 - Overall tips for teaching students with significant needs • A quick look at what you will do
 - each day
 - Detailed instructions on how • that day's lesson should run



This unit comes with a vocabulary board.

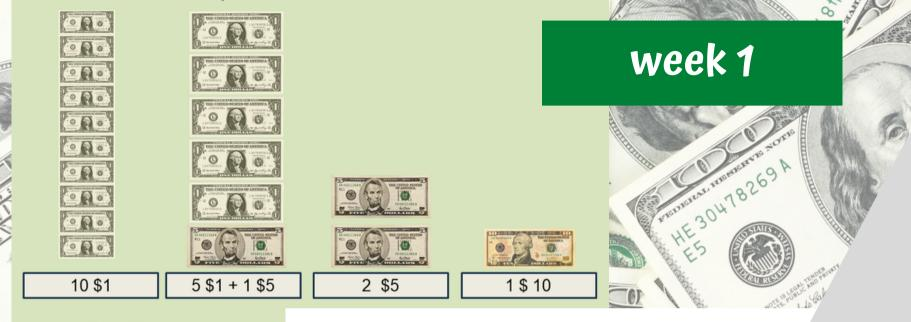
- Vocabulary boards are great for ALL students to assist with
- participation and engagement
 - in group discussions.
- Tips on how to use in the unit!!

Once you know the value of certain bills, you can combine them in different ways to get the same amount. For example, to make \$10:

week 2

H A HANNER

Christa Joy, Special Needs for Special Kd



Should I give the cashier a quarter o dollar?

week)

- Money and Value

It comes in a PowerPoint version as well as an mp4 (movie) version.

There are two books (one for each

• I Want To Go Shopping Both use photos and simple text.

Who am I cards

- Give each student a set of Who am I cards
- Various options/ways to play, but the goal is to have students hold up the card you are talking about. Sometimes there can be more than one correct answer

dollar bill

10 dollar bill

- Things you can do:
 - · Hold up a who am I card
 - How much is it worth?
 - · What combination would equal that value?
 - Point to a symbol on the vocabulary board
 - · Verbally describe something about that coin or bill.
- Tell a story as though you were shopping.
 - What store are you in?
 - · What do you plan to buy?
 - How much is the price?
 - · How much do you need?
 - What would



5 dollar bill



20 dollar bill

Christa Joy, Special Needs for Special Kids The Picture Communication Symbols © 1981–2019 by Tobii Dynavox, All Rights Reserved and directions for group activity.

There are large cards playing a "Who am I?"



- · Included are 10 Bingo cards in color and 10 Bingo cards in BW.
- · Place the cards in page protectors or laminate for long term use.


Calling cards are included.

Bingo cards

- · This is a great way to practice the new vocabulary included in this unit.
- · Cut apart a set of the vocabulary cards to use as the calling cards.
- Options:
 - · Show students the picture for them to match
 - · Read the definition and see if students can find the matching picture
 - Work as teams
 - Vary the "winning" patterns.
 - Cover all
 - Cover corners
 - Row across or down
 - Cover the edges
 - Vary t
 - P
 - St
 - P
 - D



penny





penny

dime

\$1

511



penny

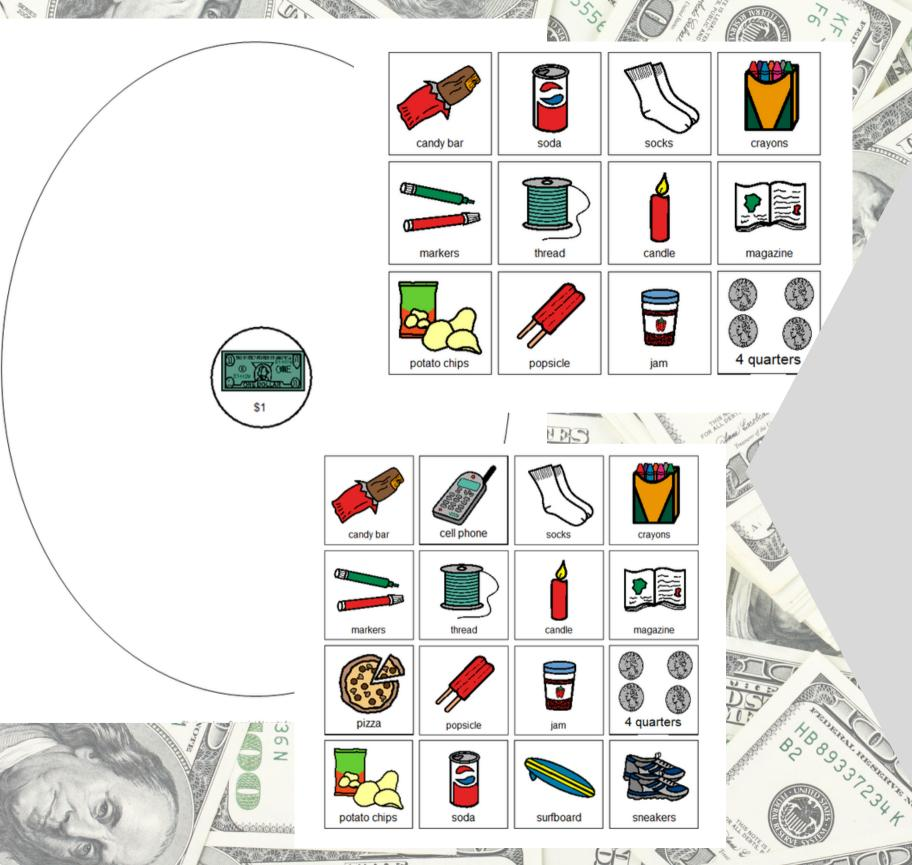
Money



Calling cards included

great way to review vocabulary.

There are 10 color and 10 black and white Bingo cards included plus 10 different ways to use them and play Bingo. There are calling cards included. This is a



glance. There are 2 versions:

- One is errorless
- One has wrong answers mixed in students will have to set aside

There are 4 circle maps for different values.

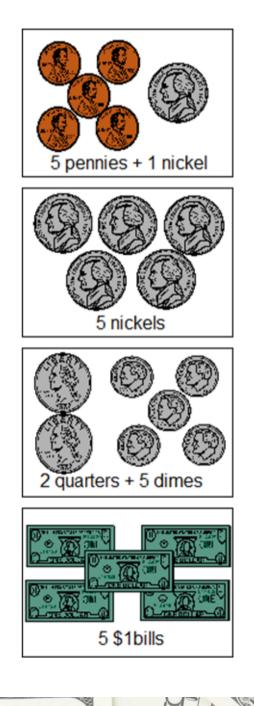
- Circle maps are a great way for
- students to see the concept at a



Name:

Draw a line between the 2 equal amounts.





N 8 8 9

Differentiated versions are included.

There are 3 worksheets where students find matching values.



approximate cost of the item.

movie ticket

computer

Name:



piece of candy







students match the approximate cost of an object. Differentiated versions are included.

Christa Joy, Special Needs for Special Kids The Picture Communication Symbols ©1981-2019 by Tobii Dynavox, All Rights Reserved Worldwide, Used with permission. Boardmaker® is a trademark of Tobii Dynavox

Draw a line from the item you want to buy to the

There are 5 worksheets where

Christa Joy, Special Needs for Special Kids The Picture Communication Symbols © 1981–2019 by Tobii Dynavox. All Rights Reserved Worldwide. Used with permission. Boardmaker® is a trademark of Tobii Dynavox

There are 5 worksheets where students circle the approximate cost of an object.

20 20 20 <u>___</u> <u>م</u> े ज \$20 \$20 \$1 **\$**5 \$1 \$5 \$1 **\$**5 \$20 20 20 20 5 - T 2 \$20 \$20 \$1 **\$**5 \$20 \$1 **\$**5 \$1 **\$**5 20 20 20 2 **3**1 \$20 \$5 \$20 \$5 \$1 \$5 \$1 \$20

Circle the best estimated cost of the following objects.

SS. Y ANA

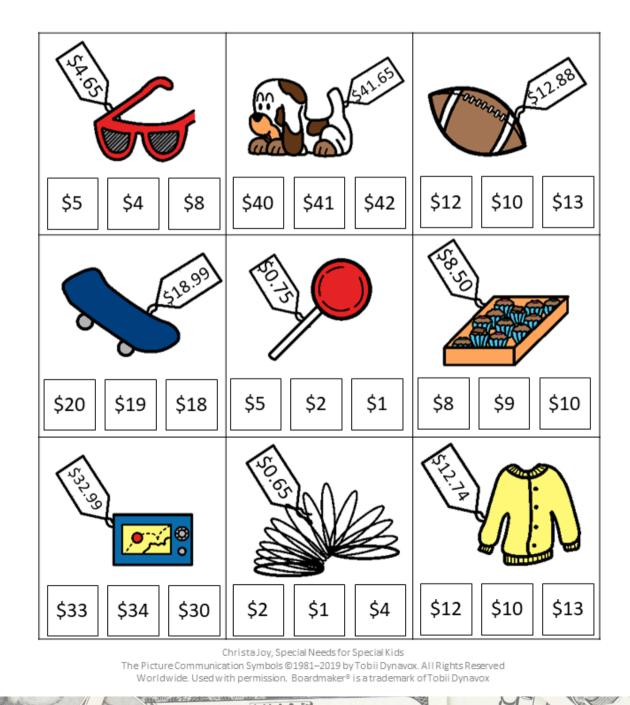
and all and the second

Name:





After looking at the price tag, circle the next dollar up.

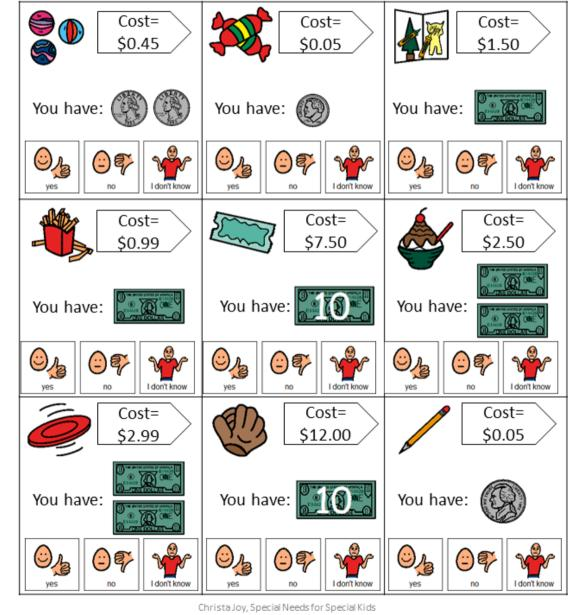


There are 3 worksheets where circle the price that is the next dollar up.

students look at the price and then

Name:

Look at each item and the price. Then look at how much money you have. Circle yes or no depending on if you have enough money. If you are not sure, circle I don't know.



The Picture Communication Symbols ©1981–2019 by Tobii Dynavox. All Rights Reserved ission. Boardmaker® is a trademark of Tobii Dvnavo

There are 3 worksheets where students look at the price of an item and how much money you have. Students then circle enough to buy it.

yes/no/I don't know if they have



Watch the movie on the Value of Money

Money and Value



versions of the activities.

printing it out.

Christa Jo


This unit also includes digital

Students can watch a movie book version of the book rather than





Circle the price that is the next dollar up.



required.

Christa Joy, Special Needs for Special Kids The Picture Communication Symbols @1981–2019 by Tobii Dynavox. All Rights Reserve Worldwide, Used with permission, Boardmaker® is a trademark of Tobii Dynay

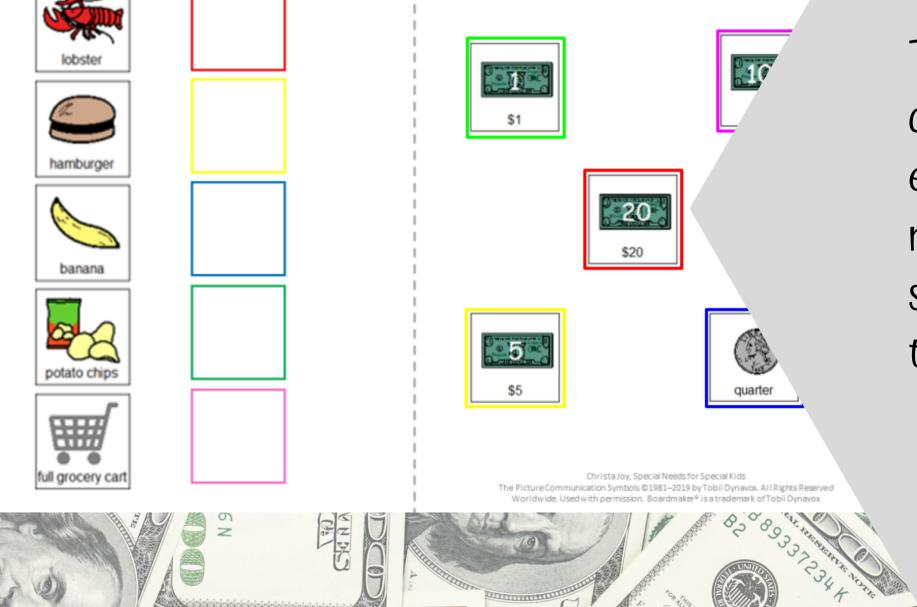


Each activity is set up so students can click and drag answers. No typing is



Perfect for every learning level

Match the approximate cost with each item.



The second set of slides uses color for differentiation and extra support for students who may need it. Mix and match slides from both sets to make the perfect set for each student.

This resource comes in a zipped folder. You will need to unzip the folder to access all the contents which include:

- 10 days of lesson plans
- Money activities in color
- Money activities in black and white
- Voice-recorded PowerPoint show
- 2 books (PowerPoints) to use with activities
- Links and directions to digital activities

