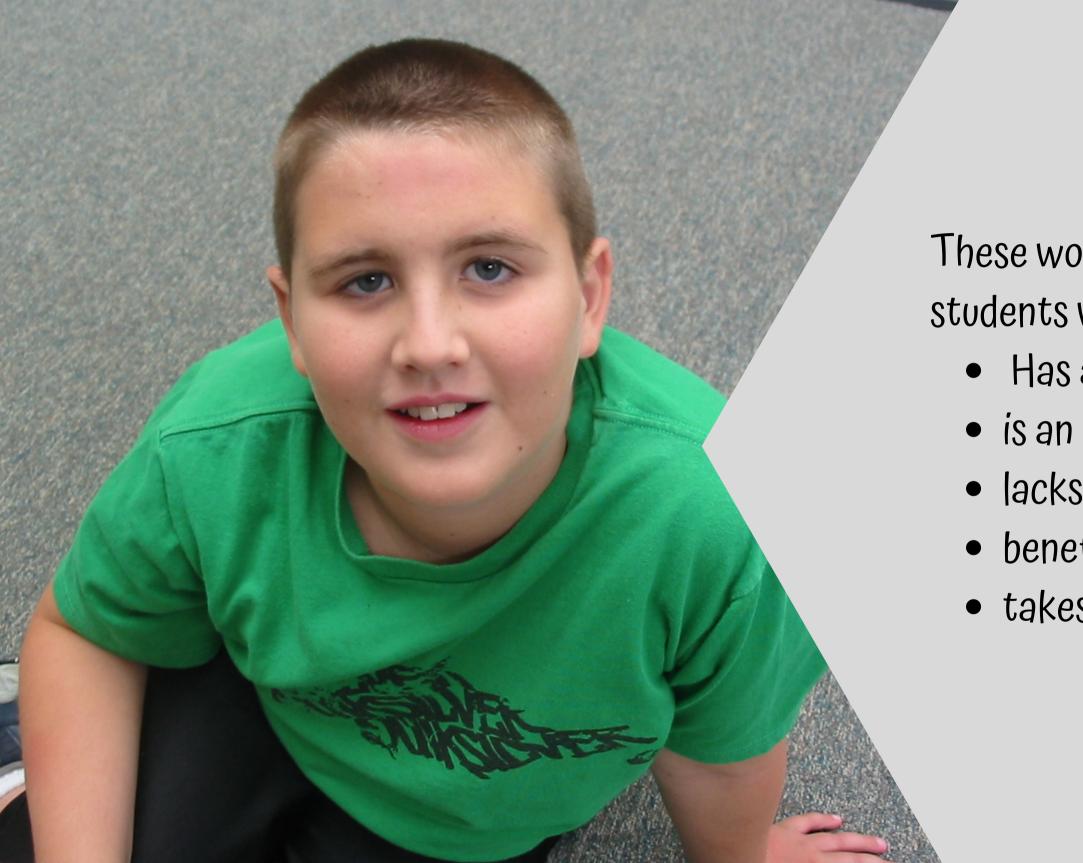
EARLY SUBTRACTION



INCLUDES GOOGLE SLIDES



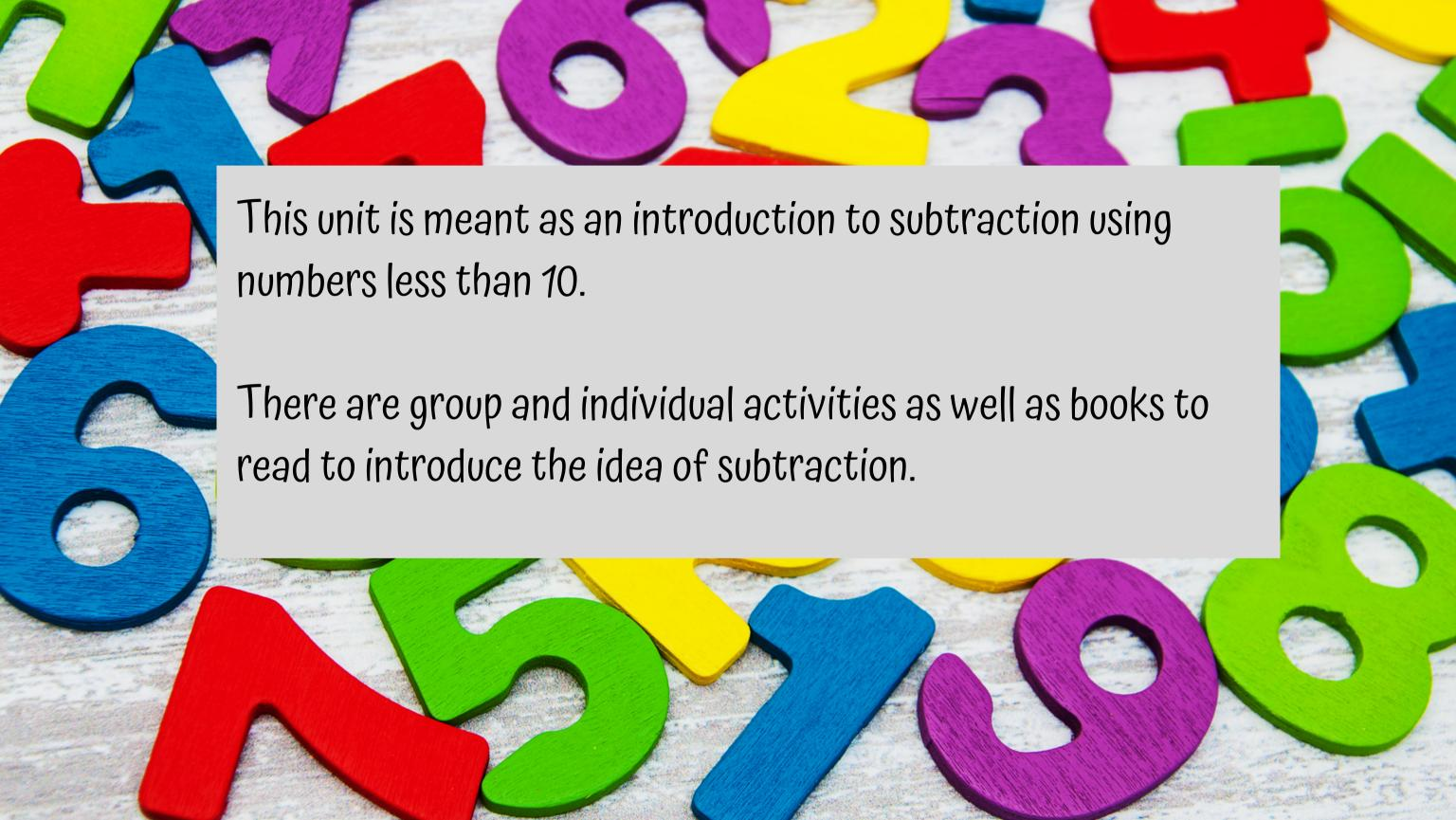
These worksheets are perfect for students who:

- Has an intellectual disability
- is an early or non-reader
- lacks prerequisite skills
- benefits from picture support
- takes alternative assessments

Table of Contents

Worksheet pages	Title
4-22	Let's Subtract book
23-28	Worksheet set 1
29-47	Subtract Some More book
48-53	Worksheet set 2
54-82	Extra Practice
83-84	Terms of Use

This unit contains over 80 pages of material. There is a lot of repetition and opportunities for students to practice. The problems are also spaced out to decrease distractions.



Day 2

Activity	Notes	Materials
Read the book: Let's Subtract (book 1) (10 minutes)	 Read through the book once first without objects Make connections between book and counting objects Give students counters to count out in front of them as you read. Use different counters each day 	BookCounters
Group activity (10 minutes)	 See activity for how to do this activity Students take turns removing pieces of cheese and writing new subtraction sentences 	 Counting m Pieces of c' Mouse c
Subtract one worksheet review (5 minutes)	Review the worksheet completed yesterday	Complet activity from yesterday
Worksheet set 2 (10 minutes)	 Subtract using pictures. There are 4 worksheets included. Do as many as appropriate for your students. Write in problem and answer OR use numbers provided and cut and paste. 	WorksheetpencilsScissorsGlue
Sharing (10 minutes)	Each student shares their worksheet with the group using the communication method of their choice	Completed worksheetsCommunication devices

5 days


The lesson plans contain:

- Overall tips for teaching students with significant needs
- A quick look at what you will do each day
- Detailed instructions on how that day's lesson should run




There are 2 puppies.

hrista Joy. Special Needs for Special Kids



1 puppy is left.

Christa Joy, Special Needs for Special Kid



1 puppy goes to play.

Christa Joy, Special Needs for Special Kid



There are 2 books in this unit. Each one has simple text and photos. They reinforce the concept of plus one.

Each book also comes in a:


- PowerPoint
- movie version that you can play in a google slide


Minus Mouse Class Game

- This is a great way to generalize and reinforce the concept of subtracting one and practicing subtracting quantities less than 10.
- Prep:
 - Trace 10 pieces of cheese on a long piece of poster board.
 - I liked using a template so students can see where the missing pieces of cheese used to be.
 - · Cut out 10 pieces of cheese on thick paper.
 - · If using black and white pieces of cheese, print onto yellow paper.
- Directions:
 - Place a number of pieces of cheese on the template.
 - · Hold up the minus mouse card.
 - -1 card
 - Card with blank box where you can write in any number you want.
 - Students remove the indicated number of pieces of cheese.
 - · Write subtraction sentence.
 - · Continue until all pieces of cheese are gone.

Christa Joy, Special Needs for Special Kids
The Picture Communication Symbols @1981–2021 by Tobii Dynavox.
Worldwide. Used with permission. Boardmaker® is a trademark (







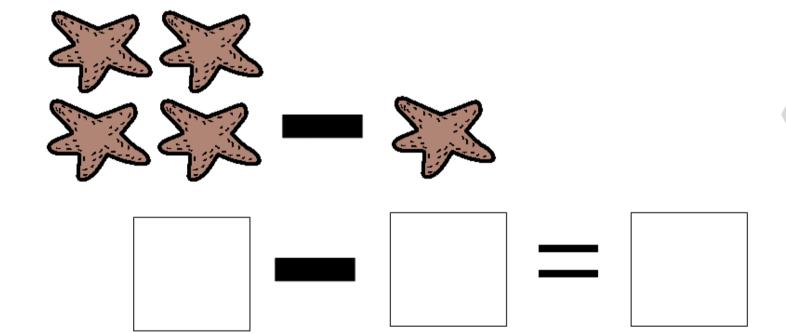
Group activity

Students will practice subtraction using manipulatives.





Name:

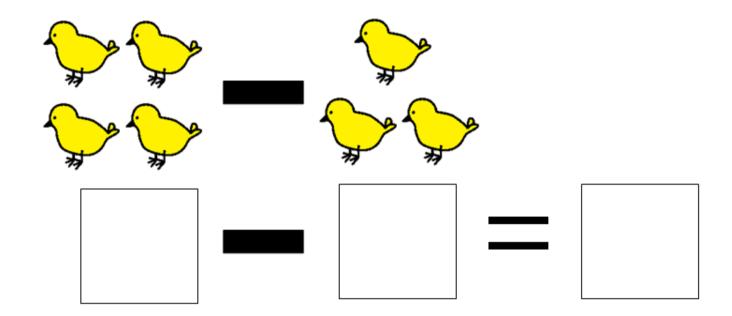


Each book comes with a set of practice sheets.
Students will add one to sets of objects up to 5.

Christa Joy, Special Needs for Special Kids
The Picture Communication Symbols © 1981–2021 by Tobii Dynavox. All Rights Reserved
Worldwide. Used with permission. Boardmaker® is a trademark of Tobii Dynavox

Subtracting 1-5

Name: _____



Each book comes with a set of practice sheets.
Students will add one to sets of objects up to 5.

Christa Joy, Special Needs for Special Kids
The Picture Communication Symbols @1981–2021 by Tobii Dynavox. All Rights Reserved
Worldwide. Used with permission. Boardmaker® is a trademark of Tobii Dynavox





©Christa Joy, SNSK

Get 5 counters. Take away 3.

Get 10 counters. Take away 2.

10 - 2 =

Get 7 counters. Take away 1.

Get 3 counters. Take away 3.

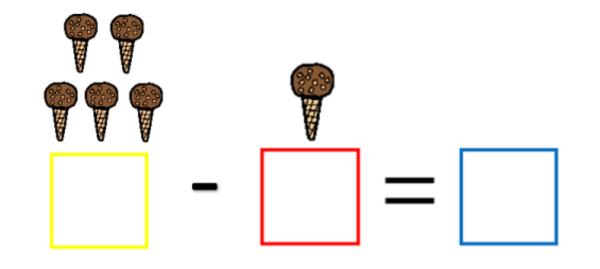
Christa Joy, Special Needs for Special Kids

Place the numbers in the boxes.

Great for review

There are also digital versions of the printable activities included in this unit. There are a total of 40 google slides. This includes a differentiated set.





Place the numbers in the boxes.

1

4

5

There are also digital versions of the printable activities included in this unit. There are a total of 48 google slides. This includes a differentiated set.

Christa Joy, Special Needs for Special Kids

The Picture Communication Symbols @1981–2020 by Tobii Dynavax. All Rights Reserve:

Worldwide. Used with permission. Boardmaker® is a trademark of Tobii Dynavax.

